## **Chapter : 1603 Investment Commission**

- Creation: The Investment Commisson was established as per investment law No. (30) of 2014 due to the cancellation of Jordan Investment Board, changing the name of the Development Zones and Free Zones Commission and transferring the marketing and promotion program in the Jordan Enterprise Development Corporation to it under the Restructuring of Institutions and Government Departments Law, No. (17) for the year 2014.
- Vision : Excellence in stimulating investments and contributing to economic growth through the value of investments which is calculated in economic growth rate and dublicating the value of investment by measuring the change rate in investment volume.
- Mission: A government commission which stimulates and encourages investments in the Kingdom through keeping up with and developing the infrastructure and promoting investment opportunities and exports to increase the effectiveness of local and foreign investments and ensure the financial sustainability.
- Legal Framework : Investment Law no.(30) for the year 2014 and Law No. (17) for 2014 Government Departments and Institutions Restructure Law.

## Tasks of the Ministry / Department:

- Regulate and develop the provisions of developmental areas and free zones in the kingdom to serve the national economy and monitor their application.
- \_ Set, implement and promote plans and programs to stimulate local and foreign investments
- Introduce the investment opportunities in the kingdom, provide data and information for investors, issue manuals and prepare related studies
- Establish commercial centers and representation offices, holding exhibitions, opening markets, organizing commercial delegations to promote and market the national products and develop the national exports and encourage investment
- Take the appropriate decisions on the local and foreign private and public institutions requests to establish commercial and industrial exhibitions in the Kingdom and control them, provided that the president of the Commission shall identify the terms, conditions and provisions as per instructions issued for this end

## Ministry/Department Contribution to the Achievement of the National Objectives:

- \_ Create attractive investment environment capable to attract foreign capitals and encourge local investments.
- \_ Preserve financial and cash stability, control budget deficit and build efficient and low-risk financial system
- \_ Improve the level of services provided for citizens and fairness in distribution

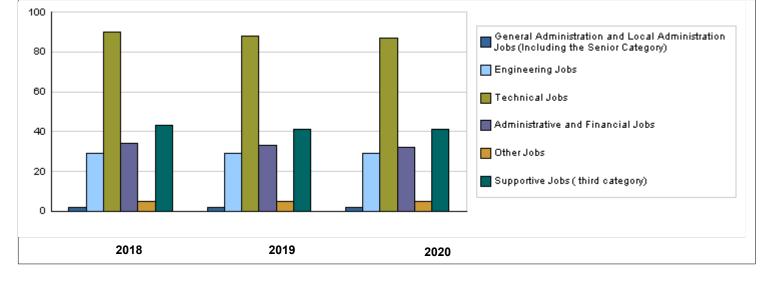
## Major Issues and Challenges which face the Ministry / Department:

- Difference in the nature of institutions which have been merged to form the commission and they are subject to different regulatory frameworks and incapable of investing inherited efforts
- Weak sustainability of domestic work approach due to continuous and rapid change relatively in the Commission's higher mangement
- The Commission is subject to government regulations and is not entirely independent which make it weak in its rapid response to work requirements.
- Limited financial resources which affect the potential for achieving the required level for attracting, encouraging and sustaining investments
- Unify the definitions of investment indicators and rates of their measurement, the need for large effort to provide investmetn-related data reaching the level of decision management
- \_ Interference of procedures and correlation of investor services with a big number of partners
- \_ The overlapping of the Commission tasks related to exports promotion with number of other institutions

## CHAPTER : 1603 Investment Commission

Strate	gic	Objectives and Performa	nce Ir	ndicato	rs of th	e Minis	stry / De	partmer	nt	
Stratagia Objective		<b>D</b>	Base	Value	Actual Value	Target Value	Preliminary Self Evaluation	Та	rget Valu	e
Strategic Objective		Performance Indicator	year		2018	2019	2019	2020	2021	2022
1 - To enhance the institutional capacity towards excellence		Percentage of Commission's services automation project achivement	2016	%60	%60	%90	%90	%100	-	-
	2	Percentage of achievement in electronic transformation projects	2016	%35	%40	%70	%50	%70	%90	%100
2 - To increase the effectiveness of	1	Jordan's rank in business practice easiness report	2016	189/110	189/103	189/97	189/102	189/100	189/97	189/93
investment environment	2	Jordan's rank in the global competitiveness report	2016	140/64	140/73	140/64	140/71	140/69	140/68	140/65
	3	Volume of investments benefiting from investment law (billion JDs)	2016	1.5	0.8	2.2	1.0	1.8	2.0	2.2
	4	Required time for investor in the window to end registration and licensing process ( working days)	2016	5	5	5	5	4	3	3
3 - To promote and	1	Number of targeted markets	2016	5	5	15	11	15	17	20
develop the national exports	2	Percentage of increase in customer satisfaction	2016	%10	%10	%15	%10	%5	%5	%5

	Number of Staff	of the	Ministr	y / Dep	oartme	nt				
Group	Job		2018			2019		Pr	elimina 2020	iry
-		Male	Female	Total	Male	Female	Total	Male	Female	Total
General Administration and Local Administration Jobs (Including the Senior Category)	Supervisory and Leadership Jobs	2	0	2	2	0	2	2	0	2
Engineering Jobs	Engineer	13	16	29	13	16	29	13	16	29
Technical Jobs	Technical Jobs	65	25	90	63	25	88	62	25	87
Administrative and Financial Jobs	Administrative and Financial Jobs	18	16	34	17	16	33	16	16	32
Other Jobs	Other Jobs	1	4	5	1	4	5	1	4	5
Supportive Jobs ( third category)	Support Employee ( Driver, Office Boy )	37	6	43	36	5	41	36	5	41
	Total	136	67	203	132	66	198	130	66	196
	<b>Total Cost of Salaries</b>	0	0	0	1914667	957333	2872000	2011020	1020980	3032000



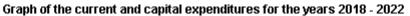
	Key Information of the Ministry / Department
No.	Description
1	Re-engineed and automated the Commission's service procedures and e-linkage with some entities to facilitate service provision process
2	Approving investment promotion strategy and workplan for the years (2017-2019) by the Cabinet and set up policies and orientations to improve investment environment
3	Promoting Jordan as per sectors and implement promotional and advertisment campagins in coordination with public and private sectors
4	Modernize promotional programs for the local investors, prepare reports on the interests of potential investors and introduce privilages and business environement.
5	Organizing induction programs and site visits for foreign investors and delegations coming to the Kingdom.
6	Prepares reports on economic and investment relations between Jordan and a number of Arab and European countries and some countries of investment significance
7	Approve strategic plan of the Commission
8	Establish database for strategic projects which is investment opportunities for VIP investors
9	Prepare investment map for Mafraq, Ajloun, Jarash and Irbid
10	Updating the manual of the service provided by investment Commission and building the web portal for investment services (first phase)
11	Preparation of Country Report including European Union countries, Russia, China, India, America, Arab Gulf countries and Arab Maghreb, Africa, Turkey and some countries of East Asia
12	Number of projects benefiting from investment window services since 2016 amounting (254) projects

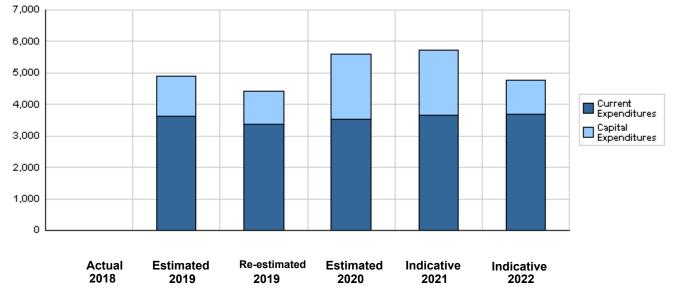
### Overall Summary of Expenditures for Chapter 1603- Investment Commission

### for the Years 2018 - 2022

							(11003)
		Actual	Estimated	Re-estimated	Estimated	Indi	cative
	Description	2018	2019	2019	2020	2021	2022
Group		Current E	Expenditures			1	
2111	Salaries, Wages and Allowances	0	2,734,000	2,581,000	2,715,000	2,828,000	2,862,000
2121	Social Security Contributions	0	317,000	291,000	317,000	322,000	327,000
2211	Use of Goods and Services	0	361,000	315,000	320,000	315,000	315,000
2821	Other Current Expenditures	0	200,000	190,000	190,000	190,000	190,000
	Total current expenditures	0	3,612,000	3,377,000	3,542,000	3,655,000	3,694,000
		Capital E	xpenditures				
2211	Use of Goods and Services	0	1,045,000	880,000	1,920,000	1,955,000	955,000
2822	Other Capital Expenditures	0	75,000	40,000	85,000	90,000	90,000
3112	Devices, Machinery and Equipment	0	165,000	135,000	65,000	25,000	25,000
	Total capital expenditures	0	1,285,000	1,055,000	2,070,000	2,070,000	1,070,000
	Treasury	0	1,285,000	1,055,000	2,070,000	2,070,000	1,070,000
	Total current and capital expenditures	0	4,897,000	4,432,000	5,612,000	5,725,000	4,764,000

(Thousands of JDs)





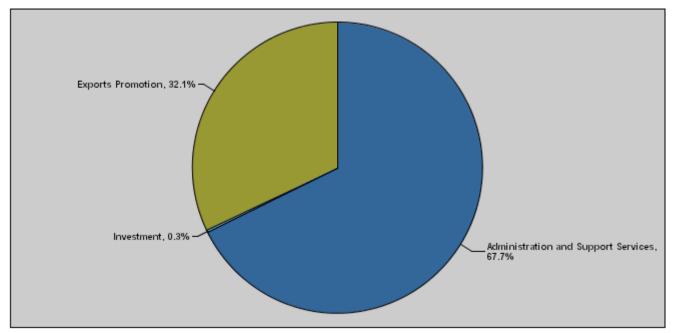
(In JDs)

### Budget of Chapter 1603 - Investment Commission For the Year 2020 Distributed According to Program

....

				(In JDs)
Prog.	Description	Current	Capital	Total
		Expenditures	Expenditures	Expenditures
6581	Administration and Support Services	3,542,000	255,000	3,797,000
6582	Investment	0	15,000	15,000
6583	Exports Promotion	0	1,800,000	1,800,000
	Total	3,542,000	2,070,000	5,612,000

## Total Expenditures for the Year 2020 Distributed According to Programs



#### Estimated Allocations for Females distributed according to Programs for the Years 2018 - 2022

	Program	2018	2019	2020	2021	2022
6581	Administration and Support Services	0	1059000	995000	1130000	1141000
6582	Investment	0	9000	7000	7000	7000
6583	Exports Promotion	0	376000	846000	862000	392000
	Total	0	1444000	1848000	1999000	1540000

#### 6581 Administration and Support Services Program

#### Objective of the program :

To improve the administrative capacities, update the Commission's regulations and instructions, and update the strategic and action plan to ensure effective and distinguished implementation to realize the Commisson's goals and implement its tasks.

#### The strategic objective related to the program :

To enhance the institutional capacity towards excellence

Directorates associated with the program :

HR Directorate Administrative Affairs Directorate Internal Control Directorate Institutional Development and Strategic Planning Unit Electronic Government and IT Unit Financial Affairs Directorate Legal Affairs Directorate Public Relations and Media Unit Offices Unit

Services provided by the program :

Provide the financial and administrative support for all the Ministry's programs, projects and activities.

#### Staff working in the program :

The program is implemented through a functional staff in 2019 estimated with (64) staff, including (46) males and (18) females .

	Pe	rformance M	easur	ement In	dicators	for P	rogra	am				
	Performance Measurement Indicator	1	Base	Value	Actual value	alue Value		Preliminary S Evaluatior		If Target Value		
			Year		2018			2019	2020	2021	2022	
1	Percentage of achievement of Commissio automation project	on's services	2016	%60	%60	%	90	% <b>90</b>	%100	-	-	
2	Percentage of achievement in e- transform	mation projects	2016	%35	%40	%	70	%50	%70	%90	%100	
	Appropriations Of Adminis	stration and Su	upport	Services	Program	as Pe	r Acti	vities and	Projects.		(In JDs)	
		Actual	Es	timated	Re-estin	nated	Es	timated		Indicativ	e	
	Activities and Projects	2018	:	2019	2019	9		2020	2021		2022	
Curr	ent Expenditures	0	3,612	2,000	3,377,000	D	3,54	2,000	3,655,000	3,6	94,000	
6	01 Administrative and Support Services	0	3,612	2,000	3,377,000	0	3,54	2,000	3,655,000	3,6	94,000	
Capi	tal Expenditures	0	350,0	000	235,000		255,	000	220,000	220	,000	
0	001 Development of the investment 0 environment		350,0	000	235,000		255,	000	220,000	220	,000	
	Program / Treasury	0	350,0	000	235,000		255,	000	220,000	220	,000	
	Total Program	0	3,962	2,000	3,612,000	D	3,79	7,000	3,875,000	3,9	14,000	

#### 6582 Investment Program

#### Objective of the program :

Realize the infrastructure development results as per the international standards depending on international classifications to become satisfied that Jordan is among countries with stimulating investment environement.

#### The strategic objective related to the program :

To increase the effectiveness of investment environment

#### Directorates associated with the program :

- Investment Window Directorate
- Investment Promotion Directorate
- Studies and Polices Directorate
- Investor Services Directorate
- Facilitations and Incentives Directorate
- Urban Planning for Developmental and Free Zones Directorate
- Licenses and Control Directorate

#### Services provided by the program :

- Develop and implement plans for stimulating and promoting local and foreign investments,
- Organize promotional and introductory programs for local and foreign investors.
- Provide sufficient information on the kingdom's investment opportunities.
- Register and license economic activities covered by the Investment Commission Law inside and outside the
- developmental areas through the investment window.
- Contribute to updating the the Commission's services manual.

#### Staff working in the program :

The program is implemented through a functional staff in 2019 estimated with (115) staff, including (72) males and (43) females .

	Per	formance M	easur	ement In	dicators	for Pro	gram				
	Performance Measurement Indicator		Base	Value	Actual value	Targe Value			Farget Va	lue	
		Ye			2018	2019	2019	2020	2021	2022	
1	Jordan's rank in Ease of Doing Business	report	2016	189/110	189/103	189/9	7 189/102	189/100	189/97	189/93	
2	2 Jordan's rank in the global competitiveness report		2016	140/64	140/73	140/6	4 140/71	140/69	140/68	140/65	
3	Volume of investments benefiting from inv (billion JD)	estment law	2016	1.5	0.8	2.2	1.0	1.8	2.0	2.2	
4	Needed time for investor in the window to and licensing process ( working days)	end registration	n 2016	5	5	5	5	4	3	3	
	Appropriations	Of Investme	nt Prog	jram as F	Per Activiti	es and I	Projects.			(In JDs)	
		Actual	Es	timated	Re-estim	ated	Estimated		Indicativ	•	
	Activities and Projects	2018		2019	2019		2020	2021		2022	
Curr	rent Expenditures	0	0		0	0		0	0		
Capi	ital Expenditures	0	20,00	00	20,000	1:	5,000	15,000	15,0	00	
0	004 National Investment Strategy 0		20,00	00	20,000	1	5,000	15,000	15,0	00	
	Program / Treasury 0		20,00	00	20,000	1	15,000		15,0	15,000	
	Total Program	0	20,00	00	20,000	1	5,000	15,000	15,0	00	

#### 6583 Exports Promotion Program

#### Objective of the program :

Upgrade the Commisson's promotional system efficiency in attracting domestic and foreign investment through the adoption of new promotion mechnisms such as the electronic promotion.

#### The strategic objective related to the program :

To promote and develop the national exports

#### Directorates associated with the program :

**Exports Promotion and Exhibitions Directorate** 

#### Services provided by the program :

- Support the promotion of exports and contributing to opening new export markets and increasing the Jordanian exports share in the international markets.

- Hold exhibitions and Regulate commercial delegates to promote the national products.

- Decide on requets of private and public local and foreign institutions to establish and control commercial and industrial exhibitions in the Kingdom.

- Contribute to updating services manual provided by the Commission.

#### Staff working in the program :

The program is implemented through a functional staff in 2019 estimated with (19) staff, including (14) males and (5) females .

	Per	formance M	easur	ement In	dicators	for Pr	rogr	am				
	Performance Measurement Indicator		Base	Value	Actual value			Preliminary S Evaluation		Target Value		
			Year		2018	201	19 2019		2020	2021	2022	
1	Number of targeted markets		2016	5	5	15	5	11	15	17	20	
2	Percentage of increase in customer satisfa	action degree	2016	%10	%10	%1	15	10	%5	%5	%5	
	Appropriations Of	Exports Pron	notion	Program	as Per Act	tivities	s and	Projects.			( In JDs	
	Activities and Projects 2018			Estimated I 2019		Re-estimated E		stimated 2020	Indicati 2021		tive 2022	
Curre	ent Expenditures	0	0		0		0		0	0		
Capi	tal Expenditures	0	915,0	000	800,000		1,80	0,000	1,835,000	83	5,000	
0	01 Investment Promotion	0	415,0	000	350,000		550,	000	585,000	58	5,000	
00	002 Exhibitions and exports promotion 0			000	450,000		1,25	0,000	1,250,000	25	0,000	
	Program / Treasury	0	915,0	000	800,000		1,80	0,000	1,835,000	83	5,000	
	Total Program	0	915,0	000	800,000		1,80	0,000	1,835,000	83	5,000	

## Chapter: 1603 Investment Commission

# (In JDs)

Curre	Current Activities Appropriations According to Program												
			Actual	Estimated	Re-estimated	Estimated	Indicative	Indicative					
Prog.		Activites	2018	2019	2019	2020	2021	2022					
6581	601	Administrative and Support Services	0	3612000	3377000	3542000	3655000	3694000					
		Total of Program	0	3612000	3377000	3542000	3655000	3694000					
		Total	0	3612000	3377000	3542000	3655000	3694000					

## Capital Projects Appropriations According to Program

			Actual	Estimated	Re-estimated	Estimated	Indicative	Indicative
Prog.		Projects	2018	2019	2019	2020	2021	2022
6581	001	Development of the investment environment	0	350000	235000	255000	220000	220000
		Total of Program	0	350000	235000	255000	220000	220000
6582	004	National Investment Strategy	0	20000	20000	15000	15000	15000
		Total of Program	0	20000	20000	15000	15000	15000
6583	001	Investment Promotion	0	415000	350000	550000	585000	585000
	002	Exhibitions and exports promotion	0	500000	450000	1250000	1250000	250000
		Total of Program	0	915000	800000	1800000	1835000	835000
		Total	0	1285000	1055000	2070000	2070000	1070000

# Overall Summary of Current Expenditures for the Years 2018 - 2022

21 2111		Description	Actual	Estimated		Estimated	Indicative	Indicative
		-	2018	2019	2019	2020	2021	2022
2444		Compensations of Employees						
4111		Salaries, Wages and Allowances						
	102	Unclassified Employees	0	330000	330000	338000	343000	348000
	103	Comprehensive Contract Employees	0	670000	610000	600000	685000	690000
	105	Personal Cost of Living Allowance	0	225000	220000	225000	230000	235000
	106	Family Cost of Living Allowance	0	26000	25000	26000	27000	28000
	111	Additional Allowance	0	290000	275000	290000	295000	300000
	112	Other Allowances	0	550000	510000	535000	540000	546000
	113	Transportation Allowance	0	75000	65000	67000	68000	69000
	114	Transport Allowance	0	13000	13000	14000	15000	16000
	116	Employees' Bonuses	0	500000	500000	560000	560000	560000
	120	Contract Employees	0	55000	33000	60000	65000	70000
		Total	0	2734000	2581000	2715000	2828000	2862000
2121		Social Security Contributions						
	301	Social Security	0	317000	291000	317000	322000	327000
		Total	0	317000	291000	317000	322000	327000
22		Use of Goods and Services						
2211		Use of Goods and Services						
	201	Rents	0	10000	9000	9000	9000	9000
	202	Telecommunications Services	0	15000	15000	15000	15000	15000
	203	Water	0	5000	5000	5000	5000	5000
	204	Electricity	0	115000	115000	133000	130000	130000
	205	Fuels	0	11000	11000	11000	11000	11000
	206		0	5000	5000	5000	5000	5000
	207	accessories Maintenance of vehicles, equipment and accessories	0	5000	5000	5000	5000	5000
	208		0	8000	8000	8000	8000	8000
	209	Stationery, Publications and Office Supplies	0	15000	15000	15000	13000	13000
	211	Cleaning services and supplies including cleaning contracts	0	68000	68000	55000	55000	55000
	212		0	60000	15000	15000	15000	15000
	213		0	4000	4000	4000	4000	4000
	214	Goods and services expenses	0	40000	40000	40000	40000	40000
		Total	0	361000	315000	320000	315000	315000
28		Other Expenditures						
2821		Other Current Expenditures						
	303	Scientific scholarships and training courses	0	5000	5000	5000	5000	5000
	305		0	195000	185000	185000	185000	185000
		Total	0	200000	190000	190000	190000	190000
		Total of Chapter		3612000	3377000	3542000	3655000	3694000

## Current Expenditures According to Program and Activities for the Years 2018 - 2022 Chapter : 1603 - Investment Commission (In J

Progr	am :	1603 - Investment Commission (In JDs   6581 - Administration and Support Services									
Activity :		601 - Administrative and Support Services									
Group	ltem	Description	Actual 2018	Estimated 2019	Re-estimated 2019	Estimated 2020	Indicative 2021	Indicative 2022			
21		Compensations of Employees									
2111		Salaries, Wages and Allowances									
	102	Unclassified Employees	0	330000	330000	338000	343000	348000			
	103		0	670000	610000	600000		690000			
	105	Personal Cost of Living Allowance	0	225000	220000	225000	230000	235000			
	106	Family Cost of Living Allowance	0	26000	25000	26000	27000	28000			
	111		0	290000	275000	290000	295000	300000			
	112		0	550000	510000	535000	540000	546000			
	113		0	75000	65000	67000		69000			
	114		0	13000	13000	14000		16000			
	116		0	500000	500000	560000	560000	560000			
	120	Contract Employees	U	55000	33000	60000	1	70000			
24.04	1		0	2734000	2581000	2715000	2828000	2862000			
2121		Social Security Contributions	-								
	301		0	317000	291000	317000	322000	327000			
	1	Iotai	0	317000	291000	317000	322000	327000			
22		Use of Goods and Services									
2211		Use of Goods and Services									
	201	Rents	0	10000	9000	9000	9000	9000			
	202	Telecommunications Services	0	15000	15000	15000	15000	15000			
	203		0	5000	5000	5000		5000			
	204	-	0	115000	115000	133000		130000			
	205		0	11000	11000	11000		11000			
			0	2000	2000	2000		2000			
			0	9000	9000	9000		9000			
	206	Maintenance of Machines, furniture and accessories	0	5000	5000	5000	5000	5000			
	207		0	5000	5000	5000	5000	5000			
	208	accessories	0	8000	8000	8000	8000	8000			
		Stationery, Publications and Office Supplies		15000	15000	15000	13000	13000			
		cleaning contracts	0	68000	68000	55000		55000			
			0	60000	15000	15000		15000			
	213		0	4000	4000	4000		4000			
	214	•	0 0	40000 10000	40000 10000	40000 10000	40000 10000	40000 10000			
		013 Services, security and guarding contracts	0	30000	30000	30000		30000			
			0	361000	315000	320000		315000			
28		Total Other Expenditures	0	301000	515000	52000	515000	515000			
2821		Other Current Expenditures									
	303	Scientific scholarships and training courses	0	5000	5000	5000	5000	5000			
	305	Non-Employees' Bonuses	0	195000	185000	185000		185000			
			0	200000	190000	190000		190000			
			0	3612000	3377000	3542000	3655000	3694000			
		Total of Program	0	3612000	3377000	3542000	3655000	3694000			
		Total of Chapter	0	3612000	3377000	3542000	3655000	3694000			

# **Overall Summary of Capital Expenditures for the Years 2018 - 2022**

Chapt	er:	1603 Investment Commission				_		( In JDs
Group	Item	Description	Actual 2018	Estimated 2019	Re-estimated 2019	Estimated 2020	Indicative 2021	Indicative 2022
		Expenditures						
22		Use of Goods and Services						
2211		Use of Goods and Services						
	510	Buildings and facilities repair and maintenance	• 0	70000	20000	50000	50000	50000
	512	Operating and Sustaining Expenditures	0	975000	860000	1870000	1905000	905000
	1	Total	0	1045000	880000	1920000	1955000	955000
28		Other Expenditures						
2822		Other Capital Expenditures						
	504	Studies, Research and Consultations	0	75000	40000	85000	90000	90000
		Total	0	75000	40000	85000	90000	90000
		Fixed Assets						
31		Non-financial Assets						
3112		Devices, Machinery and Equipment						
	505	Equipment, Machines and Devices	0	165000	135000	65000	25000	25000
	1	Total	0	165000	135000	65000	25000	25000
		Total of Chapter	0	1285000	1055000	2070000	2070000	1070000

# Capital Expenditures According to Program and Projects for the Years 2018 - 2022

Cha	apter	1603 Investment Commission						( In JDs
Pro	ogram	6581 Administration and Support	Services					
Pr	roject	001 Development of the investment en	vironment					
Fund	Sourc	e102001 Capital (Treasury)						
Group	item	Description	Actual 2018	Estimated 2019	Re-estimated 2019	Estimated 2020	Indicative 2021	Indicative 2022
22		Use of Goods and Services						
2211		Use of Goods and Services						
	510	Buildings and facilities repair and maintenance	_					
	009	Buildings repair and renovation	0	20000	20000	10000	10000	10000
	031	Roads maintenance / Sweimeh Municipality	0	50000	0	40000	40000	40000
		Total of Item	0	70000	20000	50000	50000	50000
	512	Operating and Sustaining Expenditures	_					
	008	Qualifying and training expenses	0	25000	25000	35000	35000	35000
	015	Operating systems and software	0	35000	35000	35000	35000	35000
		Total of Item	0	60000	60000	70000	70000	70000
28		Other Expenditures						
2822		Other Capital Expenditures						
	504	Studies, Research and Consultations						
	005	Social studies	0	5000	0	5000	5000	5000
	011	Environmental studies	0	5000	0	5000	10000	10000
	012	Economic studies	0	25000	0	35000	35000	35000
	013	Legal consultations	0	10000	10000	15000	15000	15000
	015	Studies, consultations and engineering diagram	s0	10000	10000	10000	10000	10000
		Total of Item	0	55000	20000	70000	75000	75000
31		Non-financial Assets						
3112		Devices, Machinery and Equipment						
	505	Equipment, Machines and Devices	1					
	001	Computers and accessories	0	30000	5000	15000	15000	15000
	003	Office supplies and equipment	0	10000	5000	10000	10000	10000
	068	Solar cells generating the electric energy	0	125000	125000	40000	0	0
		Total of Item	0	165000	135000	65000	25000	25000
		Total of Project / Treasury	0	350000	235000	255000	220000	220000
		Total of Program	0	350000	235000	255000	220000	220000

## Capital Expenditures According to Program and Projects for the Years 2018 - 2022

Chapter: 1603 Investment Commission

(In JDs)

Pro	ogram	6582 Inve	estment									
Project		004 Natio	004 National Investment Strategy									
Fund	Sourc	e102001	Capital (Treasury)									
Group	item		Description	Actual 2018	Estimated 2019	Re-estimated 2019	Estimated 2020	Indicative 2021	Indicative 2022			
28		Other Expend	litures									
2822		Other Capital I	Expenditures									
	504	Studies, Rese	arch and Consultations									
	012	Economic stu	dies	0	20000	20000	15000	15000	15000			
		ļ	Total of Item	0	20000	20000	15000	15000	15000			
		-	Total of Project / Treasury	0	20000	20000	15000	15000	15000			
			Total of Program	0	20000	20000	15000	15000	15000			

# Capital Expenditures According to Program and Projects for the Years 2018 - 2022

apter :	1003 11146	estment commission						(IN JDS)
ogram	6583 Exp	orts Promotion						
roject	001 Inves	tment Promotion						
Sourc	e102001	Capital (Treasury)						
item		Description	Actual 2018	Estimated 2019	Re-estimated 2019	Estimated 2020	Indicative 2021	Indicative 2022
	Use of Goods	and Services						
	Use of Goods a	and Services						
512	Operating and	Sustaining Expenditures						
017	Promotion, ad	vertising and awareness	0	115000	115000	150000	185000	185000
032	Conferences,	celebrations and workshops	0	300000	235000	400000	400000	400000
		Total of Item	0	415000	350000	550000	585000	585000
	1	Total of Project / Treasury	0	415000	350000	550000	585000	585000
roject	002 Exhil	pitions and exports promotion				1		
Sourc	e102001	Capital (Treasury)						
item		Description	Actual 2018	Estimated 2019	Re-estimated 2019	Estimated 2020	Indicative 2021	Indicative 2022
	Use of Goods	and Services						
	Use of Goods a	and Services						
512	Operating and	Sustaining Expenditures						
032	Conferences,	celebrations and workshops	0	500000	450000	250000	250000	250000
151	Expo 2020 Dul	pai	0	0	0	1000000	1000000	0
	Total of Item			500000	450000	1250000	1250000	250000
		Total of item	-					
	٦	Fotal of Project / Treasury	0	500000	450000	1250000	1250000	250000
					450000 800000		1250000 1835000	250000 835000
	item 512 017 032 item 512 017 032	ogram 6583 Exp oject 001 Inves Source 102001 item Use of Goods Use of Goods 512 Operating and 017 Promotion, ad 032 Conferences, of Troject 002 Exhill Source 102001 item Use of Goods Use of Goods 512 Operating and 032 Conferences, of 513 Operating and 034 Conferences, of 514 Operating and 035 Conferences, of 515 Operating and	Source 102001 Capital (Treasury)   item Description   Use of Goods and Services Use of Goods and Services   512 Operating and Sustaining Expenditures   017 Promotion, advertising and awareness   032 Conferences, celebrations and workshops   Total of Item   Total of Project / Treasury   roject   002 Exhibitions and exports promotion   Source   102001 Capital (Treasury)   Description   item Use of Goods and Services   Use of Goods and Services Use of Goods and Services   512 Operating and Sustaining Expenditures   032 Conferences, celebrations and workshops   151 Expo 2020 Dubai	Ogram 6583 Exports Promotion   oject 001 Investment Promotion   Source 102001 Capital (Treasury)   item Description Actual 2018   Use of Goods and Services Use of Goods and Services 102001   017 Promotion, advertising and awareness 0   032 Conferences, celebrations and workshops 0   032 Conferences, celebrations and exports promotion 0   Source   102001 Capital (Treasury)   0 Total of Item 0   Operating and Sustaining Expenditures   017 Promotion, advertising and awareness 0   032 Conferences, celebrations and workshops 0   0 Total of Project / Treasury 0   roject 002 Exhibitions and exports promotion   Source 102001 Capital (Treasury)   item Description Actual 2018   use of Goods and Services Use of Goods and Services 102018   032 Conferences, celebrations and workshops 0   151 Expo 2020 Dubai	Ogram 6583 Exports Promotion   oject 001 Investment Promotion   Source 102001 Capital (Treasury)   item Description Actual 2018 Estimated 2019   Use of Goods and Services Use of Goods and Services 1000 115000   512 Operating and Sustaining Expenditures 0 115000   017 Promotion, advertising and awareness 0 115000   032 Conferences, celebrations and workshops 0 300000   roject 002 Exhibitions and exports promotion 300000   Source 102001 Capital (Treasury)   vitem Description Actual 2018 Estimated 2019   Source 102001 Capital (Treasury)   Use of Goods and Services Use of Goods and Services 2018   item Description Actual 2018 Estimated 2019   Use of Goods and Services Use of Goods and Services 2018 2019   12 Operating and Sustaining Expenditures 0 500000   032 Conferences, celebrations and workshops 0 5000000	Ogram 6583 Exports Promotion   oject 001 Investment Promotion   Source 102001 Capital (Treasury)   item Description Actual 2018 Estimated 2019   Use of Goods and Services use of Goods and Services 1000 1000   017 Promotion, advertising and awareness 0 115000 15000   012 Conferences, celebrations and workshops 0 300000 235000   0132 Conferences, celebrations and workshops 0 300000 235000   0132 Conferences, celebrations and workshops 0 300000 235000   018 Total of Item 0 415000 350000   019 O2 Exhibitions and exports promotion 350000 2019   Source   102001 Capital (Treasury) 415000 350000   Source   102001 Capital (Treasury)   use of Goods and Services   018 Use of Goods and Services use of Goods and Services	Ogram6583Exports Promotionroject001Investment PromotionSource102001Capital (Treasury)itemDescriptionActual 2018Estimated 20192019Use of Goods and ServicesImage: Second Sec	Orgram 6583 Exports Promotionroject001 Investment PromotionSourceCapital (Treasury)itemDescriptionActual 2018Estimated 2019Re-estimated 2019Estimated 2020Indicative 2021Use of Goods and ServicesImage: Second

Chapter: 1603 Investment Commission

(In JDs)