Chapter: 2501 Ministry of Education

Creation: The first Ministry of Education bylaw was issued in 1939. The Ministry is responsible for the

educational system pursuant to the provisions of Education Law No. (3) for the year 1994, and amendments thereto, which includes complete details related to the philosophy of education, its goals and the educational policy principles as well as the Ministry's work, tasks, staff, educational stages, the tasks of the Education Council, the principles of curricula and textbooks, general examinations and private and foreign educational institutions.

Vision: A pioneering, belonging educational, community committed to values, its approach to science

and excellence, and to the globalization.

Mission: Providing equal opportunities to high-quality education that would enable the learner to have

critical scientific and creative thinking, to work as a team, to have life-long learning and to acquire skills and values; so that they could become active citizens belonging to their country

and contributing to the welfare of the world and humanity.

Legal Framework Education Law No. (3) and amendments thereto for the year 1994

Tasks of the Ministry / Department:

- Establish and manage government educational institutions of all types and levels and provide qualified human resources and necessary educational materials thereto.
- Provide the government educational institutions with buildings suitable for education and distribute them in line with the educational policy.
- Supervise all private educational institutions to ensure their adherence to the provisions of education law.
- Establish centers for adult education and unofficial studies.
- Encourage the activities of students in educational institutions and regulate the affairs of these activities in all sports, scouting, arts, cultural, social, and productive fields to achieve educational objectives in the various educational stages.
- Enhance educational links between the Kingdom and other countries in the world.
- Provide necessary means and capacities to secure good life and stability for all employees in the Ministry.
- Provide appropriate protective health and guidance care in the government educational institutions and supervise their availability at the appropriate level in the private educational institutions.
- Enhance relationship between the educational institution and its local community by establishing local boards for schools and boards for parents and teachers and activate the activities related to community service and voluntary work and other works which contribute to developing and improving the community.

Ministry/Department Contribution to the Achievement of the National Objectives:

- Expand the opportunities to obtain primary and secondary education and improve the efficiency of education system.
- **-** Expand the establishment of kindergartens and focus on the poor and remote areas.
- Increase the participation of private sector in vocational education and develop programs and curricula to meet the requirements of labor market.
- Improve the quality of primary and secondary education.

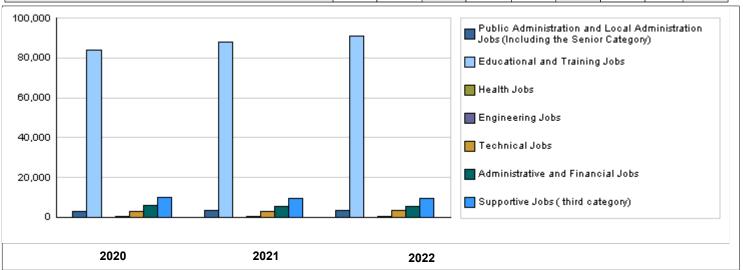
Major Issues and Challenges which face the Ministry / Department:

- Decreased enrollment rate in pre-school stage in rural and poor areas (less growth and more in need)
- Planning built on realistic requirements for schools expansion and school buildings maintenance.
- Develop effective procedures to reduce dropouts and other procedures to deal with persons with special needs and adult education.
- Improve the quality of education.
- Increased enrollment rate in vocational education and provide training opportunities for students.

CHAPTER: 2501 Ministry of Education

Strategic Objectives and Performance Indicators of the Ministry / Department												
Otrosto nio Obio othor			Base	Value	Actual Value	Target Value	Preliminary Self Evaluation	Ta	arget Valu	е		
Strategic Objective		Performance Indicator	year	Value	2020	2021	2021	2022	2023	2024		
1 - To provide, develop and sustain qualified human resources for the educational system.	1	Percentage of new qualified teachers (males and females) in the public sector.	2017	%13	%50	%60	%60	%70	%75	%85		
2 - To increase children - males and females -	1	Average of total enrollment in kindergartens	2017	%35.1	%45	%48	%48	%52	%55	%57		
chances to obtain qualitative education in early childhood, and increase their willingness to learn for life.	2	Gross enrolment rate in KG2	2017	%59.9	%70.4	%75.6	%75.6	%80	%85	%90		
3 - To ensure access and equity for students of	1	Percentage of leased public schools	2017	%22	%19	%18	%18	%18	%16	%16		
both gender.	2	Percentage of double-shift public schools	2017	%19	%14	%12	%12	%10	%9	%9		
	3	Gross enrolment rate in primary education	2017	%97.3	%99	%99.5	%99.5	%100	%100	%100		
	4	Gross enrolment rate in secondary education	2017	%74.5	%83	%86	%86	%89	%90	%93		
	5	Gender equality Index in education(average enrolment of females to males)	2017	%1.02	%1.02	%1.02	%1.02	%1.02	%1.01	%1.01		
4 - To promote an education system that creates innovation and	1	Number of talents classes in schools	2017	78	74	74	74	74	74	74		
excellence for effective educational policies that contribute to achieving the priority goals of the education sector in Jordan.	2	Number of students with disabilities enrolled in schools	2017	2370	2745	2880	2880	3000	3000	3000		
5 - To absorb all age groups in education for all residents of the Hashemite Kingdom of Jordan.	1	Percentage of literacy	2017	%5.2	%4.9	%4.8	%4.8	%4.6	%4.5	%4.3		
6 - To improve the quality of education to contribute to preparing the good,	1	Number of schools applying the quality system	2017	15	99	141	141	141	145	148		
productive and belonging citizen.	2	Percentage of schools evaluated as schools with acceptable or better performance in accordance with the standards of the Education Quality and Accountability Unit.	2017	%5	%25	%30	%30	%35	%40	%45		
	3	Percentage of violence in all its forms	2017	%24.9	%14	%11	%11	%8	%6	%6		
	4	Number of cases of bullying	2017	126	66	46	46	26	25	22		
		Number of disciplinary Committees	2017	1007	550	400	400	250	250	240		
		Percentage of success in the national exams	2017	%50	%60	%60	%60	%65	%65	%68		
7 - To increase access to vocational education and improving its quality	1	Secondary school enrollment in vocational education as a proportion of overall secondary school enrollment.	2017	%11	%16	%18	%18	%20	%22	%25		

Number of Staff of the Ministry / Department											
Group	Job		2020			2021		Preliminary 2022			
·		Male	Female	Total	Male	Female	Total	Male	Female	Total	
Public Administration and Local Administration Jobs (Including the Senior Category)	Supervising and leading jobs	1590	1660	3250	1688	1676	3364	1710	1696	3406	
Educational and Training Jobs	Consultant/ Cultural Attache	0	0	0	0	0	0	0	0	0	
	Social Worker/Trainer/Superviso r/Coordinator	1234	1130	2364	1282	1187	2469	1282	1187	2469	
	Teacher/Manager/assista nt manager	31967	49791	81758	32520	52775	85295	34044	54230	88274	
Health Jobs	Nurse	10	20	30	9	17	26	9	17	26	
Engineering Jobs	Engineering jobs	152	112	264	177	143	320	197	173	370	
Technical Jobs	Technical jobs	1201	1712	2913	1233	1700	2933	1433	1900	3333	
Administrative and Financial Jobs	Administrative and financial jobs	3277	2564	5841	2685	2669	5354	2695	2688	5383	
Supportive Jobs (third category)	Support jobs	4508	5375	9883	5091	4462	9553	5091	4462	9553	
	Total	43939	62364	106303	44685	64629	109314	46461	66353	112814	
	Total Cost of Salaries	358432988	508735176	867168164	374781876	542056124	916838000	398852369	569618631	968471000	



	Key Information of the Ministry / Department																
		base		Primary					E	stimat	ed	202	2				
No.	Description	year	Value	2021	Irbid	Mafraq	Jarsh	Ajloun	Amman	Balqa'	Zaraq'	Madaba	Karak	Ma'an	Tafila	Aqaba	Total
1	Number of schools	2009	3371	3967	735	559	181	134	881	263	394	137	315	194	126	83	4002
2	Number of kindergarten classrooms	2009	831	2626	452	370	86	111	212	323	573	95	195	141	79	96	2733
3	Number of primary education classrooms	2009	34101	45171	8625	5278	1688	1326	2917	5666	12363	1471	2803	1682	970	1065	45854
4	Number of academic and vocational secondary education classrooms	2009	5903	8006	1673	742	317	294	2506	534	996	253	474	248	168	178	8383
5	Number of literacy centers	2009	473	147	2	35	17	8	11	28	23	25	4	5	5	5	168
6	Number of kindergarten students	2009	16321	67213	11718	7987	2108	2499	17062	5142	9309	2400	3707	2541	1561	2160	68194
7	Number of primary education students	2009	945886	1303002	259588	124241	42944	32790	415850	83667	198520	36546	65169	32684	23301	31657	1346957
8	Number of secondary education students	2009	144393	222575	48657	15657	8113	6444	81119	15799	35565	6546	10116	32684	23301	31657	315658
9	Number of vocational education students	2009	22848	26567	6249	1107	1025	745	8621	2196	3109	863	643	761	554	796	26669
10	Number of those enrolled in literacy centers	2009	6128	1721	385	195	125	110	425	315	275	85	75	160	85	65	2300
11	Number of students covered by the school nutrition program.	2009	460000	450000	73000	63000	3000	19500	86000	38000	55000	22500	40000	24000	18000	18000	460000

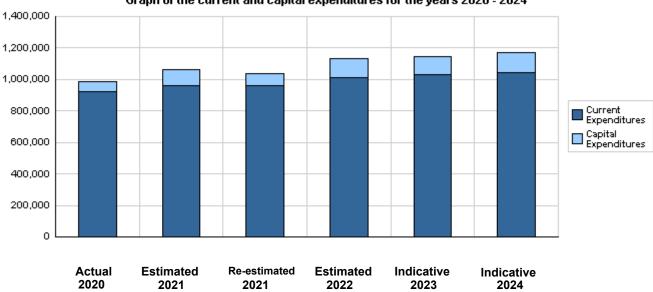
Overall Summary of Expenditures for Chapter 2501- Ministry of Education for the Years 2020 - 2024

(In JDs)

		Actual	Estimated	Re-estimated	Estimated	Indic	ative			
	Description	2020	2021	2021	2022	2023	2024			
Group		Current E	xpenditures	1	I .	l				
2111	Salaries, Wages and Allowances	771,227,335	825,718,000	825,718,000	867,955,000	880,733,000	893,703,000			
2121	Social Security Contributions	95,940,829	91,120,000	91,120,000	100,516,000	102,024,000	103,554,000			
2211	Use of Goods and Services	42,654,912	44,891,000	44,891,000	43,370,000	44,255,000	44,558,000			
2511	Subsidies to Public Corporations	80,000	80,000	80,000	380,000	380,000	380,000			
2821	Other Current Expenditures	15,965,449	1,650,000	1,650,000	1,330,000	1,330,000	1,330,000			
	Total current expenditures	925,868,525	963,459,000	963,459,000	1,013,551,000	1,028,722,000	1,043,525,000			
	Capital Expenditures									
2211	Use of Goods and Services	21,440,008	25,500,000	18,695,000	34,588,000	30,540,000	33,270,000			
2511	Subsidies to Public Corporations	0	15,900,000	15,900,000	20,500,000	20,200,000	19,200,000			
2822	Other Capital Expenditures	89,866	303,000	303,000	1,302,000	435,000	570,000			
3111	Buildings and Constructions	36,308,190	42,523,000	33,376,000	48,294,000	54,551,000	60,986,000			
3112	Devices, Machinery and Equipment	694,495	8,646,000	3,546,000	7,665,000	7,505,000	7,540,000			
3113	Other Fixed Assets	1,034,996	2,210,000	1,660,000	2,419,000	2,365,000	2,365,000			
3122	Inventories	0	80,000	80,000	80,000	80,000	80,000			
3141	Lands	706,724	2,867,000	2,825,000	3,152,000	3,031,000	2,330,000			
	Total capital expenditures	60,274,279	98,029,000	76,385,000	118,000,000	118,707,000	126,341,000			
	Treasury	60,274,279	85,859,000	72,390,000	100,840,000	97,392,000	100,916,000			
	Loans	0	12,170,000	3,995,000	17,160,000	21,315,000	25,425,000			
	Total current and capital expenditures	986,142,804	1,061,488,000	1,039,844,000	1,131,551,000	1,147,429,000	1,169,866,000			

(Thousands of JDs)

Graph of the current and capital expenditures for the years 2020 - 2024

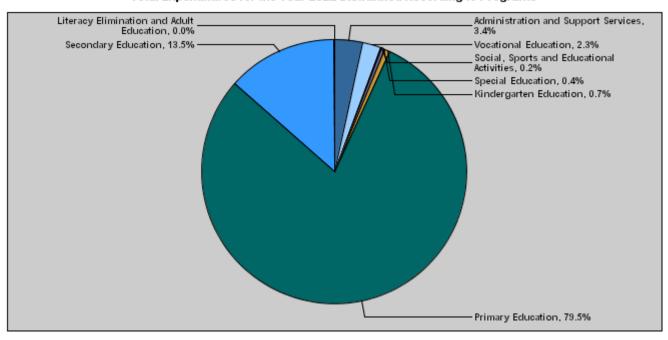


Budget of Chapter 2501 - Ministry of Education For the Year 2022 Distributed According to Program

(In JDs)

				(020)
Prog.	Description	Current	Capital	Total
	·	Expenditures	Expenditures	Expenditures
		-	,	-
4401	Administration and Support Services	33,760,000	4,986,000	38,746,000
4405	Vocational Education	23,721,000	1,955,000	25,676,000
4410	Social, Sports and Educational Activities	879,000	870,000	1,749,000
4415	Special Education	4,156,000	645,000	4,801,000
4420	Kindergarten Education	4,496,000	3,082,000	7,578,000
4425	Primary Education	838,122,000	61,937,000	900,059,000
4430	Secondary Education	107,907,000	44,525,000	152,432,000
4435	Literacy Elimination and Adult Education	510,000	0	510,000
	Total	1,013,551,000	118,000,000	1,131,551,000

Total Expenditures for the Year 2022 Distributed According to Programs



Estimated Allocations for Females distributed according to Programs for the Years 2020 - 2024

	Program	2020	2021	2022	2023	2024
4401	Administration and Support Services	22178000	13326000	15510000	15638000	15975000
4405	Vocational Education	15055000	12370000	13254000	13669000	13881000
4410	Social, Sports and Educational Activities	360000	244000	409000	409000	409000
4415	Special Education	3622000	2890000	3379000	3413000	3447000
4420	Kindergarten Education	4234000	4984000	5945000	6108000	6049000
4425	Primary Education	456412000	503674000	531953000	538716000	549668000
4430	Secondary Education	62308000	63204000	78148000	79872000	80726000
4435	Literacy Elimination and Adult Education	217000	240000	240000	240000	240000
	Total	564386000	600932000	648838000	658065000	670395000

Estimated Allocations For Child distributed according to Programs for the Years 2020 - 2024

	Program	2020	2021	2022	2023	2024
4401	Administration and Support Services	56700279	33512000	38746000	39054000	39816000
4405	Vocational Education	29029227	23991000	25676000	26469000	26887000
4410	Social, Sports and Educational Activities	1234047	1369000	1749000	1749000	1749000
4415	Special Education	4894286	3981000	4801000	4847000	4893000
4420	Kindergarten Education	4780842	6245000	7578000	7840000	7642000
4425	Primary Education	769808937	847485000	900034000	911181000	930999000
4430	Secondary Education	119232424	122751000	152457000	155779000	157370000
	Total	985680042	1039334000	1131041000	1146919000	1169356000

4401 Administration and Support Services Program

Objective of the program:

The program aims to improve the administrative capacities in the Ministry's headquarters and education directorates and improve programs and projects management efficiency.

The strategic objective related to the program:

To provide, develop and sustain qualified human resources for the educational system.

Directorates associated with the program:

This program is connected with the administrative units in the Ministry's headquarter a total of (21) units and the directorates of education a total of (42) directorates

Services provided by the program:

- Provide support to the Ministry's various activities and projects.

Staff working in the program:

The program is implemented through a functional staff in 2021 estimated with (2559) staff, including (1550) males and (1009) females .

	Key Performance Indicators for Program										
Performance Measurement Indicator		Base	Value	Actual value	Target Value	Preliminary Self Evaluation	•	Γarget Va	alue		
		Year		2020	2021	2021	2022	2023	2024		
1	Percentage of qualified and efficient educational leaderships	2018	%51	%55	%60	%60	%65	%70	%80		

	Appropriations Of Adm	ninistration and Su	innort Services Progr	ram as Per Activities	and Projects	'	(In JDs)
	Appropriations of Aun						,
		Actual	Estimated	Re-estimated	Estimated	Ind	licative
	Activities and Projects	2020	2021	2021	2022	2023	2024
Current	Expenditures	55,893,730	30,302,000	30,302,000	33,760,000	33,969,000	34,231,000
601	Administrative and Support Services	55,893,730	30,302,000	30,302,000	33,760,000	33,969,000	34,231,000
Capital I	Expenditures	806,549	4,210,000	3,210,000	4,986,000	5,085,000	5,585,000
001	Sustaining and Operating Educational Services	164,583	250,000	250,000	726,000	375,000	375,000
007	Development of the Educational Information Management System	42,204	110,000	110,000	110,000	110,000	110,000
010	National Center for Curriculum Development	0	1,200,000	1,200,000	2,000,000	2,200,000	1,200,000
011	Training and developing the teachers	0	2,000,000	1,000,000	2,000,000	2,000,000	2,000,000
701	Establishing buildings for Education Directorates in Mafraq governorate	599,762	650,000	650,000	150,000	300,000	1,100,000
703	Establishing building for Education Directorate of Russayfah district / Zarqa Governorate	0	0	0	0	100,000	800,000
	Program / Treasury	806,549	4,210,000	3,210,000	4,986,000	5,085,000	5,585,000
	Total Program	56,700,279	34,512,000	33,512,000	38,746,000	39,054,000	39,816,000

4405 Vocational Education Program

Objective of the program:

Training educational environment appropriate for vocational education and in line with the labor market requirements

The strategic objective related to the program:

To improve access to vocational education and improve its quality

Directorates associated with the program:

This program is affiliated with vocational education and production management.

Services provided by the program:

- 1- Train the teachers of vocational education (industrial/ agricultural/ hospitality and tourism/ household economy/ vocational education) to face the technological and industrial developments.
- 2- Produce laboratory devices and tools for school laboratories.
- 3- Produce means used to protect child from abuse for the first three classes.
- 4- Insure the life of vocational education students and teachers against work accidents and injuries.
- 5- Furnish and equip the buildings and facilities of vocational education.
- 6- Maintain school buildings of vocational education.
- 7- Establish school additions for vocational education.

Staff working in the program:

The program is implemented through a functional staff in 2021 estimated with (2320) staff, including (1105) males and (1215) females .

	Key Performance Indicators for Program										
Performance Measurement Indicator			Value	Actual value	Target Value	Preliminary Self Evaluation	Target Value				
		Year		2020	2021	2021	2022	2023	2024		
1	Percentage of students enrolled in vocational education	2018	%13.1	%16	%18	%18	%20	%22	%24		
2	Number of workshops equipped with modern machines	2018	353	473	480	480	490	495	499		

Appropriations of vocational Education Program as Fer Activities and Projects.												
		Actual	Estimated	Re-estimated	Estimated	Ind	icative					
	Activities and Projects	2020	2021	2021	2022	2023	2024					
Current I	Expenditures	28,217,611	21,880,000	21,880,000	23,721,000	24,564,000	24,882,000					
601	Teaching vocational education students	28,217,611	21,880,000	21,880,000	23,721,000	24,564,000	24,882,000					
Capital E	xpenditures	811,616	2,186,000	2,111,000	1,955,000	1,905,000	2,005,000					
001	Vocational Education Program Administration Project	180,450	906,000	906,000	905,000	905,000	905,000					
002	Additions to Vocational Education Schools Buildings	481,166	1,230,000	1,155,000	1,000,000	950,000	950,000					
703	Establishing vocational school and its facilities in Southern Aghwar / Karak governorate	0	0	0	0	50,000	150,000					
704	Establishing schools and classroon additions for vocational education in the Capital Governorate		50,000	50,000	50,000	0	0					
	Program / Treasury	811,616	2,186,000	2,111,000	1,955,000	1,905,000	2,005,000					
	Total Program	29,029,227	24,066,000	23,991,000	25,676,000	26,469,000	26,887,000					

4410 Social, Sports and Educational Activities Program

Objective of the program:

Enhance the actual participation of students in the programs and activities in order to instil in them the spirit of citizenship and allegiance.

The strategic objective related to the program :

To improve the quality of education to contributes to preparing the good, productive and belonging citizen.

Directorates associated with the program :

Educational Activities Department

Services provided by the program :

- 1- Establish gyms in the various areas of the Kingdom.
- 2- Organize the physical fitness project (King Abdullah II Award for Physical Fitness Award).
- 3- Organize festivals for national and folklore songs.
- 4- Conduct student parliaments and student dialogue clubs and conferences.
- 5- Condcut training courses for male and female scout leaders and guides in addition to set up scout camps.
- 6- Condcut summer clubs and voluntary work camps.
- 7- Conduct school journeys to the National Children's Museum.

Staff working in the program:

The program is implemented through the staff working in the Ministry's headquarters and the activities sections in the Directorates of Education.

	Key Performance Indicators for Program											
	Performance Measurement Indicator		Value	Actual value	Target Value	Preliminary Self Evaluation	•	Target Va	alue			
		Year		2020	2021	2021	2022	2023	2024			
1	Number of sporting events	2018	1	1	1	1	1	1	1			
2	Number of scout camps	2018	7	7	7	7	7	7	7			
3	Number of teachers' clubs	2018	13	13	14	14	14	14	14			
4	Percentage of students participating in King Abdullah II Award for Physical Fitness, ages 9 -17	2018	%83	%85	%86	%86	%87	%88	%90			

Appropriations Of Social, Sports and Educational Activities Program as Per Activities and Projects.

					•		•
	Aut term and Brothage	Actual	Estimated	Re-estimated	Estimated	Inc	dicative
	Activities and Projects	2020	2021	2021	2022	2023	2024
urrent	Expenditures	469,188	849,000	849,000	879,000	879,000	879,000
601	Organizing sports tournaments, and national festivals and celebrations	142,850	238,000	238,000	250,000	250,000	250,000
602	Organizing cultural and artistic activities	54,605	120,000	120,000	120,000	120,000	120,000
603	Organizing summer clubs activities	15,063	30,000	30,000	30,000	30,000	30,000
604	Supporting educational events	256,670	461,000	461,000	479,000	479,000	479,000
apital E	Expenditures	764,859	850,000	520,000	870,000	870,000	870,000
001	Social, Sport and Educational Activities Program Administration Project	0	100,000	70,000	120,000	120,000	120,000
005	King Abdullah II Award for Physical Fitness	665,393	600,000	300,000	600,000	600,000	600,000
012	Al Hussein Camps for Voluntary Work	0	150,000	150,000	150,000	150,000	150,000
701	Establishing The teachers' club / Jerash governorate	99,466	0	0	0	0	0
	Program / Treasury	764,859	850,000	520,000	870,000	870,000	870,000
	Total Program	1,234,047	1,699,000	1,369,000	1,749,000	1,749,000	1,749,000

4415 Special Education Program

Objective of the program:

Increase the available opportunities for students with special needs

The strategic objective related to the program:

To strengthen an education system that creates innovation and excellence for effective educational policies that contribute to achieving the priority goals of the education sector in Jordan.

Directorates associated with the program:

General Education and Students Affairs Department

Services provided by the program:

- 1- Provide educational diagnosis services for distinguished students and those with disabilities.
- 2- Secure transportation for students with disabilities and high achievers.
- 3- Integrate students with disabilities in the regular schools.

Program / Treasury

Total Program

765

4,894,286

- 4- Train and qualify the staff working in the field of special education.
- 5- Establish schools and educational institutions which provide special education programs.
- 6- Develop the educational legislation in the field of special education.
- 7- Develop the school books for blind students using Braille manner.
- 8- Sustain work with student's programs and services with disabilities and distinguished students.

Staff working in the program:

The program is implemented through a functional staff in 2021 estimated with (305) staff, including (80) males and (225) females .

	Key Performance Indicators for Program										
	Performance Measurement Indicator		Value	Actual value	Target Value	Preliminary Self Evaluation		Target Va	alue		
		Year		2020	2021	2021	2022	2023	2024		
1	Number of King Abdullah II schools for excellence	2018	11	13	13	13	13	13	13		
2	Number of learning difficulties sources rooms (special education)	2018	885	905	1056	1056	1150	1175	1190		

Appropriations Of Special Education Program as Per Activities and Projects.

205,000

3,981,000

Actual Re-estimated **Estimated** Indicative Estimated **Activities and Projects** 2020 2021 2021 2022 2023 2024 Current Expenditures 4,893,521 3,776,000 3,776,000 4,156,000 4,202,000 4,248,000 Taking care of talented students and 4,893,521 3,776,000 3,776,000 4,156,000 4,202,000 4,248,000 students with special needs 205,000 205,000 645,000 645,000 645,000 Capital Expenditures 765 Special Education Program 765 205,000 205,000 645,000 645,000 645,000 Administration Project

205,000

3,981,000

645,000

4,801,000

645,000

4,847,000

(In JDs)

645,000 4,893,000

4420 Kindergarten Education Program

Objective of the program:

Increase the overall percentages of enrollment in kindergartens especially in the rural and poor areas (least growth and most needy).

The strategic objective related to the program:

To increase children's access to quality education in early childhood, and increasing their willingness to learn for life.

Directorates associated with the program:

General Education and Students Affairs Department

Services provided by the program:

- 1- Train the female teachers of kindergartens on the interactive national curriculum and program of work with young children in addition to other training programs.
- 2- Equip government kindergartens with the necessary furniture and supplies.
- 3- Hold awareness courses to target categories in parental awareness programs.
- 4- Involve the parents of children as volunteers inside the classrooms to implement some activities.
- 5- Provide the required food to children in public kindergartens
- 6- Establish kindergartens rooms all over the areas of the Kingdom.
- 7- Supply the kindergartens with books, toys and stationery necessary for children.

Staff working in the program:

The program is implemented through a functional staff in 2021 estimated with (1855) staff, including (0) males and (1855) females.

	Key Performance Indicators for Program										
	Performance Measurement Indicator		Value	Actual value	Target Value	Preliminary Self Evaluation	-	Target Va	alue		
		Year		2020	2021	2021	2022	2023	2024		
1	Number of equipped kindergarten rooms	2018	1652	1842	2040	2040	2240	2440	2645		
2	Percentage of total pre-school education enrollment in the rural and poor areas	2018	%59.9	%65.5	%67	%67	%70	%72	%75		
3	Number of students benefiting from the school nutrition project	2018	10000	10000	11000	11000	12000	13000	14000		

Appropriations Of Kindergarten Education Program as Per Activities and Projects.

Actual Estimated Re-estimated Estimated Indicative

	Activities and Projects	Actual	Estimated	Re-estimated	Estimated	Inc	dicative
	Activities and Projects	2020	2021	2021	2022	2023	2024
Current	Expenditures	3,749,250	3,865,000	3,865,000	4,496,000	4,572,000	4,637,000
601	Teaching the students of KG	3,749,250	3,865,000	3,865,000 4,496,000		4,572,000	4,637,000
Capital E	Expenditures	1,031,592	3,005,000	2,380,000	3,082,000	3,268,000	3,005,000
001	Kindergarten Education Program Administration Project	15,549	380,000	380,000	460,000	460,000	460,000
002	Classrooms additions to kindergartens	1,016,043	2,625,000	2,000,000	2,300,000	2,300,000	2,300,000
701	Classrooms additions to kindergarten in Irbid governorate	0	0	0	50,000	60,000	65,000
702	Classrooms additions to kindergarten in Mafraq governorate	0	0	0	50,000	100,000	0
706	Classrooms additions to classrooms in Ma'an Governorate	0	0	0	150,000	300,000	180,000
707	Establishment and classrooms additions to kindergartens in Aqaba Governorate	0	0	0	72,000	48,000	0
	Program / Treasury	1,031,592	3,005,000	2,380,000	3,082,000	3,268,000	3,005,000
	Total Program	4,780,842	6,870,000	6,245,000	7,578,000	7,840,000	7,642,000

Primary Education Program 4425

Objective of the program:

Expand the opportunities of overall enrollment in the basic education and seek to circulate it and eliminate discrepancies in the available education opportunities.

The strategic objective related to the program:

To ensure access and equity for students of both gender.

Directorates associated with the program:

General Education and Students Affairs Department

Services provided by the program:

- 1- Addition of classrooms to the existing schools to help solve the problem of overcrowding in schools and to cancel the double-shift system.
- 2- Programs to strengthen lower performing students in Arabic Language and mathematics.
- 3- Improve the health and nutrition condition for public schools students in the poor areas.
- 4- Print the textbooks for the basic education students.
- 5- Construct teachers housing for teachers in the remote areas.
- 6- Construct modern school buildings.
- 7- Maintain and repair the buildings of basic education schools.
- 8- Royal decree of scholarships.

Staff working in the program:

019

Printing textbooks

0

The program is implemented through a functional staff in 2021 estimated with (84650) staff, including (33650) males and (51000) females.

	Key Performance Indicators for Program											
	Performance Measurement Indicator				Value	Actual value	Target Value	0		Γarget Va	t Value	
		Year		2020	2021	2021	2022	2023	2024			
1	Percentage of primary education dropout	2018	%0.25	%0.25	%0.35	%0.35	%0.30	%0.25	%0.21			
2	Percentage of students in the two shift-schools	2018	%30	%30	%29	%29	%28	%28	%28			
3	Number of students included in the school nutrition program	2018	350000	400000	450000	450000	460000	460000	460000			
4	Percentage of students in the leased buildings	2018	%11.5	%11.2	%10.5	%10.5	%10	%10	%10			

	Appropriation	ns Of Primary Educ	ation Program as Po	er Activities and Proje	ects.		(In JD:
		Actual	Estimated	Re-estimated	Estimated	Ind	icative
	Activities and Projects	2020	2021	2021	2022	2023	2024
Current	Expenditures	727,703,708	810,433,000	810,433,000	838,122,000	850,224,000	863,040,000
601	Teaching the students of primary education phase	711,036,898	791,208,000	791,208,000	824,702,000	836,804,000	849,620,000
602	Scientific scholarships and cultural relations	674,109	1,430,000	1,430,000	1,120,000	1,120,000	1,120,000
603	Printing school textbooks	7,878,694	9,000,000	9,000,000	0	0	0
604	Additional education	5,985,968	6,000,000	6,000,000	9,000,000	9,000,000	9,000,000
607	School Nutrition	2,128,039	2,795,000	2,795,000	3,300,000	3,300,000	3,300,000
Capital E	Expenditures	42,105,229	44,461,000	37,052,000	61,937,000	60,957,000	67,959,000
001	Primary Education Program Administration Project	5,788,888	5,600,000	4,000,000	5,795,000	1,100,000	1,100,000
002	Constructing and adding classrooms to primary education	1,283,769	2,000,000	2,000,000	3,550,000	3,000,000	2,000,000
004	Maintenance and repairs for the primary education buildings	270,127	350,000	350,000	850,150	700,000	700,000
800	Equipping and furnishing school buildings	915,142	1,200,000	1,200,000	1,254,000	1,250,000	1,250,000
010	Construction of 60 schools	119,811	0	0	0	0	0
011	Development of the Directorate and school	2,204,935	2,205,000	2,205,000	2,205,000	600,000	600,000
013	Establishing schools buildings/ Cities and Villages Development Bank	2,474,877	4,500,000	4,500,000	4,000,000	1,500,000	1,000,000
014	National Program for the Training of School Students		700,000	500,000	700,000	800,000	800,000
015	Construction of 25 primary schools	229,876	250,000	250,000	250,000	250,000	0
016	Establishing schools for primary education / Outcomes of Mecca summit / Kuwaiti loan	552,880	5,000,000	1,000,000	7,000,000	8,000,000	8,000,000
017	Maintenance of schools in the Southern Jordan Valley District	50,000	100,000	100,000	150,000	150,000	150,000
018	Purchase lands to establish the Shqira Primary School	0	75,000	75,000	0	0	0
040	British to the state		Α	^	44 000 000	44 000 000	44 =00 000

0

11,000,000

11,000,000

11,700,000

	Appropriation	s Of Primary Edu	cation Program as Pe	er Activities and Proje	ects.		(In J
		Actual	Estimated	Re-estimated	Estimated	Ind	licative
	Activities and Projects	2020	2021	2021	2022	2023	2024
oital I	Expenditures	42,105,229	44,461,000	37,052,000	61,937,000	60,957,000	67,959,000
020	Establishing school buildings for the basic education /Saudi Fund for	0	0	0	5,000,000	7,000,000	11,000,000
704	Development loan		000 000	200 000		0=0.000	
701	Establishing schools for primary education in Irbid governorate	814,388	230,000	230,000	255,000	270,000	290,000
702	Classrooms additions to primary	124,000	475,000	475,000	322,000	430,000	330,000
703	education in Irbid governorate Maintenance of a number of Qasbah	100 810	612,000	612,000	0	0	0
	schools in Irbid Governorate	•					
704	Establishing various school facilities for primary education in Irbid Governorate	148,882	0	0	0	0	0
705	Establishing schools for primary	622,067	1,095,000	900,000	250,000	250,000	350,000
706	education in Mafraq governorate Classrooms additions to primary	289,920	170,000	170,000	1,095,000	555,000	0
	education in Mafraq governorate	•					
707	Establishing schools for primary education in Jerash governorate	149,641	350,000	350,000	230,000	700,000	500,000
708	Classrooms additions to primary	257,714	150,000	150,000	160,000	87,000	245,000
709	education in Jerash governorate Maintenance of a number of schools	0	240,000	240,000	0	0	0
	/ Jerash Governorate						
710	Establishing schools for primary education in Ajloun governorate	699,719	500,000	400,000	660,000	960,000	1,005,000
711	Classrooms additions to primary	297,174	315,000	315,000	192,000	550,000	1,060,000
712	education in Ajloun governorate Establishing schools for primary	4,302,693	1,700,000	1,700,000	2,575,000	2,800,000	2,400,000
	education in the Capital governorate	4,302,693	1,700,000	1,700,000	2,575,000		
713	Classrooms additions to primary	1,884,476	780,000	780,000	490,000	340,000	840,000
714	education in the Capital governorate Maintenance and repairs for primary	589,897	750,000	750,000	1,030,000	970,000	970,000
715	education schools in the capital governorate	E60 007	0	0	0	0	0
	Establishing and maintaining various school facilities in the Capita governorate						
716	Establishing schools for primary education in Balqa' governorate	1,287,160	437,500	437,500	300,000	325,000	350,000
717	Classrooms additions to primary	1,030,666	504,500	504,500	50,000	50,000	50,000
718	education in Balqa' governorate Maintenance and repairs for primary education schools in Balqa'	801,901	825,000	825,000	515,000	600,000	685,000
719	governorate Establishing various school	218,636	45,000	45,000	0	0	0
720	facilities in Balqa' governorate		600,000		750,000	4 450 000	0.450.000
120	Establishing schools for primary education in Zarqa governorate	1,499,381	800,000	600,000	750,000	1,450,000	2,450,000
721	Classrooms additions to primary	0	780,000	780,000	1,250,000	1,690,000	1,450,000
722	education in Zarqa governorate Maintenance and repairs for primary	599.150	150,000	150,000	590,000	610,000	250,000
	education schools in Zarqa governorate	•			,		
723	Establishing schools for primary education in Ma'daba governorate	1,067,350	795,000	795,000	812,000	1,100,000	1,400,000
724	Classrooms additions to primary	312,311	100,000	100,000	191,000	450,000	600,000
725	education in Ma'daba governorate Maintenance and repairs for primary	89 719	0	0	0	195,000	125,000
0	education schools in Ma'daba	00,7 10				100,000	120,000
726	governorate Establishing schools for primary	0	160,000	160,000	175,000	450,000	1,070,000
	education in Karak governorate	U					
727	Classrooms additions to primary	0	400,000	400,000	130,000	240,000	500,000
728	education in Karak governorate Establishing schools for primary	349,782	1,450,000	1,450,000	1,150,000	1,202,000	1,724,000
729	education in Ma'an governorate		550,000	550,000	920,000	960,000	
	Classrooms additions to primary education in Ma'an governorate	239,979					725,000
730	Maintenance and repairs for	459,793	319,000	319,000	297,850	395,000	200,000
731	schools in Ma'an governorate Establishing schools for primary	3,000,000	1,805,000	1,805,000	507,000	1,070,000	1,080,000
732	education in Tafileh governorate Classrooms additions to primary	0	0	0	152,000	195,000	195,000
	education in Tafileh governorate						
733	Maintenance and repairs for primary education schools in Tafileh governorate	194,841	174,000	174,000	200,000	270,000	275,000
734	Establishing various school	50,000	0	0	40,000	145,000	205,000
	facilities in Tafileh governorate		0.000.000	0.000.000			
735	Establishing schools for primary education in Aqaba governorate	3,086,369	3,002,000	2,000,000	3,010,000	3,050,000	2,610,000

4425											
	Appropriation	s Of Primary Educa	ation Program as Pe	er Activities and Proje	ects.		(In JDs)				
		Actual	Estimated	Re-estimated	Estimated	Indi	cative				
	Activities and Projects	2020	2021	2021	2022	2023	2024				
Canital F	Expenditures	42,105,229	44,461,000	37,052,000	61,937,000	60,957,000	67,959,000				
736	Classrooms additions to primary	998.784	120,000	120,000	01,337,000	60,000	100.000				
730	education in Agaba governorate	990,70 4	120,000	120,000	0	80,000	100,000				
737	Maintenance of various school facilities in Agaba governorate	198,355	440,000	300,000	271,000	200,000	1,010,000				
738	Maintain and repair elementary schools in Mafraq governorate	0	0	0	450,000	500,000	500,000				
740	Purchase lands to build schools in Mafraq governorate	6,049	0	0	190,000	100,000	300,000				
741	Purchase lands to establish schools in Jerash governorate	0	400,000	400,000	120,000	0	0				
742	Maintain and repair schools in Ajloun governorate	249,813	150,000	150,000	278,000	270,000	350,000				
743	Establishing various school facilities in Ajloun governorate	0	330,000	330,000	0	0	0				
744	Establish and maintain school facilities in Al-Karak governorate	250,092	305,000	305,000	40,000	420,000	600,000				
745	Purchase lands to build schools in Karak governorate	0	230,000	230,000	0	290,000	50,000				
746	Establishing various school facilities in Ma'an governorate	0	0	0	3,000	212,000	465,000				
747	Maintain school buildings in Irbid	542,820	270,000	270,000	320,000	725,000	1,850,000				
748	General maintenance for schools in Jerash governorate	172,011	0	0	0	0	0				
749	Maintenance and reforms of schools in Mafraq governorate	341,052	630,000	500,000	0	0	0				
751	Purchase lands to establish schools in Ma'an Governorate	0	142,000	100,000	82,000	121,000	100,000				
752	Establishing, maintaining and reforming the facilities in Jerash governorate	0	0	0	130,000	350,000	400,000				
	Program / Treasury	42,105,229	37,131,000	34,272,000	51,097,000	47,007,000	49,909,000				
	Program / Loans	0	7,330,000	2,780,000	10,840,000	13,950,000	18,050,000				
	Total Program	769,808,937	854,894,000	847,485,000	900,059,000	911,181,000	930,999,000				

4430 Secondary Education Program

Objective of the program:

The program aims to expand the opportunities for obtaining secondary education and improve its outputs to enable the student to expand life and vocational choices and achieve the effective participation in society change and development.

The strategic objective related to the program:

To ensure access and equity for students of both gender.

Directorates associated with the program:

General Education and Students Affairs Department/ Examinations Department

Services provided by the program:

- 1- Add classrooms to the secondary schools to solve the problem of overcrowding in schools, technologies rooms and computer rooms.
- 2- Hold the general secondary examination for summer and winter sessions.
- 3- Implement e-examinations project.
- 4- Participate in Queen Rania Award for Excellence (distinguished teacher and principal).
- 5- Maintain and repair the buildings of secondary education schools.

Staff working in the program:

The program is implemented through a functional staff in 2021 estimated with (17625) staff, including (8300) males and (9325) females.

	Key Performance Indicators for Program										
	Performance Measurement Indicator		Value	Actual value	Target Value	Preliminary Self Evaluation	-	Γarget Va	lue		
		Year		2020	2021	2021	2022	2023	2024		
1	Percentage of regular students who passed the General	2018	%45	%60	%60	%60	%65	%65	%67		
	Secondary School Examination										
2	Percentage of students in the leased buildings	2018	%0.17	%0.17	%0.25	%0.25	%0.24	%0.23	%0.23		
3	Percentage of total enrollment in the secondary education	2018	%75.4	%83	%86	%86	%89	%90	%93		

Appropriations Of Secondary Education Program as Per Activities and Projects.

		Actual	Estimated	Re-estimated	Estimated	Indicative		
	Activities and Projects	2020	2021	2021	2022	2023	2024	
Current	Expenditures	104,478,755	91,844,000	91,844,000	107,907,000	109,802,000	111,098,000	
601	Teaching the students of secondary education phase	90,339,865	74,582,000	74,582,000	85,697,000	86,792,000	87,888,000	
602	General Secondary Examination	11,139,054	14,262,000	14,262,000	17,210,000	18,010,000	18,210,000	
603	Additional education	2,999,836	3,000,000	3,000,000	5,000,000	5,000,000	5,000,000	
apital E	Expenditures	14,753,669	43,112,000	30,907,000	44,525,000	45,977,000	46,272,000	
001	Secondary Education Program Administration Project	gram 31,286 355,000 250,000		250,000	365,000	365,000	365,000	
002	Constructions and classrooms additions to secondary education	398,522	414,000	414,000	400,000	400,000	400,000	
005	Queen Rania Award for Excellence for Distinguished Teacher	800,000	800,000	800,000	800,000	800,000	800,000	
007	Maintenance and repairs for the secondary education buildings	159,049	500,000	500,000	680,000	500,000	500,000	
800	Development of schools e-linkage	52,852	1,000,000	500,000	1,000,000	900,000	900,000	
010	Queen Rania Teacher Academy	4,547,219	0	0	0	0	0	
011	Electronic protection system and communication devices	950,000	1,500,000	950,000	950,000	950,000	950,000	
012	National Strategy for Human Resources Development	24,955	700,000	350,000	600,000	600,000	600,000	
013	Establishing secondary schools / Outcomes of Mecca summit / Kuwaiti Ioan	66,000	4,000,000	1,000,000	4,000,000	4,000,000	3,000,000	
014	Establishing a multi-purpose hall for the Majara Secondary School for Girls	0	75,000	75,000	0	0	0	
015	Infrastructure for purchasing the distance learning devices	0	10,000,000	3,000,000	7,000,000	8,000,000	8,000,000	
016	Royal benefaction (makruma) to teachers' children	0	14,700,000	14,700,000	18,500,000	18,000,000	18,000,000	
017	Establish school buildings for the secondary education / The Saudi Development Fund Loan	0	0	0	3,000,000	4,000,000	5,000,000	
701	Establishing schools for secondary education in Irbid governorate	40,000	0	0	20,000	10,000	0	
702	Classrooms additions to secondary education in Irbid governorate	,	0	0	190,000	145,000	70,000	
703	Establishing various school facilities for secondary education in Irbid Governorate	80,000	138,000	138,000	237,000	30,000	0	

4430	Secondary Education Progra		rection Broarem so I	Per Activities and Pro	looto		(In JD
	Appropriations						•
		Actual	Estimated	Re-estimated	Estimated	Ind	icative
	Activities and Projects	2020	2021	2021	2022	2023	2024
apital E	Expenditures	14,753,669	43,112,000	30,907,000	44,525,000	45,977,000	46,272,000
704	Classrooms additions to secondary education in Mafraq governorate	425,845	485,000	485,000	385,000	215,000	0
705	Classrooms additions to secondary education in Jerash governorate	228,801	650,000	650,000	650,000	800,000	792,000
706	Classrooms additions to secondary education in Ajloun governorate		470,000	470,000	645,000	660,000	570,000
707	Establishing schools for secondary education in the Capital governorate	*	1,925,000	1,300,000	525,000	400,000	550,000
708	Classrooms additions to secondary education in the Capital governorate	' '	935,000	935,000	1,275,000	450,000	550,000
709	Maintenance and repairs for secondary education schools in the capital governorate	880,942	575,000	500,000	700,000	870,000	1,370,000
712	Classrooms additions to secondary education in Balqa' governorate		849,000	849,000	540,000	670,000	750,000
714	Classrooms additions to secondary education in Zarqa governorate		600,000	600,000	500,000	200,000	0
716	Classrooms additions to secondary education in Ma'daba governorate		279,000	279,000	150,000	730,000	630,000
718	Establishing schools for secondary education in Karak governorate	_	0	0	10,000	340,000	550,000
719	Classrooms additions to secondary education in Karak governorate		150,000	150,000	100,000	0	0
720	Classrooms additions to secondary education in Ma'an governorate		232,000	232,000	125,000	160,000	0
721 722	Establishing Aruim Secondary School for Boys / Tafileh Governorate		240,000	240,000 70,000	0	0	0
723	Classrooms additions to secondary education in Aqaba governorate		70,000		238,000	172,000	0
724	Establishing schools for secondary education in Ajloun governorate Establishing various school	292,391	35,000	200,000 35,000	320,000	370,000	500,000
725	facilities in Ajloun governorate Establishing schools for secondary		280,000	280,000	195,000	230,000	275,000
726	education in Balqa' governorate Establishing schools for secondary	455,587	400,000	400,000	285,000	300,000	0
727	education in Ma'an governorate Establishing various school	0	80,000	80,000	40,000	410,000	650,000
728	facilities in Ma'an governorate Establishing various school	0	150,000	150,000	0	0	0
729	facilities in Tafila governorate Establishing schools for secondary		25,000	25,000	10,000	0	0
730	education in Jerash Governorate Establishing schools for secondary		210,000	210,000	0	0	0
731	education in Aqaba governorate Establishing schools for secondary		90,000	90,000	90,000	300,000	500,000
	education in Ma'daba governorate Program / Treasury	14,753,669	38,272,000	29,692,000	38,205,000	38,612,000	38,897,000
	Program / Loans	0	4,840,000	1,215,000	6,320,000	7,365,000	7,375,000
	Total Program	119,232,424	134,956,000	122,751,000	152,432,000	155,779,000	157,370,00
	- Otal i rogium		,	,. 0 .,000	. 52, .52,000	100,170,000	, , ,

4435 Literacy Elimination and Adult Education Program

Objective of the program:

The program aims to develop school programs and curricula and human resources to eliminate illiteracy gradually

The strategic objective related to the program :

To absorb all age groups in education for all residents of the Hashemite Kingdom of Jordan.

Directorates associated with the program:

General Education and Students Affairs Department

Services provided by the program:

- 1- Open literacy centers.
- 2- Equip and furnish centers to enhance the culture of dropouts.
- 3- Hold celebrations indicating the importance of fighting and eliminating illiteracy.
- 4- Open classrooms for rehabilitation and reform centers.

Staff working in the program:

This program is implemented through employees who are paid financial bonuses specified by teaching the elderly and illiterate bylaw No. (81) of 2005.

	Key Performance Indicators for Program										
	Performance Measurement Indicator		Value	Actual value	Target Value	Preliminary Self Evaluation	•	Target Va	llue		
				2020	2021	2021	2022	2023	2024		
1	Number of enrolled persons in literacy centers	2018	1500	1500	2292	1721	2300	2315	2340		
2	Number of literacy centers	2018	150	150	185	147	168	170	175		
3	Number of enrolled students in program of enhancing the school dropouts culture	2018	1000	500	500	500	500	500	500		

Appropriations Of Literacy Elimination and Adult Education Program as Per Activities and Projects.

	•••	•	_		•		` ,
		Actual	Estimated	Re-estimated	Estimated	Indi	cative
	Activities and Projects	2020	2021	2021	2022	2023	2024
Current E	Current Expenditures		510,000	510,000	510,000	510,000	510,000
601	Teaching the elderly and illiteracy	462,762	510,000	510,000	510,000	510,000	510,000
Capital E	xpenditures	0	0	0	0	0	0
Program / Treasury		0	0	0	0	0	0
	Total Program	462,762	510,000	510,000	510,000	510,000	510,000

Capital Expenditures Distributed According to Governorates

	•			,
		Estimated	Indicative	Indicative
	Governorate	2022	2023	2024
21	Irbid Governorate	1,394,000	1,670,000	2,605,000
22	Mafraq Governorate	2,570,000	2,020,000	2,250,000
23	Jerash Governorate	1,300,000	1,937,000	1,937,000
24	Ajloun Governorate	2,095,000	2,810,000	3,485,000
31	The Capital Governorate	6,645,000	5,830,000	6,680,000
32	Balqa' Governorate	1,600,000	1,875,000	2,110,000
33	Zarqa Governorate	3,090,000	4,050,000	4,950,000
34	Ma'daba Governorate	1,243,000	2,775,000	3,255,000
41	Karak Governorate	455,000	1,790,000	2,920,000
42	Ma'an Governorate	3,052,850	4,060,000	4,044,000
43	Tafileh Governorate	899,000	1,680,000	1,755,000
44	Aqaba Governorate	3,591,000	3,530,000	3,720,000
	Total	27,934,850	34,027,000	39,711,000

Chapter: 2501 Ministry of Education

Gurre	III AC	tivities Appropriations According to Pro						
			Actual	Estimated	Re-estimated	Estimated	Indicative	Indicative
Prog.		Activites	2020	2021	2021	2022	2023	2024
4401	601	Administrative and Support Services	55893730	30302000	30302000	33760000	33969000	34231000
		Total of Program	55893730	30302000	30302000	33760000	33969000	34231000
4420	601	Teaching the students of KG	3749250	3865000	3865000	4496000	4572000	4637000
		Total of Program	3749250	3865000	3865000	4496000	4572000	4637000
4425	601	Teaching the students of primary education phase	711036898	791208000	791208000	824702000	836804000	849620000
	602	Scientific scholarships and cultural relations	674109	1430000	1430000	1120000	1120000	1120000
	603	Printing school textbooks	7878694	9000000	9000000	0	0	0
	604	Additional education	5985968	6000000	6000000	9000000	9000000	9000000
	607	School Nutrition	2128039	2795000	2795000	3300000	3300000	3300000
		Total of Program	727703708	810433000	810433000	838122000	850224000	863040000
4430	601	Teaching the students of secondary education phase	90339865	74582000	74582000	85697000	86792000	87888000
	602	General Secondary Examination	11139054	14262000	14262000	17210000	18010000	18210000
	603	Additional education	2999836	3000000	3000000	5000000	5000000	5000000
		Total of Program	104478755	91844000	91844000	107907000	109802000	111098000
4415	601	Taking care of talented students and students with special needs	4893521	3776000		4156000	4202000	4248000
		Total of Program		3776000	3776000	4156000	4202000	4248000
4435	601	Teaching the elderly and illiteracy	462762	510000	510000	510000	510000	510000
		Total of Program	462762	510000	510000	510000	510000	510000
4410	601	Organizing sports tournaments, and national festivals and celebrations	142850	238000	238000	250000	250000	250000
•	602	Organizing cultural and artistic activities	54605	120000	120000	120000	120000	120000
•	603	Organizing summer clubs activities	15063	30000	30000	30000	30000	30000
-	604	Supporting educational events	256670	461000	461000	479000	479000	479000
		Total of Program	469188	849000	849000	879000	879000	879000
4405	601	Teaching vocational education students	28217611	21880000	21880000	23721000	24564000	24882000
		Total of Program	28217611	21880000	21880000	23721000	24564000	24882000
		Total	925868525	963459000	963459000	1013551000	1028722000	104352500

			Actual	Estimated	Re-estimated	Estimated	Indicative	Indicative
Prog.		Projects	2020	2021	2021	2022	2023	2024
4401	001	Sustaining and Operating Educational Services	164583	250000	250000	726000	375000	375000
	007	Development of the Educational Information Management System	42204	110000	110000	110000	110000	110000
	010	National Center for Curriculum Development	0	1200000	1200000	2000000	2200000	1200000
	011	Training and developing the teachers	0	2000000	1000000	2000000	2000000	2000000
	701	Establishing buildings for Education Directorates in Mafraq governorate	599762	650000	650000	150000	300000	1100000
	703	Establishing building for Education Directorate of Russayfah district / Zarqa Governorate	0	0	0	0	100000	800000
		Total of Program	806549	4210000	3210000	4986000	5085000	5585000
4420	001	Kindergarten Education Program Administration Project	15549	380000	380000	460000	460000	460000
	002	Classrooms additions to kindergartens	1016043	2625000	2000000	2300000	2300000	2300000
	701	Classrooms additions to kindergarten in Irbid governorate	0	0	0	50000	60000	65000
	702	Classrooms additions to kindergarten in Mafraq governorate	0	0	0	50000	100000	0
-	706	Classrooms additions to classrooms in Ma'an Governorate	0	0	0	150000	300000	180000
	707	Establishment and classrooms additions to kindergartens in Aqaba Governorate	0	0	0	72000	48000	0
		Total of Program	1031592	3005000	2380000	3082000	3268000	3005000

Capita	al Pro	jects Appropriations According to Prog	ram					in JDS)
		,	Actual	Estimated	Re-estimate	Estimated	Indicative	Indicative
Prog.		Projects	2020	2021	2021	2022	2023	2024
4425	001	Primary Education Program Administration Project	5788888	5600000	4000000	5795000	1100000	1100000
	002	Constructing and adding classrooms to primary education	1283769	2000000	2000000	3550000	3000000	2000000
	004	Maintenance and repairs for the primary education	270127	350000	350000	850150	700000	700000
-	008	buildings Equipping and furnishing school buildings	915142	1200000	1200000	1254000	1250000	1250000
	010	Construction of 60 schools	119811	0	0	0	0	0
	011	•	2204935	2205000	2205000	2205000	600000	600000
	013	Establishing schools buildings/ Cities and Villages Development Bank	2474877	4500000	4500000	4000000	1500000	1000000
	014		219632	700000	500000	700000	800000	800000
-	015		229876	250000	250000	250000	250000	0
	016	Establishing schools for primary education / Outcomes of Mecca summit / Kuwaiti loan	552880	5000000	1000000	7000000	8000000	8000000
	017		50000	100000	100000	150000	150000	150000
	018		0	75000	75000	0	0	0
	019		0	0	0	11000000	11000000	11700000
	020	Establishing school buildings for the basic education /Saudi Fund for Development loan	0	0	0	5000000	7000000	11000000
-	701	Establishing schools for primary education in Irbid	814388	230000	230000	255000	270000	290000
-	702	governorate Classrooms additions to primary education in Irbid	124000	475000	475000	322000	430000	330000
	703	governorate Maintenance of a number of Qasbah schools in	199810	612000	612000	0	0	0
-	704		148882	0	0	0	0	0
	705		622067	1095000	900000	250000	250000	350000
	706	Mafraq governorate Classrooms additions to primary education in	289920	170000	170000	1095000	555000	0
	707	Mafraq governorate Establishing schools for primary education in	149641	350000	350000	230000	700000	500000
		Jerash governorate						
	708	Jerash governorate	257714	150000	150000	160000	87000	245000
	709	Maintenance of a number of schools / Jerash Governorate	0	240000	240000	0	0	0
	710		699719	500000	400000	660000	960000	1005000
-	711		297174	315000	315000	192000	550000	1060000
	712		4302693	1700000	1700000	2575000	2800000	2400000
-	713	Classrooms additions to primary education in the Capital governorate	1884476	780000	780000	490000	340000	840000
	714	Maintenance and repairs for primary education schools in the capital governorate	589897	750000	750000	1030000	970000	970000
	715		568897	0	0	0	0	0
	716	Establishing schools for primary education in	1287160	437500	437500	300000	325000	350000
	717	Balqa' governorate Classrooms additions to primary education in	1030666	504500	504500	50000	50000	50000
	718		801901	825000	825000	515000	600000	685000
-	719	schools in Balqa' governorate Establishing various school facilities in Balqa'	218636	45000	45000	0	0	0
-	720	governorate Establishing schools for primary education in Zarqa	1499381	600000	600000	750000	1450000	2450000
	721	governorate Classrooms additions to primary education in Zarqa	0	780000	780000	1250000	1690000	1450000
	722	governorate Maintenance and repairs for primary education	599150	150000	150000	590000	610000	250000
	723	schools in Zarqa governorate Establishing schools for primary education in	1067350	795000	795000	812000	1100000	1400000
		Ma'daba governorate						
	724	Classrooms additions to primary education in Ma'daba governorate	312311	100000	100000	191000	450000	600000

Prog. Projects 2021 2021 2022 2023 2024 2022 2024 2022 2024 2022 2024 2022 2023 2024 2022 2024 2022 2024 2022 2024 2022 2024 2022 2024 2022 2024 2022 2024 2022 2024 2022 2024 2022 2024 2022 2024 2022 2024 2022 2024 2022 2024 2022 2024 2022 2024 2022 2024 2022 2024 20	Capita	ıl Pro	jects Appropriations According to Prog	ram	_				
725 Maintenance and repairs for primary education S9719 0 0 0 195000 125000	Drog		Ducianta						Indicative
Schools in Mardaba governorate T26 Establishing schools for primary education in Karak D 160000 160000 175	Prog.		-						_
Total Tota	_		schools in Ma'daba governorate						
Table Tabl			governorate						
Table Tabl		727	governorate		400000	400000	130000	240000	500000
300 Maintenance and repairs for schools in Ma'an 459793 319000 319000 297850 395000 200000 30		728		349782	1450000	1450000	1150000	1202000	1724000
Table Tabl	-	729	· · ·	239979	550000	550000	920000	960000	725000
Table Tabl	_	730	Maintenance and repairs for schools in Ma'an	459793	319000	319000	297850	395000	200000
T32		731	Establishing schools for primary education in	3000000	1805000	1805000	507000	1070000	1080000
Table Tabl	_	732	Classrooms additions to primary education in	0	0	0	152000	195000	195000
T34	_	733	Maintenance and repairs for primary education	194841	174000	174000	200000	270000	275000
T35	_	734	Establishing various school facilities in Tafileh	50000	0	0	40000	145000	205000
T36	-	735	Establishing schools for primary education in	3086369	3002000	2000000	3010000	3050000	2610000
737 Maintenance of various school facilities in Aqaba governorate 738 Maintain and repair elementary schools in Mafraq governorate 740 Purchase lands to build schools in Mafraq governorate 741 Purchase lands to establish schools in Jerash governorate 742 Maintain and repair schools in Jerash governorate 743 Establishing various school facilities in Ajloun governorate 744 Establish and maintain school facilities in Al-Karak governorate 745 Purchase lands to build schools in Karak governorate 746 Establishing various school facilities in Ma'an governorate 747 Maintain school buildings in Irbid governorate 748 Establishing various school facilities in Ma'an governorate 749 Maintain school buildings in Irbid governorate 740 Establishing various school facilities in Ma'an governorate 745 Purchase lands to build schools in Karak governorate 746 Establishing various school facilities in Ma'an governorate 747 Maintain school buildings in Irbid governorate 748 General maintenance for schools in Jerash governorate 749 Maintenance and reforms of schools in Mafraq governorate 749 Maintenance and reforms of schools in Mafraq governorate 749 Maintenance and reforms of schools in Ma'an governorate 749 Purchase lands to establish schools in Ma'an governorate 751 Purchase lands to establish schools in Ma'an governorate 752 Establishing, maintaining and reforming the facilities in Jerash governorate 752 Establishing, maintaining and reforming the facilities in Jerash governorate 752 Establishing, maintaining and reforming the facilities in Jerash governorate 752 Establishing, maintaining and reforming the facilities in Jerash governorate 752 Establishing, maintaining and reforming the facilities in Jerash governorate 752 752 752 752 753	=	736	Classrooms additions to primary education in	998784	120000	120000	0	60000	100000
738 Maintain and repair elementary schools in Mafraq governorate 740 Purchase lands to build schools in Mafraq governorate 741 Purchase lands to establish schools in Jerash governorate 742 Maintain and repair schools in Ajloun governorate 743 Establishing various school facilities in Ajloun governorate 744 Establishing various school facilities in Ajloun governorate 745 Purchase lands to build schools in Karak governorate 746 Establishing various school facilities in Ma'an governorate 747 Maintain school buildings in Irbid governorate 748 General maintenance for schools in Jerash governorate 749 Maintenance and reforms of schools in Mafraq governorate 749 Maintenance and reforms of schools in Mafraq Governorate 740 Purchase lands to establish schools in Mafraq Governorate 749 Establishing warious school facilities in Ma'an governorate 749 Maintenance and reforms of schools in Mafraq Governorate 740 Maintenance and reforms of schools in Mafraq governorate 741 Maintenance and reforms of schools in Mafraq Governorate 749 Maintenance and reforms of schools in Mafraq Governorate 740 Maintenance and reforms of schools in Mafraq Governorate 740 Maintenance and reforms of schools in Mafraq Governorate 741 Maintenance and reforms of schools in Mafraq Governorate 740 Maintenance and reforms of schools in Mafraq Governorate 740 Maintenance and reforms of schools in Mafraq Governorate 740 Maintenance and reforms of schools in Mafraq Governorate 741 Maintenance and reforms of schools in Mafraq 341052 630000 500000 0 0 0 0 0 0	-	737	Maintenance of various school facilities in Aqaba	198355	440000	300000	271000	200000	1010000
T40	-	738	Maintain and repair elementary schools in Mafraq	0	0	0	450000	500000	500000
741 Purchase lands to establish schools in Jerash governorate 742 Maintain and repair schools in Ajloun governorate 249813 150000 150000 278000 270000 350000 743 Establishing various school facilities in Ajloun governorate 744 Establish and maintain school facilities in Al-Karak governorate 745 Purchase lands to build schools in Karak governorate 746 Establishing various school facilities in Ma'an governorate 747 Maintain school buildings in Irbid governorate 542820 270000 270000 320000 725000 1850000 748 General maintenance for schools in Jerash governorate 749 Maintanance and reforms of schools in Mafraq governorate 749 Maintenance and reforms of schools in Mafraq governorate 751 Purchase lands to establish schools in Ma'an governorate 752 Establishing, maintaining and reforming the facilities in Jerash governorate 752 Establishing, maintaining and reforming the facilities in Jerash governorate 753 Purchase governorate 754 Purchase governorate 755 Establishing, maintaining and reforming the facilities in Jerash governorate 755 Establishing, maintaining and reforming the facilities in Jerash governorate 750 75000 7500000 750000 7500000 7500	_	740	Purchase lands to build schools in Mafraq	6049	0	0	190000	100000	300000
T42 Maintain and repair schools in Ajloun governorate 249813 150000 150000 278000 270000 350000	_	741	Purchase lands to establish schools in Jerash	0	400000	400000	120000	0	0
Total Stablish and maintain school facilities in Al-Karak 250092 305000 305000 40000 420000 6000000 600000 6000000 6000000 6000000 6000000 6000000 6000000 6000000 6000000 6000000 6000000 6000000 6000000 60000000 60000000 600000000		742		249813	150000	150000	278000	270000	350000
744 Establish and maintain school facilities in Al-Karak governorate 250092 305000 305000 40000 420000 600000 745 Purchase lands to build schools in Karak governorate 0 230000 230000 0 290000 50000 746 Establishing various school facilities in Ma'an governorate 0 0 0 3000 212000 465000 747 Maintain school buildings in Irbid governorate 542820 270000 270000 320000 725000 1850000 748 General maintenance for schools in Jerash governorate 172011 0	_	743		0	330000	330000	0	0	0
745 Purchase lands to build schools in Karak governorate 746 Establishing various school facilities in Ma'an governorate 747 Maintain school buildings in Irbid governorate 542820 270000 270000 320000 725000 1850000 748 General maintenance for schools in Jerash governorate 749 Maintenance and reforms of schools in Mafraq governorate 749 Maintenance and reforms of schools in Mafraq governorate 751 Purchase lands to establish schools in Ma'an Governorate 752 Establishing, maintaining and reforming the facilities in Jerash governorate 750 230000 230000 0 0 0 0 0 0 0 0	-	744	Establish and maintain school facilities in Al-Karak	250092	305000	305000	40000	420000	600000
T46		745	Purchase lands to build schools in Karak	0	230000	230000	0	290000	50000
747 Maintain school buildings in Irbid governorate 542820 270000 270000 320000 725000 1850000 748 General maintenance for schools in Jerash governorate 172011 0 <td>-</td> <td>746</td> <td>Establishing various school facilities in Ma'an</td> <td>0</td> <td>0</td> <td>0</td> <td>3000</td> <td>212000</td> <td>465000</td>	-	746	Establishing various school facilities in Ma'an	0	0	0	3000	212000	465000
748 General maintenance for schools in Jerash governorate 749 Maintenance and reforms of schools in Mafraq 341052 630000 500000 0 0 0 0 0 0 0 0 0 0 0 0 0 0	-	747		542820	270000	270000	320000	725000	1850000
749 Maintenance and reforms of schools in Mafraq 341052 630000 500000 0 0 0 0 0 0 0 0 0 0 0 0 0 0	-		General maintenance for schools in Jerash						0
751 Purchase lands to establish schools in Ma'an 0 142000 100000 82000 121000 100000 Governorate 752 Establishing, maintaining and reforming the facilities in Jerash governorate	-	749	Maintenance and reforms of schools in Mafraq	341052	630000	500000	0	0	0
752 Establishing, maintaining and reforming the 0 0 130000 350000 400000 facilities in Jerash governorate	-	751	Purchase lands to establish schools in Ma'an	0	142000	100000	82000	121000	100000
	-	752	Establishing, maintaining and reforming the	0	0	0	130000	350000	400000
	-			42105229	44461000	37052000	61937000	60957000	67959000

Capita	al Proi	ects Appropriations According to Prog	ram					111 303)
Jupite		solo rippi oprimitorio riccorumigito i rogi	Actual	Estimated	Re-estimated	Estimated	Indicative	Indicative
Prog.		Projects	2020	2021	2021	2022	2023	2024
4430	001	Secondary Education Program Administration	31286	355000				365000
-	002		398522	414000	414000	400000	400000	400000
-	005	· ·	800000	800000	800000	800000	800000	800000
-	007		159049	500000	500000	680000	500000	500000
-	008	education buildings Development of schools e-linkage	52852	1000000	500000	1000000	900000	900000
-	010	Queen Rania Teacher Academy	4547219	0	0	0	0	0
-	011	Electronic protection system and communication devices	950000	1500000	950000	950000	950000	950000
	012		24955	700000	350000	600000	600000	600000
	013	Mecca summit / Kuwaiti loan	66000	4000000	1000000	4000000	4000000	3000000
	014	Secondary School for Girls	0			0	0	0
	015	devices	0					8000000
	016	.,	0	14700000				18000000
	017	Establish school buildings for the secondary education / The Saudi Development Fund Loan	0	0	0	3000000	4000000	5000000
	701	Establishing schools for secondary education in Irbid governorate	40000	0	0	20000	10000	0
-	702		25000	0	0	190000	145000	70000
-	703	Establishing various school facilities for secondary education in Irbid Governorate	80000	138000	138000	237000	30000	0
	704		425845	485000	485000	385000	215000	0
	705		228801	650000	650000	650000	800000	792000
	706		449912	470000	470000	645000	660000	570000
	707	Establishing schools for secondary education in the Capital governorate	1150000	1925000	1300000	525000	400000	550000
-	708	Classrooms additions to secondary education in the Capital governorate	1875317	935000	935000	1275000	450000	550000
	709	Maintenance and repairs for secondary education schools in the capital governorate	880942	575000	500000	700000	870000	1370000
	712	Classrooms additions to secondary education in Balga' governorate	330803	849000	849000	540000	670000	750000
	714	Classrooms additions to secondary education in Zarqa governorate	1039135	600000	600000	500000	200000	0
	716	Classrooms additions to secondary education in Ma'daba governorate	199513	279000	279000	150000	730000	630000
	718	Karak governorate	0	0	0	10000	340000	550000
	719	Karak governorate	120000					0
	720	Ma'an governorate	49751	232000	232000	125000	160000	0
	721	Establishing Aruim Secondary School for Boys / Tafileh Governorate	0	240000	240000	0	0	0
	722	Classrooms additions to secondary education in Agaba governorate	0	70000	70000	238000	172000	0
	723		292391	200000	200000	320000	370000	500000
	724		0	35000	35000	0	0	0
	725		80789	280000	280000	195000	230000	275000
	726		455587	400000	400000	285000	300000	0
-	727		0	80000	80000	40000	410000	650000
	728		0	150000	150000	0	0	0
	729	0	0	25000	25000	10000	0	0

			Actual	Estimated	Re-estimated	Estimated	Indicative	Indicative
Prog.		Projects	2020	2021	2021	2022	2023	2024
	730	Establishing schools for secondary education in Aqaba governorate	0	210000	210000	0	0	0
•	731	Establishing schools for secondary education in Ma'daba governorate	0	90000	90000	90000	300000	500000
		Total of Program	14753669	43112000	30907000	44525000	45977000	46272000
4415	001	Special Education Program Administration Project	765	205000	205000	645000	645000	645000
		Total of Program	765	205000	205000	645000	645000	645000
4410	001	Social, Sport and Educational Activities Program Administration Project	0	100000	70000	120000	120000	120000
	005	King Abdullah II Award for Physical Fitness	665393	600000	300000	600000	600000	600000
	012	Al Hussein Camps for Voluntary Work	0	150000	150000	150000	150000	150000
	701	Establishing The teachers' club / Jerash governorate	99466	0	0	0	0	0
		Total of Program	764859	850000	520000	870000	870000	870000
4405	001	Vocational Education Program Administration Project	180450	906000	906000	905000	905000	905000
•	002	Additions to Vocational Education Schools Buildings	481166	1230000	1155000	1000000	950000	950000
•	703	Establishing vocational school and its facilities in Southern Aghwar / Karak governorate	0	0	0	0	50000	150000
•	704	Establishing schools and classroom additions for vocational education in the Capital Governorate	150000	50000	50000	50000	0	0
		Total of Program	811616	2186000	2111000	1955000	1905000	2005000
		Total	60274279	98029000	76385000	118000000	118707000	126341000

Overall Summary of Current Expenditures for the Years 2020 - 2024

Jiiap		2501 Milliotry of Education						פחר ווו
Group	Item	Description	Actual	Estimated				Indicative
21		Compensations of Employees	2020	2021	2021	2022	2023	2024
2111		Salaries, Wages and Allowances						
2111	404	Classified Employees	04740470	0405000	0405000	0540000	5405000	3750000
	101	Unclassified Employees	21710179	9125000	9125000	6510000	5105000	
	102	• •	202135161	213525000	213525000	219390000	221705000	224020000
	103	Comprehensive Contract Employees	157945		133000	135000	137000	139000
	105	Personal Cost of Living Allowance	183384146	186660000	186660000	192111000	192440000	192910000
	106	Family Cost of Living Allowance	10906461	11040000	11040000	11748000	11823000	11953000
	110	Overtime Allowance	9980080	10000000	10000000	15000000	15000000	15000000
	111	Additional Allowance Other Allowances	318467700	359545000	359545000	379000000	389398000	399738000
	112		700000	1700000	1700000	1700000	1700000	1700000
	113	Transportation Allowance	1141034	1580000	1580000	1600000	1620000	1640000
	114	Transport Allowance	291422	460000	460000	466000	474000	480000
	115	Field Visit Allowance	299335	300000	300000	300000	300000	300000
	116	Employees' Bonuses	1033274		1100000	1100000	1100000	1100000
	120	Contract Employees	21020598	30550000	30550000	38895000	39931000	40973000
		Total	771227335	825718000	825718000	867955000	880733000	893703000
2121		Social Security Contributions						
	301	Social Security	95940829	91120000	91120000	100516000	102024000	103554000
		Total	95940829	91120000	91120000	100516000	102024000	103554000
22		Use of Goods and Services						
2211		Use of Goods and Services						
	204	Rents	4000000	1250000	4250000	1240000	1240000	1240000
	201	Telecommunications Services	1006822 152744	1250000 280000	1250000 280000	270000	270000	270000
	202	Water	1477064	1500000	1500000	1600000	1600000	1600000
	203	Electricity	6444885	5100000	5100000	7000000	7085000	7190000
	204	Fuels	1471759	1700000	1700000	1800000	1800000	1800000
	206	Maintenance of Machines, furniture and	959399	950000	950000	1000000	1000000	1000000
	200	accessories	33333	950000	330000	100000	100000	1000000
	207	Maintenance of vehicles, equipment and accessories	414542	420000	420000	420000	420000	420000
	208	Repair and maintenance of buildings and	5286	5000	5000	10000	10000	10000
	209	accessories Stationery, Publications and Office Supplies	10740098	10901000	10901000	2015000	2015000	2015000
	210	Substances and raw materials (medicines,	4829785	4045000	4045000	5315000	5315000	5315000
	211	clothes, food, films, etc) Cleaning services and supplies including	327718	355000	355000	360000	360000	360000
	212	cleaning contracts Insurance	270829	360000	360000	380000	380000	380000
	213	Official Travel Missions	104608		80000	50000	50000	50000
	214	Goods and services expenses	14449373		17945000	21910000	22710000	22908000
		•	42654912	44891000	44891000	43370000	44255000	44558000
25		Subsidies	1200 10 12	11001000	11001000	1001000		1100000
25								
2511		Subsidies to Public Corporations						
	304	Subsidies to non-financial public institution			80000	380000	380000	380000
		Total	80000	80000	80000	380000	380000	380000
28		Other Expenditures						
2821		Other Current Expenditures						
	302	Contributions	0	100000	100000	100000	100000	100000
	303	Scientific scholarships and training courses	15947829	1500000	1500000	1180000	1180000	1180000
	305	Non-Employees' Bonuses	17620	50000	50000	50000	50000	50000
		Total	15965449		1650000	1330000	1330000	1330000
		Total of Chapter		963459000	963459000			1043525000
		Total of Chapter	323000323	503455000	303453000	1013331000	1020122000	1043525000

A ative	4	COA Administrative and Cure	naut Camila					
Activi	ty :			_	Do optimated			
Group	Item	Description	Actual 2020	Estimated 2021	Re-estimated 2021	Estimated 2022	Indicative 2023	Indicative 2024
21		Compensations of Employees						
2111		Salaries, Wages and Allowances						
	101	Classified Employees	2699643	950000	950000	800000	550000	350000
	102	Unclassified Employees	3999868				3950000	4000000
	103	Comprehensive Contract Employees	157945				137000	139000
	105	Personal Cost of Living Allowance	5358816				3600000	3650000
	106 110	Family Cost of Living Allowance Overtime Allowance	598772	_				370000 450000
	111	Additional Allowance	449993 15595045				450000 11750000	1200000
	112	Other Allowances	700000		1700000		1700000	1700000
	113	Transportation Allowance	1141034				1620000	1640000
	114	Transport Allowance	291422					480000
	115	Field Visit Allowance	299335			300000	300000	300000
	116	Employees' Bonuses	340981	341000			341000	341000
	120	Contract Employees	850000	550000			906000	933000
		Total	32482854	22994000	22994000	25982000	26143000	26353000
2121		Social Security Contributions						
	301	Social Security	2998784	2750000	2750000	3200000	3248000	3300000
		Total	2998784	2750000	2750000	3200000	3248000	3300000
22		Use of Goods and Services						
2211		Use of Goods and Services						
44 1 1	201	Rents	10066E7	4070000	1070000	1060000	1060000	4000000
	201	Telecommunications Services	1006657 152744					1060000 255000
	203	Water	79803				80000	80000
	204	Electricity	419533					420000
	205	Fuels	524589				525000	525000
		001 Heating	249883	250000	250000	250000	250000	250000
		002 Saloon vehicles	199799	200000	200000	200000	200000	200000
		003 Transport vehicles and heavy equipment	74907	75000	75000	75000	75000	75000
	206	Maintenance of Machines, furniture and	189246	200000	200000	200000	200000	200000
		accessories	100100	00000	000000	00000	00000	000000
	207	Maintenance of vehicles, equipment and accessories	400103	388000	388000	388000	388000	388000
	209		324709	315000	315000	315000	315000	315000
	210	Substances and raw materials (medicines,		_			300000	300000
		clothes, food, films, etc)						
	211	Cleaning services and supplies including cleaning contracts	275988	285000	285000	285000	285000	285000
		Insurance	270829	330000	330000	350000	350000	350000
	213	Official Travel Missions	54601				50000	50000
	214	Goods and services expenses	26642				160000	160000
		001 Events and hospitality	0	5000	5000	5000	5000	5000
		008 Advertisements and subscriptions	26642	50000			45000	45000
		108 Cases and fees	0	70000	70000	110000	110000	110000
		Total	5121652	4358000	4358000	4388000	4388000	4388000
28		Other Expenditures						
2821		Other Current Expenditures						
	302	Contributions	0	100000	100000	100000	100000	100000
	303	Scientific scholarships and training course	\$15272820	50000				40000
		000 Scientific scholarships and training courses	1484					40000
		008 Scholarships/ Royal benefaction (makruma			0	0	0	0
	00-	to teachers' children						
	305	Non-Employees' Bonuses	17620		50000		50000	50000
		Total	15290440	200000	200000		190000	190000
		Total of Activity	55893730	30302000	30302000	33760000	33969000	34231000
		Total of Activity	00000.00	00002000				

		4405 14 14 15 15 16						(111 305)
		4405 - Vocational Education						
Activit	ty :	601 - Teaching vocational edu	ication stu	dents				
Group	Item	Description	Actual 2020	Estimated 2021	Re-estimated 2021	Estimated 2022	Indicative 2023	Indicative 2024
21		Compensations of Employees						İ
2111		Salaries, Wages and Allowances						
	101	Classified Employees	1273013	450000	450000	300000	250000	200000
	102	Unclassified Employees	4499286		4300000		4460000	4500000
	105	Personal Cost of Living Allowance	4999376		3500000		3600000	3650000
	106	Family Cost of Living Allowance	394958		220000		235000	238000
	110	Overtime Allowance	494322	500000	500000		500000	500000
	111	Additional Allowance	11499743	8500000	8500000		9950000	10150000
	116	Employees' Bonuses	101346		108000		108000	108000
	120	Contract Employees	280000	1000000	1000000		1320000	1345000
		Total	23542044	18578000	18578000		20423000	20691000
2121		Social Security Contributions						
	301	Social Security	3691000	2300000	2300000	3025000	3070000	3115000
		Total	3691000	2300000	2300000		3070000	3115000
22		Use of Goods and Services						
2211		Use of Goods and Services						
	202	Telecommunications Services	0	4000	4000	4000	4000	4000
	203	Water	99970	100000	100000	100000	100000	100000
	204	Electricity	249460	250000	250000		265000	270000
	205	Fuels	173345	200000	200000	200000	200000	200000
		001 Heating	56396	75000	75000	75000	75000	75000
		002 Saloon vehicles	74936	75000	75000	75000	75000	75000
		003 Transport vehicles and heavy equipment	42013	50000	50000	50000	50000	50000
	206	Maintenance of Machines, furniture and	70253	71000	71000		75000	75000
		accessories						
	207	Maintenance of vehicles, equipment and accessories	1985	2000	2000	2000	2000	2000
	209	Stationery, Publications and Office Supplies	4999	5000	5000	5000	5000	5000
	210	Substances and raw materials (medicines, clothes, food, films, etc)	366111	305000	305000		350000	350000
	211	Cleaning services and supplies including cleaning contracts	13577	30000	30000		35000	35000
	212	Insurance	0	30000	30000	30000	30000	30000
	213	Official Travel Missions	4867	5000	5000	•	0	0
	214	Goods and services expenses	0	0	0		5000	5000
		032 Renting vehicles and trucks	0	0	0	5000	5000	5000
		Total	984567	1002000	1002000	1056000	1071000	1076000
		Total of Activity	28217611	21880000	21880000	23721000	24564000	24882000
		Total of Program	28217611	21880000	21880000	23721000	24564000	24882000

Chapt	er :	2501 - Ministry of Education						(In JDs)
Progra	am :	4410 - Social, Sports and Education	onal Activit	ies				
Activi	ty :	601 - Organizing sports tourn	aments, an	d national fe	stivals and	celebration	ıs	
Group	Item	Description	Actual 2020	Estimated 2021	Re-estimated 2021	Estimated 2022	Indicative 2023	Indicative 2024
21		Compensations of Employees						
2111		Salaries, Wages and Allowances						
	116	Employees' Bonuses	9906	10000	10000	10000	10000	10000
		Total	9906	10000	10000	10000	10000	10000
22		Use of Goods and Services						
2211		Use of Goods and Services						
		Maintenance of Machines, furniture and accessories	14949	15000	15000	15000		15000
		Stationery, Publications and Office Supplies		5000	5000		5000	5000
	210	Substances and raw materials (medicines, clothes, food, films, etc)	10000	15000	15000	15000	15000	15000
	214	Goods and services expenses	103077	193000	193000		205000	205000
		017 Sport tournaments, festivals and national celebrations expenditures	101640	158000	158000	170000	170000	170000
		018 Expenditures of preparation of sport teams and national teams	1437	35000	35000			35000
		Total	132944	228000	228000	240000	240000	240000
		Total of Activity	142850	238000	238000	250000	250000	250000
Activi	ty :	602 - Organizing cultural and	artistic acti	vities			1	1
Group	Item	Description	Actual 2020	Estimated 2021	Re-estimated 2021	Estimated 2022	Indicative 2023	Indicative 2024
21		Compensations of Employees						
2111		Salaries, Wages and Allowances						
2111	116	Employees' Bonuses	2073	15000	15000	15000	15000	15000
	110	Total	2073	15000	15000	15000	15000	15000
22		Use of Goods and Services						
2211		Use of Goods and Services						
	206	Maintenance of Machines, furniture and accessories	3000	3000	3000	3000	3000	3000
	210		28782	10000	10000	10000	10000	10000
	214	Goods and services expenses	20750					92000
		017 Sport tournaments, festivals and national celebrations expenditures	20750	92000	92000	92000	92000	92000
		Total	52532	105000	105000	105000	105000	105000
		Total of Activity	54605	120000	120000	120000	120000	120000
Activi	ty :	603 - Organizing summer club	s activities	3				
Group	Item	Description	Actual 2020	Estimated 2021	Re-estimated 2021	Estimated 2022	Indicative 2023	Indicative 2024
		Use of Goods and Samiless						
22 2211		Use of Goods and Services Use of Goods and Services						
££	210	Substances and raw materials (medicines, clothes, food, films, etc)	15063	20000	20000	20000	20000	20000
	214	Goods and services expenses	0	10000	10000	10000	10000	10000
		019 Summer camps	0	10000	10000	10000	10000	10000
		Total	15063	30000	30000	30000	30000	30000
		Total of Activity	15063	30000	30000	30000	30000	30000

Progra	am :	441	0 - Social, Sports and Education	onal Activit	ies				(111 0 10 3
Activi	ty :		604 - Supporting educational	events					
Group	Item		Description	Actual 2020	Estimated 2021	Re-estimated 2021	Estimated 2022	Indicative 2023	Indicative 2024
21		Con	npensations of Employees						
2111		Sala	ries, Wages and Allowances						
	110	Over	time Allowance	49961	50000	50000	50000	50000	50000
	116	Emp	loyees' Bonuses	2276	11000	11000	11000	11000	11000
			Total	52237	61000	61000	61000	61000	61000
22		Use	of Goods and Services						
2211		Use	of Goods and Services						
	201	Rent	s	0	80000	80000	80000	80000	80000
	206		tenance of Machines, furniture and sories	9974	5000	5000	9000	9000	9000
	210		stances and raw materials (medicines, es, food, films, etc)	28310	10000	10000	30000	30000	30000
	214	Good	ds and services expenses	86149	225000	225000	219000	219000	219000
		001	Events and hospitality	0	3000	3000	3000	3000	3000
		037	Educational activities	86149	222000	222000	216000	216000	216000
			Total	124433	320000	320000	338000	338000	338000
25		Sub	sidies						
2511		Subs	sidies to Public Corporations						
	304	Subs	sidies to non-financial public institution	80000	80000	80000	80000	80000	80000
		028	School Athletics Union Support	80000	80000	80000	80000	80000	80000
			Total	80000	80000	80000	80000	80000	80000
			Total of Activity	256670	461000	461000	479000	479000	479000
			Total of Program	469188	849000	849000	879000	879000	879000

-			1 - Ministry of Education						(In JDs
Progra	am :	441	5 - Special Education						
Activi	ty :		601 - Taking care of talented	students ar	nd students	with specia	needs		
Group	Item		Description	Actual 2020	Estimated 2021	Re-estimated 2021	Estimated 2022	Indicative 2023	Indicativ 2024
21		Con	npensations of Employees						
2111		Sala	ries, Wages and Allowances						
	102	Unc	lassified Employees	849415	865000	865000	880000	895000	910000
	105	Pers	sonal Cost of Living Allowance	627674	610000	610000		630000	640000
	106	Fam	ily Cost of Living Allowance	14801	15000	15000	16000	17000	18000
	111	Add	itional Allowance	1997897	1115000	1115000	1150000	1165000	1180000
	116	Emp	loyees' Bonuses	180335	215000	215000	215000	215000	215000
			Total	3670122	2820000	2820000	2881000	2922000	2963000
2121		Soci	al Security Contributions						
	301	Soci	al Security	850000	450000	450000	460000	465000	470000
			Total	850000	450000	450000	460000	465000	470000
22		Use	of Goods and Services						
2211		Use	of Goods and Services						-
	201	Rent	ts	165	100000	100000	100000	100000	100000
	202	_	communications Services	0	2000	2000		2000	2000
	203	Wate		4999	5000	5000	5000	5000	5000
	204	Elec	tricity	0	5000	5000		5000	5000
	205	Fuel	s	12613	50000	50000	50000	50000	50000
		001	Heating	6446	25000	25000	25000	25000	25000
		002	Saloon vehicles	3667	15000	15000	15000	15000	15000
		003	Transport vehicles and heavy equipment	2500	10000	10000	10000	10000	10000
	206		ntenance of Machines, furniture and	24965	28000	28000		28000	28000
	207	acces	ntenance of vehicles, equipment and seconds	12454	30000	30000		30000	30000
	208		air and maintenance of buildings and ssories	5286	5000	5000	10000	10000	10000
	209	Stati	ionery,Publications and Office Supplies	s114043	111000	111000	115000	115000	115000
		clothe	stances and raw materials (medicines, es, food, films, etc)	153576	110000	110000	110000	110000	110000
		clean	ning services and supplies including ing contracts	38153	40000	40000		40000	40000
	213		cial Travel Missions ds and services expenses	6245	0 15000	0 15000	0 15000	0 15000	0 15000
	4 14	032	Renting vehicles and trucks	0	15000	15000	15000	15000	15000
		552	Total	372499	501000	501000	510000	510000	510000
25		Sub	notai Osidies	312433	501000	501000	510000	510000	510000
2511			sidies to Public Corporations		+				
2011	20.4		' ' ' ' ' ' ' ' ' ' ' ' ' ' ' ' ' ' '	200			200000	200000	200022
	304		sidies to non-financial public institution Support the education of handicapped	0	0	0	300000	300000	300000
			students	U	V	U	300000	300000	300000
			Total	0	0	0	300000	300000	300000
28		Oth	er Expenditures						
2821		Othe	er Current Expenditures						
	303	Scie	ntific scholarships and training course	900	5000	5000	5000	5000	5000
			Total	900	5000	5000		5000	5000
			Total of Activity	4893521	3776000	3776000	4156000	4202000	4248000
			Total of Program	4893521	3776000	3776000	4156000	4202000	4248000
			<u> </u>						

Onapi		2001 - Millistry of Education						(ווו שטא
Progr	am :	4420 - Kindergarten Education						
Activi	ty :	601 - Teaching the students	of KG					
Group	Item	Description	Actual 2020	Estimated 2021	Re-estimated 2021	Estimated 2022	Indicative 2023	Indicative 2024
21		Compensations of Employees						
2111		Salaries, Wages and Allowances						
	101	Classified Employees	89170	25000	25000	10000	5000	0
	102	Unclassified Employees	699824	580000	580000	590000	600000	610000
	105	Personal Cost of Living Allowance	699151	540000	540000	750000	760000	770000
	106	Family Cost of Living Allowance	1740	5000	5000	5000	6000	7000
	111	Additional Allowance	1299000	1000000	1000000	1100000	1116000	1130000
	120	Contract Employees	0	1100000	1100000	1215000	1245000	1265000
		Total	2788885	3250000	3250000	3670000	3732000	3782000
2121		Social Security Contributions						
	301	Social Security	849999	500000	500000	661000	670000	680000
		Total	849999	500000	500000	661000	670000	680000
22		Use of Goods and Services						
2211		Use of Goods and Services						
	203	Water	14999	15000	15000	20000	20000	20000
	204	Electricity	24013	25000	25000	35000	40000	45000
	205	Fuels	6100	25000	25000	35000	35000	35000
		001 Heating	5000	20000	20000	25000	25000	25000
		002 Saloon vehicles	1100	5000	5000	10000	10000	10000
	209	Stationery, Publications and Office Supplie	s65254	50000	50000	75000	75000	75000
		Total	110366	115000	115000	165000	170000	175000
		Total of Activity	3749250	3865000	3865000	4496000	4572000	4637000
		Total of Program	3749250	3865000	3865000	4496000	4572000	4637000

2111 S 101 C 102 C 105 F 106 F 111 A 116 E 120 C C 120 C C 120 C C C C C C C C C	Description Compensations of Employees Classified	Actual 2020 14459546 176946511 155999195 8732687 261081704 49680 18141670 635410993 63551046 63551046 63551046 0 981672 4271968 582278 496028 65000 21250 587533 \$1507404 681799 38895 3423310 149229 0 0 3274081 12074859 711036898	7000000 19300000 170360000 9250000 302930000 50000 23900000 706490000	Re-estimated 2021 7000000 193000000 193000000 250000 302930000 706490000 75120000 75120000 40000 2900000 65000 400000 200000 65000 458000 20000 3365000 100000 135000	198000000 174341000 9755000 313400000 50000 28500000 729046000 82870000 82870000 4000 4000 41045000 4200000 715000 450000 580000 700000 1158000 0 4384000 150000	2023 4000000 200000000 174500000 9800000 322167000 50000 29350000 84116000 4000 1045000 4235000 715000 450000 200000 65000 580000 700000 1158000 0 4384000 150000	3000000 202000000 174800000 9900000 331378000 50000 30230000 751358000 85378000 85378000 4000 4000 4300000 715000 450000 200000 65000 580000 700000 1158000 0 4382000 150000
Group Item 21	Description Compensations of Employees Salaries, Wages and Allowances Classified Employees Unclassified Employees Personal Cost of Living Allowance Family Cost of Living Allowance Additional Allowance Employees' Bonuses Contract Employees Total Social Security Contributions Social Security Total Jse of Goods and Services Use	Actual 2020 14459546 176946511 155999195 8732687 261081704 49680 18141670 635410993 63551046 63551046 63551046 0 981672 4271968 582278 496028 65000 21250 587533 \$1507404 681799 38895 3423310 149229 0 0 3274081 12074859 711036898	7000000 193000000 193000000 170360000 9250000 302930000 706490000 75120000 75120000 40000 2900000 665000 400000 200000 6556000 458000 20000 3365000 100000 135000 100000	Re-estimated 2021 7000000 193000000 193000000 250000 302930000 706490000 75120000 75120000 40000 2900000 65000 400000 200000 65000 458000 20000 3365000 100000 135000	2022 5000000 198000000 174341000 9755000 313400000 50000 28500000 82870000 82870000 4200000 450000 450000 200000 65000 580000 700000 1158000 0 4384000 150000	2023 4000000 200000000 174500000 9800000 322167000 50000 29350000 84116000 4000 1045000 4235000 715000 450000 200000 65000 580000 700000 1158000 0 4384000 150000	2024 3000000 202000000 174800000 9900000 331378000 50000 30230000 751358000 85378000 85378000 4000 1045000 4300000 715000 450000 200000 65000 580000 700000 1158000 0 4382000
21	Compensations of Employees Salaries, Wages and Allowances Classified Employees Unclassified Employees Personal Cost of Living Allowance Family Cost of Living Allowance Employees' Bonuses Contract Employees Total Social Security Contributions Social Security Total Jse of Goods and Services Telecommunications Services Water Electricity Fuels Dot Heating Dot Saloon vehicles Transport vehicles and heavy equipment Coessories Stationery, Publications and Office Supplications, food, films, etc) Dofficial Travel Missions Goods and services expenses Dothes, food, films, etc) Dofficial Travel Missions Goods and services expenses Dothes and licenses Dothes and licenses Dother Expenditures Other Current Expenditures Scientific scholarships and training cours Total Total of Activity Food - Printing school textbool	2020 14459546 176946511 155999195 8732687 261081704 49680 18141670 635410993 63551046 63551046 0 981672 4271968 582278 496028 65000 21250 587533 \$1507404 681799 38895 3423310 149229 0 0 3274081 12074859 711036898	7000000 193000000 193000000 170360000 9250000 302930000 706490000 75120000 40000 2900000 665000 400000 200000 6556000 458000 200000 3365000 100000 135000 100000	7000000 193000000 193000000 170360000 9250000 302930000 23900000 75120000 75120000 4000 1000000 2900000 65000 400000 200000 65000 458000 20000 3365000 100000 135000	2022 5000000 198000000 174341000 9755000 313400000 50000 28500000 82870000 82870000 4200000 450000 450000 200000 65000 580000 700000 1158000 0 4384000 150000	2023 4000000 200000000 174500000 9800000 322167000 50000 29350000 84116000 4000 1045000 4235000 715000 450000 200000 65000 580000 700000 1158000 0 4384000 150000	2024 3000000 202000000 174800000 9900000 331378000 50000 30230000 751358000 85378000 85378000 4000 1045000 4300000 715000 450000 200000 65000 580000 700000 1158000 0 4382000
2111 S 101 C 105 F 106 F 111 A 116 E 120 C C C C C C C C C	Classified Employees Unclassified Employees Personal Cost of Living Allowance Family Cost of Living Allowance Employees' Bonuses Contract Employees Contract Employees Total Cocial Security Contributions Cocial Security Total Jse of Goods and Services Gelecommunications Services Water Electricity Fuels Doul Heating Doul Heating Doul Heating Cocessories Catationery, Publications and Office Supplies Cothes, food, films, etc) Difficial Travel Missions Cocods and Services expenses Day Education Quality Control Test Day Renting vehicles and trucks Doul Fees and licenses Doul Education Quality Control Test Doug School activities Total Total of Activity Cother Expenditures Cocientific scholarships and training cours Total Total of Activity Cotal Total of Activity Cotal	176946511 155999195 8732687 261081704 49680 18141670 635410993 63551046 63551046 63551046 63551046 21250 587533 \$1507404 681799 38895 3423310 149229 0 0 3274081 12074859 711036898	19300000 170360000 9250000 302930000 50000 23900000 706490000 75120000 4000 40000 2900000 65000 40000 200000 63000 458000 20000 3365000 100000 135000 100000	193000000 170360000 9250000 302930000 50000 23900000 75120000 75120000 40000 2900000 65000 400000 200000 65000 458000 20000 3365000 100000 135000	198000000 174341000 9755000 313400000 50000 28500000 729046000 82870000 82870000 4000 4000 41045000 4200000 715000 450000 580000 700000 1158000 0 4384000 150000	200000000 17450000 9800000 322167000 50000 29350000 739867000 84116000 84116000 4000 1045000 4235000 715000 450000 580000 700000 1158000 0 4384000 150000	3000000 202000000 174800000 9900000 331378000 50000 30230000 751358000 85378000 85378000 4000 1045000 4300000 715000 450000 200000 65000 580000 700000 1158000 0 4382000
2111 S 101 C 105 F 106 F 111 A 116 E 120 C C C C C C C C C	Classified Employees Unclassified Employees Personal Cost of Living Allowance Family Cost of Living Allowance Employees' Bonuses Contract Employees Contract Employees Total Cocial Security Contributions Cocial Security Total Jse of Goods and Services Gelecommunications Services Water Electricity Fuels Doul Heating Doul Heating Doul Heating Cocessories Catationery, Publications and Office Supplies Cothes, food, films, etc) Difficial Travel Missions Cocods and Services expenses Day Education Quality Control Test Day Renting vehicles and trucks Doul Fees and licenses Doul Education Quality Control Test Doug School activities Total Total of Activity Cother Expenditures Cocientific scholarships and training cours Total Total of Activity Cotal Total of Activity Cotal	176946511 155999195 8732687 261081704 49680 18141670 635410993 63551046 63551046 63551046 63551046 21250 587533 \$1507404 681799 38895 3423310 149229 0 0 3274081 12074859 711036898	19300000 170360000 9250000 302930000 50000 23900000 706490000 75120000 4000 40000 2900000 65000 40000 200000 63000 458000 20000 3365000 100000 135000 100000	193000000 170360000 9250000 302930000 50000 23900000 75120000 75120000 40000 2900000 65000 400000 200000 65000 458000 20000 3365000 100000 135000	198000000 174341000 9755000 313400000 50000 28500000 729046000 82870000 82870000 4000 4000 41045000 4200000 715000 450000 580000 700000 1158000 0 4384000 150000	200000000 17450000 9800000 322167000 50000 29350000 739867000 84116000 84116000 4000 1045000 4235000 715000 450000 580000 700000 1158000 0 4384000 150000	202000000 17480000 990000 331378000 50000 30230000 751358000 85378000 85378000 4000 1045000 4300000 715000 450000 580000 700000 1158000 0 4382000
101 102 105 106 111 A	Classified Employees Unclassified Employees Personal Cost of Living Allowance Family Cost of Living Allowance Additional Allowance Employees' Bonuses Contract Employees Total Gocial Security Contributions Social Security Total Jse of Goods and Services Use of Goods and heavy equipment Use of Goods and heavy equipment Use of Machines, furniture and Cocessories Use of Goods and Office Supplies Use of Goods and Services expenses Use of Goods and Services Use of Goods and Office Supplies Use of Goods and Services Use of Goods and Formation of Goods and Services Use of Goods and Formation of Goods and Services Use of Goods and Formation of Goods and Services Use of Goods and Formation of Goods and Services Use of Goods and Formation of Goods and Services Use of Goods and Formation of Goods and Services Use of Goods and Formation of Goods and Form	176946511 155999195 8732687 261081704 49680 18141670 635410993 63551046 63551046 63551046 63551046 21250 587533 \$1507404 681799 38895 3423310 149229 0 0 3274081 12074859 711036898	19300000 170360000 9250000 302930000 50000 23900000 706490000 75120000 4000 40000 2900000 65000 40000 200000 63000 458000 20000 3365000 100000 135000 100000	193000000 170360000 9250000 302930000 50000 23900000 75120000 75120000 40000 2900000 65000 400000 200000 65000 458000 20000 3365000 100000 135000	198000000 174341000 9755000 313400000 50000 28500000 729046000 82870000 82870000 4000 4000 41045000 4200000 715000 450000 580000 700000 1158000 0 4384000 150000	200000000 17450000 9800000 322167000 50000 29350000 739867000 84116000 84116000 4000 1045000 4235000 715000 450000 580000 700000 1158000 0 4384000 150000	202000000 17480000 990000 331378000 50000 30230000 751358000 85378000 85378000 4000 1045000 4300000 715000 450000 580000 700000 1158000 0 4382000
2121 S 301 S 22 U 2211 U 2211 U 2211 U 203 V 204 E 205 F 0 0 206 M 207 S 210 S 211 S 211 G 0 0 0 0 0 0 0 0 0 0 0 0 0 0 0 0 0 0 0	Unclassified Employees Personal Cost of Living Allowance Family Cost of Living Allowance Additional Allowance Employees' Bonuses Contract Employees Total Cocial Security Contributions Cocial Security Total Jse of Goods and Services Use of Goods and Services and heavy equipment Use of Goods and Services and Deffice Supplies Use of Goods and Services expenses Use of Goods and Services U	176946511 155999195 8732687 261081704 49680 18141670 635410993 63551046 63551046 63551046 63551046 21250 587533 \$1507404 681799 38895 3423310 149229 0 0 3274081 12074859 711036898	19300000 170360000 9250000 302930000 50000 23900000 706490000 75120000 4000 40000 2900000 65000 40000 200000 63000 458000 20000 3365000 100000 135000 100000	193000000 170360000 9250000 302930000 50000 23900000 75120000 75120000 40000 2900000 65000 400000 200000 65000 458000 20000 3365000 100000 135000	198000000 174341000 9755000 313400000 50000 28500000 729046000 82870000 82870000 4000 4000 41045000 4200000 715000 450000 580000 700000 1158000 0 4384000 150000	200000000 17450000 9800000 322167000 50000 29350000 739867000 84116000 84116000 4000 1045000 4235000 715000 450000 580000 700000 1158000 0 4384000 150000	202000000 17480000 990000 331378000 50000 30230000 751358000 85378000 85378000 4000 1045000 4300000 715000 450000 580000 700000 1158000 0 4382000
105 P 106 F 111 A 116 E 120 C C C C C C C C C	Personal Cost of Living Allowance Family Cost of Living Allowance Additional Allowance Employees' Bonuses Contract Employees Total Social Security Contributions Social Security Total Jse of Goods and Services Jse of Goods and Services Jse of Goods and Services Felecommunications Services Water Electricity Fuels D01 Heating D02 Saloon vehicles D03 Transport vehicles and heavy equipment Maintenance of Machines, furniture and coessories Stationery, Publications and Office Supplie Substances and raw materials (medicines othes, food, films, etc) Difficial Travel Missions Goods and services expenses D02 Education Quality Control Test D032 Renting vehicles and trucks D044 Fees and licenses D052 School activities Total Total of Activity Courselfic scholarships and training cours Total Total of Activity Total of Activity Total of Activity Courselfic scholarships and training cours Total Total of Activity Courselfic scholarships and training cours Total Total of Activity Total of Activity Total of Activity Total of Activity	155999195 8732687 261081704 49680 18141670 635410993 63551046 63551046 63551046 63551046 582278 496028 65000 21250 587533 \$1507404 681799 38895 3423310 149229 0 0 3274081 12074859 711036898	170360000 9250000 302930000 50000 23900000 706490000 75120000 75120000 40000 2900000 665000 400000 200000 630000 458000 20000 3365000 100000 135000	170360000 9250000 302930000 50000 23900000 706490000 75120000 75120000 40000 2900000 65000 400000 200000 65000 458000 200000 3365000 100000 135000	174341000 9755000 313400000 50000 28500000 729046000 82870000 82870000 4000 4000 40000 715000 450000 580000 700000 1158000 0 4384000 150000	17450000 980000 980000 322167000 50000 29350000 739867000 84116000 4000 1045000 4235000 715000 450000 580000 700000 1158000 0 4384000 150000	17480000 990000 331378000 50000 30230000 751358000 85378000 85378000 4000 4000 4300000 715000 450000 200000 65000 580000 700000 1158000 0 4382000
106 F 111 A 116 E 120 C C C C C C C C C	Additional Allowance Employees' Bonuses Contract Employees Total Social Security Contributions Social Security Total Jse of Goods and Services Jse of Goods and Services Felecommunications Services Water Electricity Fuels Journal Heating	8732687 261081704 49680 18141670 635410993 63551046 63551046 63551046 0 981672 4271968 582278 496028 65000 21250 587533 \$1507404 681799 38895 3423310 149229 0 0 3274081 12074859 711036898	9250000 302930000 50000 23900000 706490000 75120000 75120000 40000 2900000 665000 40000 200000 630000 458000 20000 3365000 100000 135000	9250000 302930000 50000 23900000 706490000 75120000 75120000 40000 2900000 65000 40000 200000 630000 458000 20000 3365000 100000 135000	9755000 31340000 50000 28500000 729046000 82870000 82870000 4000 4000 415000 450000 580000 700000 1158000 0 4384000 150000	9800000 322167000 50000 29350000 739867000 84116000 84116000 4000 1045000 4235000 715000 450000 580000 700000 1158000 0 4384000 150000	9900000 331378000 50000 30230000 751358000 85378000 85378000 4000 1045000 4300000 715000 450000 580000 700000 1158000 0 4382000
2121 S 301 S 22 U 2211 U 202 T 203 V 204 E 205 F 206 N 208 Z 213 C 214 C 213 C 214 C 209 S 210 S 210 S 211 C 21 C 2	Employees' Bonuses Contract Employees Total Cocial Security Contributions Social Security Total Jse of Goods and Services Jse of Goods and Services Jse of Goods and Services Telecommunications Services Water Electricity Fuels Journal Heating Journal	49680 18141670 635410993 63551046 63551046 0 981672 4271968 582278 496028 65000 21250 587533 \$1507404 681799 38895 3423310 149229 0 0 3274081 12074859 711036898	50000 23900000 706490000 75120000 75120000 4000 1000000 2900000 665000 400000 556000 458000 20000 3365000 100000 135000	50000 23900000 706490000 75120000 75120000 4000 1000000 2900000 665000 400000 200000 65000 556000 458000 20000 3365000 100000 135000	50000 2850000 729046000 82870000 82870000 82870000 4000 1045000 4200000 715000 450000 580000 700000 1158000 0 4384000 150000	50000 29350000 739867000 84116000 84116000 4000 1045000 4235000 715000 450000 580000 700000 1158000 0 4384000 150000	50000 30230000 751358000 85378000 85378000 4000 1045000 4300000 715000 450000 200000 65000 580000 700000 1158000 0 4382000
2121 S 301 S 22 U 2211 U 2211 U 203 V 204 E 205 F 00 0 0 0 206 M ac 209 S 210 S 214 G 0 0 0 0 0 0 0 0 0 0 0 0 0 0 0 0 0 0 0	Contract Employees Total Gocial Security Contributions Social Security Total Jse of Goods and Services Jse of Goods and Services Jse of Goods and Services Telecommunications Services Water Electricity Fuels Journal Heating Jaloon vehicles Jaloon vehicles Jaloon vehicles and heavy equipment Maintenance of Machines, furniture and coessories Stationery, Publications and Office Supplications, food, films, etc) Official Travel Missions Goods and services expenses Journal Education Quality Control Test Journal Fees and licenses Journal Fees and licenses Journal Total of Activity Courselfic scholarships Description Other Expenditures Scientific scholarships and training cours Total Total of Activity Courselfic scholarships and training cours Total Total of Activity Total Total of Activity Courselfic scholarships and training cours Total Total of Activity Courselfic scholarships and training cours Total Total of Activity Courselfic scholarships and training cours Total Total of Activity Courselfic scholarships and training cours Total Total of Activity Courselfic scholarships and training cours Total Total of Activity	18141670 635410993 63551046 63551046 0 981672 4271968 582278 496028 65000 21250 587533 \$1507404 681799 38895 3423310 149229 0 0 3274081 12074859 711036898	23900000 706490000 75120000 75120000 4000 1000000 2900000 665000 400000 2556000 630000 458000 20000 3365000 100000 135000 100000	23900000 706490000 75120000 75120000 4000 1000000 2900000 655000 400000 556000 630000 458000 20000 3365000 100000 135000	28500000 729046000 82870000 82870000 4000 1045000 4200000 715000 450000 580000 700000 1158000 0 4384000 150000	29350000 739867000 84116000 84116000 4000 1045000 4235000 715000 450000 580000 700000 1158000 0 4384000 150000	30230000 751358000 85378000 85378000 4000 1045000 4300000 715000 450000 200000 65000 580000 700000 1158000 0 4382000
2121 S 301 S 22 U 2211 U 2211 U 202 T 203 V 204 E 205 F 0 0 206 M 209 S 210 C 211 C 214 G 0 0 0 0 0 0 0 0 0 0 0 0 0 0 0 0 0 0 0	Total Social Security Contributions Social Security Total Jse of Goods and Services Jse of Goods an	635410993 63551046 63551046 0 981672 4271968 582278 496028 65000 21250 587533 \$1507404 681799 38895 3423310 149229 0 0 3274081 12074859 711036898	706490000 75120000 75120000 4000 1000000 2900000 665000 400000 556000 630000 458000 20000 3365000 100000 135000	706490000 75120000 75120000 4000 1000000 2900000 665000 400000 556000 630000 458000 20000 3365000 100000 135000	729046000 82870000 82870000 4000 1045000 4200000 715000 450000 580000 700000 1158000 0 4384000 150000	739867000 84116000 84116000 4000 1045000 4235000 715000 450000 580000 700000 1158000 0 4384000 150000	751358000 85378000 85378000 4000 1045000 4300000 715000 450000 200000 65000 580000 700000 1158000 0 4382000
301 S	Total Jse of Goods and Services nd heavy equipment Jse of Goods and Services and Office Supplies Jse of Goods and Services expenses Jse of Goods and Services Jse of Goods and Complete Services Jse of Goods and Se	0 981672 4271968 582278 496028 65000 21250 587533 \$1507404 681799 38895 3423310 149229 0 0 3274081 12074859 711036898	75120000 75120000 75120000 4000 1000000 2900000 665000 400000 556000 630000 458000 20000 3365000 100000 135000	75120000 75120000 4000 1000000 2900000 665000 400000 200000 65000 556000 458000 20000 3365000 100000 135000	82870000 82870000 4000 1045000 4200000 715000 450000 200000 65000 580000 700000 1158000 0 4384000 150000	84116000 84116000 4000 1045000 4235000 715000 450000 200000 65000 580000 700000 1158000 0 4384000 150000	85378000 85378000 4000 1045000 4300000 715000 450000 200000 65000 580000 700000 1158000 0 4382000
22	Total Jse of Goods and Services Jse of Goods and Services Jse of Goods and Services Felecommunications Services Water Electricity Fuels Journal Heating 0 981672 4271968 582278 496028 65000 21250 587533 \$1507404 681799 38895 3423310 149229 0 0 3274081 12074859 711036898	75120000 4000 1000000 2900000 665000 400000 556000 630000 458000 20000 3365000 100000 135000	75120000 4000 1000000 2900000 665000 400000 200000 65000 458000 20000 3365000 100000 135000	82870000 4000 1045000 4200000 715000 450000 200000 65000 580000 700000 1158000 0 4384000 150000	84116000 4000 1045000 4235000 715000 450000 200000 65000 580000 700000 1158000 0 4384000 150000	85378000 4000 1045000 4300000 715000 450000 200000 65000 580000 700000 1158000 0 4382000	
22	Total Jse of Goods and Services Jse of Goods and Services Felecommunications Services Water Electricity Fuels Jool Heating Jool Saloon vehicles Jool Haming Heating Jool Saloon vehicles and heavy equipment Maintenance of Machines, furniture and coessories Stationery, Publications and Office Supplice Substances and raw materials (medicines othes, food, films, etc) Difficial Travel Missions Joods and services expenses Jool Education Quality Control Test Jool Education Quality Control Test Jool Fees and licenses Jool School activities Total Total of Activity Food - Scientific scholarships Description Dither Expenditures Scientific scholarships and training cours Total Total of Activity Food - Printing school textbood	0 981672 4271968 582278 496028 65000 21250 587533 \$1507404 681799 38895 3423310 149229 0 0 3274081 12074859 711036898	75120000 4000 1000000 2900000 665000 400000 556000 630000 458000 20000 3365000 100000 135000	75120000 4000 1000000 2900000 665000 400000 200000 65000 458000 20000 3365000 100000 135000	82870000 4000 1045000 4200000 715000 450000 200000 65000 580000 700000 1158000 0 4384000 150000	84116000 4000 1045000 4235000 715000 450000 200000 65000 580000 700000 1158000 0 4384000 150000	85378000 4000 1045000 4300000 715000 450000 200000 65000 580000 700000 1158000 0 4382000
2211	Jse of Goods and Services nd heavy equipment Jse of Goods and Services and Office Supplies Jse of Goods and Services expenses Jse of Goods and Services expenses Jse of Goods and Services expenses Jse of Goods and Services and Trucks Jse of Goods and Services and Trucks Jse of Goods and Services expenses Jse of Goods and Servi	0 981672 4271968 582278 496028 65000 21250 587533 \$1507404 681799 38895 3423310 149229 0 0 3274081 12074859 711036898	4000 1000000 2900000 665000 400000 200000 65000 556000 458000 20000 3365000 100000 135000	4000 1000000 2900000 665000 400000 200000 65000 556000 458000 20000 3365000 100000 135000	4000 1045000 4200000 715000 450000 200000 65000 580000 700000 1158000 0 4384000	4000 1045000 4235000 715000 450000 200000 65000 580000 700000 1158000 0 4384000 150000	4000 1045000 4300000 715000 450000 200000 65000 580000 700000 1158000 0 4382000
2211	Use of Goods and Services Telecommunications Services Water Electricity Fuels DOI Heating DO2 Saloon vehicles DO3 Transport vehicles and heavy equipment Maintenance of Machines, furniture and coessories Estationery, Publications and Office Supplie Esubstances and raw materials (medicines othes, food, films, etc) Difficial Travel Missions Goods and services expenses DO2 Education Quality Control Test DO32 Renting vehicles and trucks DO32 Renting vehicles and trucks DO32 School activities Total Total of Activity CO2 - Scientific scholarships Description Dother Expenditures Dother Current Expenditures Scientific scholarships and training cours Total Total of Activity CO3 - Printing school textbood	981672 4271968 582278 496028 65000 21250 587533 \$1507404 681799 38895 3423310 149229 0 0 3274081 12074859 711036898	1000000 2900000 665000 400000 200000 65000 556000 458000 20000 3365000 100000 135000	1000000 2900000 665000 400000 200000 65000 556000 458000 20000 3365000 100000 135000	1045000 4200000 715000 450000 200000 65000 580000 700000 1158000 0 4384000 150000	1045000 4235000 715000 450000 200000 65000 580000 700000 1158000 0 4384000 150000	1045000 4300000 715000 450000 200000 65000 580000 700000 1158000 0 4382000
202 T 203 V 204 E 205 F 0 0 0 0 0 0 0 0 0	Telecommunications Services Water Electricity Fuels DOI Heating DO2 Saloon vehicles DO3 Transport vehicles and heavy equipment Maintenance of Machines, furniture and occessories Stationery, Publications and Office Supplic Substances and raw materials (medicines oothes, food, films, etc) Difficial Travel Missions Goods and services expenses DO2 Education Quality Control Test DO32 Renting vehicles and trucks DO32 Renting vehicles and trucks DO32 School activities Total Total of Activity Other Expenditures Dither Current Expenditures Scientific scholarships and training cours Total Total of Activity 603 - Printing school textbook Total of Activity	981672 4271968 582278 496028 65000 21250 587533 \$1507404 681799 38895 3423310 149229 0 0 3274081 12074859 711036898	1000000 2900000 665000 400000 200000 65000 556000 458000 20000 3365000 100000 135000	1000000 2900000 665000 400000 200000 65000 556000 458000 20000 3365000 100000 135000	1045000 4200000 715000 450000 200000 65000 580000 700000 1158000 0 4384000 150000	1045000 4235000 715000 450000 200000 65000 580000 700000 1158000 0 4384000 150000	1045000 4300000 715000 450000 200000 65000 580000 700000 1158000 0 4382000
203 V 204 E 205 F 0 0 0 0 0 0 0 0 0	Water Electricity Fuels 001 Heating 002 Saloon vehicles 003 Transport vehicles and heavy equipment Maintenance of Machines, furniture and coessories Stationery, Publications and Office Supplie Substances and raw materials (medicines othes, food, films, etc) Official Travel Missions Goods and services expenses 020 Education Quality Control Test 032 Renting vehicles and trucks 084 Fees and licenses 092 School activities Total Total of Activity 602 - Scientific scholarships Description Other Expenditures Scientific scholarships and training cours Total Total of Activity 603 - Printing school textbool	981672 4271968 582278 496028 65000 21250 587533 \$1507404 681799 38895 3423310 149229 0 0 3274081 12074859 711036898	1000000 2900000 665000 400000 200000 65000 556000 458000 20000 3365000 100000 135000	1000000 2900000 665000 400000 200000 65000 556000 458000 20000 3365000 100000 135000	1045000 4200000 715000 450000 200000 65000 580000 700000 1158000 0 4384000 150000	1045000 4235000 715000 450000 200000 65000 580000 700000 1158000 0 4384000 150000	1045000 4300000 715000 450000 200000 65000 580000 700000 1158000 0 4382000
204 E	Electricity Fuels Dot	4271968 582278 496028 65000 21250 587533 \$1507404 681799 38895 3423310 149229 0 0 3274081 12074859 711036898	2900000 665000 400000 200000 65000 556000 630000 458000 20000 3365000 100000 135000	2900000 665000 400000 200000 65000 556000 630000 458000 20000 3365000 100000 135000	4200000 715000 450000 200000 65000 580000 700000 1158000 0 4384000 150000	4235000 715000 450000 200000 65000 580000 700000 1158000 0 4384000 150000	4300000 715000 450000 200000 65000 580000 700000 1158000 0 4382000
205 F 0 0 0 0 0 0 0 0 0	Fuels Total Total	582278 496028 65000 21250 587533 \$1507404 681799 38895 3423310 149229 0 0 3274081 12074859 711036898	665000 40000 20000 65000 556000 63000 458000 20000 3365000 100000 135000	665000 400000 200000 65000 556000 458000 20000 3365000 100000 135000	715000 450000 200000 65000 580000 700000 1158000 0 4384000 150000	715000 450000 200000 65000 580000 700000 1158000 0 4384000 150000	715000 450000 200000 65000 580000 700000 1158000 0 4382000
Activity : Group Item 28 C2821 C303 S404 S404	Heating	496028 65000 21250 587533 \$1507404 681799 38895 3423310 149229 0 0 0 3274081 12074859 711036898	400000 200000 65000 556000 630000 458000 20000 3365000 100000 135000	400000 200000 65000 556000 458000 20000 3365000 100000 135000	450000 200000 65000 580000 700000 1158000 0 4384000 150000	450000 200000 65000 580000 700000 1158000 0 4384000 150000	450000 200000 65000 580000 700000 1158000 0 4382000
Activity : Group Item 28 C2821 C303 S404 S404	Saloon vehicles Transport vehicles and heavy equipment Maintenance of Machines, furniture and coessories Stationery, Publications and Office Supplie Substances and raw materials (medicines othes, food, films, etc) Official Travel Missions Goods and services expenses Diagonal Education Quality Control Test Diagonal School activities Total Total of Activity 602 - Scientific scholarships Description Other Expenditures Other Current Expenditures Scientific scholarships and training cours Total Total of Activity 603 - Printing school textbool	65000 21250 587533 \$1507404 681799 38895 3423310 149229 0 0 0 3274081 12074859 711036898	200000 65000 556000 630000 458000 20000 3365000 100000 135000	200000 65000 556000 630000 458000 20000 3365000 100000 135000	200000 65000 580000 700000 1158000 0 4384000 150000	200000 65000 580000 700000 1158000 0 4384000 150000	200000 65000 580000 700000 1158000 0 4382000
Comp Item	Transport vehicles and heavy equipment Maintenance of Machines, furniture and Coessories Stationery, Publications and Office Supplie Substances and raw materials (medicines othes, food, films, etc) Official Travel Missions Goods and services expenses 020 Education Quality Control Test 032 Renting vehicles and trucks 084 Fees and licenses 092 School activities Total Total of Activity 602 - Scientific scholarships Description Other Expenditures Other Current Expenditures Scientific scholarships and training cours Total Total of Activity 603 - Printing school textbool	21250 587533 \$1507404 681799 38895 3423310 149229 0 0 3274081 12074859 711036898	65000 556000 630000 458000 20000 3365000 100000 135000	65000 556000 630000 458000 20000 3365000 100000 135000	65000 580000 700000 1158000 0 4384000 150000	65000 580000 700000 1158000 0 4384000 150000	65000 580000 700000 1158000 0 4382000
206 Mac 209 S 210 S C C C C C C C C C	Maintenance of Machines, furniture and ccessories Stationery, Publications and Office Supplic Substances and raw materials (medicines othes, food, films, etc) Official Travel Missions Goods and services expenses Diagonal School Quality Control Test Renting vehicles and trucks Diagonal School activities Total Total of Activity 602 - Scientific scholarships Description Other Expenditures Other Current Expenditures Scientific scholarships and training cours Total Total of Activity 603 - Printing school textbool	587533 \$1507404 681799 38895 3423310 149229 0 0 3274081 12074859 711036898	556000 630000 458000 20000 3365000 100000 135000	556000 630000 458000 20000 3365000 100000 135000	580000 700000 1158000 0 4384000 150000	580000 700000 1158000 0 4384000 150000	580000 700000 1158000 0 4382000
Activity : Group ttem 28 C2821 C303 S404 C404 C404	Ccessories Stationery, Publications and Office Supplies Substances and raw materials (medicines othes, food, films, etc) Official Travel Missions Goods and services expenses Diagonal Education Quality Control Test Renting vehicles and trucks Diagonal Education Quality Control Test Renting vehicles and trucks Diagonal Education Quality Control Test Control Test Total Total of Activity Control Test Total Total of Activity Control Test Contr	\$1507404 681799 38895 3423310 149229 0 0 3274081 12074859 711036898	630000 458000 20000 3365000 100000 135000	630000 458000 20000 3365000 100000 135000	700000 1158000 0 4384000 150000	700000 1158000 0 4384000 150000	700000 1158000 0 4382000
210 S C C C C C C C C C C C C C	Substances and raw materials (medicines othes, food, films, etc) Official Travel Missions Goods and services expenses D20 Education Quality Control Test D32 Renting vehicles and trucks D84 Fees and licenses D92 School activities Total Total of Activity 602 - Scientific scholarships Description Other Expenditures Other Current Expenditures Scientific scholarships and training cours Total Total of Activity 603 - Printing school textbook	38895 3423310 149229 0 0 3274081 12074859 711036898	458000 20000 3365000 100000 135000 100000	458000 20000 3365000 100000 135000	1158000 0 4384000 150000	1158000 0 4384000 150000	1158000 0 4382000
Activity : Group Item	othes, food, films, etc) Official Travel Missions Goods and services expenses 202 Education Quality Control Test 2032 Renting vehicles and trucks 2084 Fees and licenses 2092 School activities Total Total of Activity 602 - Scientific scholarships Description Other Expenditures Other Current Expenditures Scientific scholarships and training cours Total Total of Activity 603 - Printing school textbook	38895 3423310 149229 0 0 3274081 12074859 711036898	20000 3365000 100000 135000 100000	20000 3365000 100000 135000	0 4384000 150000	0 4384000 150000	0 4382000
213 C	Official Travel Missions Goods and services expenses Diagonal Services expenses Diagonal Services expenses Diagonal Services expenses Diagonal Services and trucks Diagonal Services Diagonal Services Total Total of Activity 602 - Scientific scholarships Description Diagonal Diago	3423310 149229 0 0 3274081 12074859 711036898	3365000 100000 135000 100000	3365000 100000 135000	4384000 150000	4384000 150000	4382000
214 G	Goods and services expenses Description	3423310 149229 0 0 3274081 12074859 711036898	3365000 100000 135000 100000	3365000 100000 135000	4384000 150000	4384000 150000	4382000
Activity: Group Item 28 C 2821 C 303 S Activity: Group Item 22 U	Renting vehicles and trucks Fees and licenses School activities Total Total of Activity 602 - Scientific scholarships Description Other Expenditures Other Current Expenditures Scientific scholarships and training cours Total Total of Activity 603 - Printing school textbook	149229 0 0 3274081 12074859 711036898	100000 135000 100000	100000 135000	150000	150000	
Activity : Group ttem 28	Total Total of Activity 602 - Scientific scholarships Description Other Expenditures Other Current Expenditures Scientific scholarships and training cours Total Total of Activity 603 - Printing school textbook	0 3274081 12074859 711036898	100000		004000	004000	
Activity : Group Item 28 C 2821 C 303 S Activity : Group Item 22 U	Total Total of Activity 602 - Scientific scholarships Description Other Expenditures Other Current Expenditures Scientific scholarships and training cours Total Total of Activity 603 - Printing school textbook	3274081 12074859 711036898		400000	934000	934000	932000
Activity : Group Item 28 C 2821 C 303 S Activity : Group Item 22 U	Total Total of Activity 602 - Scientific scholarships Description Other Expenditures Other Current Expenditures Scientific scholarships and training cours Total Total of Activity 603 - Printing school textbook	12074859 711036898	3030000	100000	100000	100000	100000
Group ttem	Total of Activity 602 - Scientific scholarships Description Other Expenditures Other Current Expenditures Scientific scholarships and training cours Total Total of Activity 603 - Printing school textbook	711036898		3030000	3200000	3200000	3200000
Group ttem	Other Expenditures Other Current Expenditures Scientific scholarships and training cours Total Total of Activity 603 - Printing school textbook		9598000	9598000	12786000	12821000	12884000
Group ttem	Description Other Expenditures Other Current Expenditures Scientific scholarships and training cours Total Total of Activity 603 - Printing school textbook	and authors	791208000	791208000	824702000	836804000	849620000
Group ttem	Description Other Expenditures Other Current Expenditures Scientific scholarships and training cours Total Total of Activity 603 - Printing school textbook	anu cultura	l relations				
28	Other Expenditures Other Current Expenditures Scientific scholarships and training cours Total Total of Activity 603 - Printing school textbook			Re-estimated	Catina at a d	In dia ativa	la dia ativa
28	Other Current Expenditures Scientific scholarships and training cours Total Total of Activity 603 - Printing school textbook	Actual	Estimated	2021	Estimated	Indicative 2023	Indicative
2821	Other Current Expenditures Scientific scholarships and training cours Total Total of Activity 603 - Printing school textbook	2020	2021	2021	2022	2023	2024
Activity : Group Item	Scientific scholarships and training cours Total Total of Activity 603 - Printing school textboo						
Activity : Group Item 22 U	Total Total of Activity 603 - Printing school textboo						
Group Item 22 U	Total of Activity 603 - Printing school textboo	9674109	1430000	1430000	1120000	1120000	1120000
Group Item 22 U	603 - Printing school textboo	674109	1430000	1430000	1120000	1120000	1120000
Group Item 22 U	603 - Printing school textboo	674109	1430000	1430000	1120000	1120000	1120000
Group Item 22 U							
22 U	Description	1		Do cotive etc. !	F. (1)		
22 U		Actual	Estimated	Re-estimated	Estimated	Indicative	Indicative
		2020	2021	2021	2022	2023	2024
	Jse of Goods and Services				<u></u>		
2211 U	Jse of Goods and Services						
	Stationery,Publications and Office Supplic	s7878694	9000000	9000000	0	0	0
	Total	7878694	9000000				0
	Total of Activity	7878694	9000000		0	0	0
A ativitar :							
Activity :	604 - Additional education					T	
ltam.	Description	Actual	Estimated	Re-estimated	Estimated	Indicative	Indicative
Group Item		2020	2021	2021	2022	2023	2024
21 C	Compensations of Employees						
	Salaries, Wages and Allowances						
	Overtime Allowance						I .
		5085069	6000000	6000000	9000000	900000	900000
, , , , ,	001 Further education	5985968 5985968	6000000				9000000
	001 Further education Total	5985968 5985968 5985968	6000000 6000000		9000000	9000000	9000000 9000000 9000000

Current Expenditures According to Program and Activities for the Years 2020 - 2024 Chapter: 2501 - Ministry of Education (In

•		<u> </u>						(111 000)
Progra	am :	4425 - Primary Education						
Activi	ty :	607 - School Nutrition						
Group	Item	Description	Actual 2020	Estimated 2021	Re-estimated 2021	Estimated 2022	Indicative 2023	Indicative 2024
22		Use of Goods and Services						
2211		Use of Goods and Services						
	210	Substances and raw materials (medicines, clothes, food, films, etc)	2128039	2795000	2795000	3300000	3300000	3300000
		027 Living supply	2128039	2795000	2795000	3300000	3300000	3300000
		Total	2128039	2795000	2795000	3300000	3300000	3300000
		Total of Activity	2128039	2795000	2795000	3300000	3300000	3300000
		Total of Program	727703708	810433000	810433000	838122000	850224000	863040000

Progr	am ·	4430 - Secondary Education						(111 3D3)
		<u> </u>						
Activi	ty :		f secondar	y education				
Group	Item	Description	Actual 2020	Estimated 2021	Re-estimated 2021	Estimated 2022	Indicative 2023	Indicative 2024
21		Compensations of Employees				•		
2111		Salaries, Wages and Allowances						
	101	<u> </u>	3188807	700000	700000	400000	300000	200000
	102	Unclassified Employees	15140257	_			11800000	1200000
	105	Personal Cost of Living Allowance	15699934				9350000	9400000
	106	Family Cost of Living Allowance	1163503	1200000			1400000	1420000
	111	Additional Allowance	26994311				43250000	43900000
	120	Contract Employees	1748928				7110000	7200000
	<u></u>	Total	63935740	62150000	62150000	72300000	73210000	74120000
2121		Social Security Contributions						
	301	Social Security	24000000	10000000	10000000	10300000	10455000	10611000
			24000000	10000000	10000000	10300000	10455000	10611000
22		Use of Goods and Services	- 1000000	1.000000			100000	
				1				
2211		Use of Goods and Services						
	202	Telecommunications Services	0	5000	5000		5000	5000
	203		295621					350000
	204	Electricity Fuels	1479911					2150000
	205	001 Heating	170334 49999	225000 150000	225000 150000		265000 185000	265000 185000
		003 Transport vehicles and heavy equipment	120335				60000	60000
	206	Maintenance of Machines, furniture and	0	15000			20000	20000
	206	accessories	9843	10000	10000	20000	20000	20000
		Stationery, Publications and Office Supplies	426519	335000	335000	310000	310000	310000
	210	Substances and raw materials (medicines,		_			22000	22000
		clothes, food, films, etc)						
	214	Goods and services expenses	0	20000			20000	20000
			0				20000	20000
			2404125	2417000	2417000	3082000	3112000	3142000
28		Other Expenditures						
2821		Other Current Expenditures						
	303	Scientific scholarships and training course	5 0	15000	15000	15000	15000	15000
	000	Total	0	15000			15000	15000
			90339865	74582000	74582000	85697000	86792000	87888000
A 41 1		•		002000	002000		00.02000	0.00000
Activi	ty :	602 - General Secondary Exar	nination					
Group	Item	Description	Actual 2020	Estimated 2021	Re-estimated 2021	Estimated 2022	Indicative 2023	Indicative 2024
		11						
22		Use of Goods and Services						
2211		Use of Goods and Services						
	206	accessories	49636	62000	62000	70000	70000	70000
	209	Stationery, Publications and Office Supplies		300000	300000		340000	340000
	214		10789445				17600000	17800000
			673461				800000	800000
		016 Wages for workers on General Secondary School Examinations	10115984	13000000	13000000	16000000	16800000	17000000
			11139054	14262000	14262000	17210000	18010000	18210000
			11139054	14262000			18010000	18210000
Activi	tv :		. 1 1 3 3 3 3 4	7-202000	. 4202000	.7210000	.001000	10000
			A 04	Entire star!	Re-estimated	Catinastas	India attra	Indication
Group	Item	Description	Actual 2020	Estimated 2021	2021	Estimated 2022	Indicative 2023	Indicative 2024
21		Compensations of Employees						
				+			1	
2111		Salaries, Wages and Allowances						
	110	Overtime Allowance	2999836				5000000	5000000
		001 Further education	2999836					5000000
			2999836	3000000				5000000
		Total of Activity	2999836	3000000	3000000	5000000	5000000	5000000
		Total of Program	104478755	91844000	91844000	107907000	109802000	111098000

Current Expenditures According to Program and Activities for the Years 2020 - 2024 Chapter: 2501 - Ministry of Education (In

Chapt	.е	2301 - Willistry Of Education						(IN JUS)
Progra	am :	4435 - Literacy Elimination and Ac	lult Educati	on				,
Activi	ty :	601 - Teaching the elderly and	lilliteracy					
Group	Item	Description	Actual 2020	Estimated 2021	Re-estimated 2021	Estimated 2022	Indicative 2023	Indicative 2024
21		Compensations of Employees						
2111		Salaries, Wages and Allowances						
	116	Employees' Bonuses	346677	350000	350000	350000	350000	350000
		Total	346677	350000	350000	350000	350000	350000
22		Use of Goods and Services						
2211		Use of Goods and Services						
	205	Fuels	2500	10000	10000	10000	10000	10000
		001 Heating	2500	10000	10000	10000	10000	10000
	209	Stationery, Publications and Office Supplies	113585	150000	150000	150000	150000	150000
		Total	116085	160000	160000	160000	160000	160000
		Total of Activity	462762	510000	510000	510000	510000	510000
		Total of Program	462762	510000	510000	510000	510000	510000
		Total of Chapter	925868525	963459000	963459000	1013551000	1028722000	1043525000

Overall Summary of Capital Expenditures for the Years 2020 - 2024

napto	er:	2501 Ministry of Education				_		(IN JUS
Group	Item	Description	Actual 2020	Estimated 2021	Re-estimated 2021	Estimated 2022	Indicative 2023	Indicative 2024
		Expenditures						
22		Use of Goods and Services						
2211		Use of Goods and Services						
	510	Buildings and facilities repair and maintenanc	e 6323804	6931000	6656000	7392000	8695000	10725000
	512	Operating and Sustaining Expenditures	15116204	18569000	12039000	27196000	21845000	22545000
		Total	21440008	25500000	18695000	34588000	30540000	33270000
25		Subsidies						
2511		Subsidies to Public Corporations						
	520	Subsidies to non-financial public corporations/capital	0	15900000	15900000	20500000	20200000	19200000
		Total	0	15900000	15900000	20500000	20200000	19200000
28		Other Expenditures						
2822		Other Capital Expenditures						
	504	Studies, Research and Consultations	89866	303000	303000	1302000	435000	570000
		Total	89866	303000	303000	1302000	435000	570000
		Fixed Assets						
31		Non-financial Assets						
3111		Buildings and Constructions						
	508	Works and Constructions	36308190	42523000	33376000	48294000	54551000	60986000
		Total	36308190	42523000	33376000	48294000	54551000	60986000
3112		Devices, Machinery and Equipment						
	505	Equipment, Machines and Devices	694495	8646000	3546000	7665000	7505000	7540000
		Total	694495	8646000	3546000	7665000	7505000	7540000
3113		Other Fixed Assets						
	511	Equipping and furnishing	1034996	2210000	1660000	2419000	2365000	2365000
		Total	1034996	2210000	1660000	2419000	2365000	2365000
3122		Inventories						
	503	Materials and supplies	0	80000	80000	80000	80000	80000
		Total	0	80000	80000	80000	80000	80000
3141		Lands						
	507	Lands	706724	2867000	2825000	3152000	3031000	2330000
		Total	706724	2867000	2825000	3152000	3031000	2330000
		Total of Chapter	60274279	98029000	76385000	118000000	118707000	126341000

Chapter: 2501 Ministry of Education (In JDs) **Administration and Support Services** Program Sustaining and Operating Educational Services **Project** Fund Source 102001 Capital (Treasury) Estimated Re-estimated Estimated Indicative Indicative Description Actual Group item Use of Goods and Services Use of Goods and Services Buildings and facilities repair and maintenance **Buildings and facilities maintenance** Total of Item **Operating and Sustaining Expenditures** Operating systems and software Total of Item Other Expenditures Other Capital Expenditures Studies, Research and Consultations Studies, researches and design Total of Item Non-financial Assets Devices, Machinery and Equipment **Equipment, Machines and Devices** Computers and accessories Total of Item Other Fixed Assets **Equipping and furnishing** Furnishing and equipping the buildings and facilities Total of Item Total of Project / Treasury **Development of the Educational Information Management System Project** Fund Source 102001 Capital (Treasury) Description **Actual** Estimated Re-estimated Estimated Indicative Indicative Group item Use of Goods and Services Use of Goods and Services Operating and Sustaining Expenditures Capacity building expenses Operating systems and software Total of Item Total of Project / Treasury National Center for Curriculum Development **Project** Fund Source 102001 Capital (Treasury) Description Estimated Re-estimated Estimated Indicative Indicative Actual Group item Subsidies Subsidies to Public Corporations Subsidies to non-financial public corporations/capital **National Center for Curriculum Development** Total of Item

Total of Project / Treasury

Capital Expenditures According to Program and Projects for the Years 2020 - 2024

Ministry of Education Chapter: 2501 (In JDs) **Administration and Support Services** Program 4401 Training and developing the teachers 011 **Project** Fund Source 102001 Capital (Treasury) Estimated Re-estimated Estimated Indicative Indicative Description Actual Group item 2020 2021 2021 2022 2023 2024 22 Use of Goods and Services 2211 Use of Goods and Services 512 **Operating and Sustaining Expenditures** 008 Qualification and training expenses 2000000 1000000 2000000 2000000 2000000 Total of Item 2000000 1000000 2000000 2000000 2000000 2000000 2000000 2000000 1000000 2000000 Total of Project / Treasury Establishing buildings for Education Directorates in Mafraq governorate 701 **Project** Fund Source 102001 Capital (Treasury) Estimated Re-estimated Estimated Indicative Indicative Description Actual 2022 Group item 2020 2021 2021 2023 2024 31 Non-financial Assets **Buildings and Constructions** 3111 508 **Works and Constructions** 013 Construction of buildings 650000 650000 150000 300000 1100000 599762 599762 650000 650000 150000 300000 1100000 Total of Item 150000 300000 1100000 650000 650000 Total of Project / Treasury 599762 Establishing building for Education Directorate of Russayfah district / Zarqa Governorate 703 **Project** Fund Source 102001 Capital (Treasury) Estimated Re-estimated Estimated Description Indicative Indicative Actual Group item 2020 2021 2021 2022 2023 2024 31 Non-financial Assets 3111 **Buildings and Constructions** 508 Works and Constructions 013 Construction of buildings 100000 800000 800000 Total of Item 100000 Total of Project / Treasury 0 100000 800000 806549 4210000 3210000 4986000 5085000 5585000 **Total of Program**

Chapter: 2501 Ministry of Education (In JDs)

	apter		etional Education						(111 308
	ogram	-	ational Education						
	oject		ational Education Program Ad	Iministration	Project				
Fund	Sourc	e102001	Capital (Treasury)						
Group	item		Description	Actual 2020	Estimated 2021	Re-estimated 2021	Estimated 2022	Indicative 2023	Indicative 2024
22		Use of Good	s and Services						
2211			s and Services						
	510		d facilities repair and maintenance	•					
	007	School build	ings maintenance	0		271000		290000	290000
			Total of Item	0	271000	271000	290000	290000	290000
	512		d Sustaining Expenditures						
	800	Qualification	and training expenses	0	25000	25000	20000	20000	20000
	017	Promotion, a	dvertising and awareness	395	5000	5000	10000	10000	10000
			Total of Item	395	30000	30000	30000	30000	30000
31		Non-financia	al Assets						
3112		Devices, Mac	chinery and Equipment						
	505		Machines and Devices						
	004	Educational	devices and equipment	147300	290000	290000	300000	300000	300000
	006	Public safety	devices and equipment	17593	100000	100000	60000	60000	60000
			Total of Item	164893	390000	390000	360000	360000	360000
3113		Other Fixed A	Assets						
	511	Equipping ar	nd furnishing						
	003	Furnishing a	nd equipping school buildings	15162	140000	140000	150000	150000	150000
			Total of Item	15162	140000	140000	150000	150000	150000
3122		Inventories							
	503	Materials and supplies							
	004	School suppl	lies	0	75000	75000	75000	75000	75000
			Total of Item	0	75000	75000	75000	75000	75000
			Total of Project / Treasury	180450	906000	906000	905000	905000	905000
Pr	oject	002 Add	ditions to Vocational Education		ildings				
		e102001	Capital (Treasury)						
una		102001	Description Description	Actual	Estimated	Re-estimated	Estimated	Indicative	Indicative
Group	item		Description	2020	2021	2021	2022	2023	2024
31		Non-financia	al Assets						
3111		Buildings and	I Constructions						
	508	Works and C	onstructions						
	006	School exten	nsions	249999	350000	350000	300000	300000	300000
	014	Buildings ext	tensions	200000	480000	480000	350000	350000	350000
			Total of Item	449999	830000	830000	650000	650000	650000
3112		Devices, Mac	chinery and Equipment						
	505		Machines and Devices						
	004	Educational	devices and equipment	30972	300000	300000	250000	250000	250000
			Total of Item	30972	300000	300000	250000	250000	250000
3113		Other Fixed A							
	511	Equipping ar							
	003		nd equipping school buildings	195	100000	25000	100000	50000	50000
			Total of Item	195		25000	100000		50000
			Total of Project / Treasury		1230000	1155000	1000000	950000	950000
			Total of Floject / Heasury	701100	.20000		. 555566	55000	20000

Chapter: 2501 Ministry of Education (In JDs)

								()
Pro	gram	4405 Vocational Education						
Pr	oject	703 Establishing vocational school an	d its facilities	in Southern	Aghwar / Ka	arak governo	rate	
Fund	Sourc	e102001 Capital (Treasury)						
Group	item	Description	Actual 2020	Estimated 2021	Re-estimated 2021	Estimated 2022	Indicative 2023	Indicative 2024
31		Non-financial Assets						
3111		Buildings and Constructions						
	508	Works and Constructions						
	005	Construction of school buildings	0	0	0	0	50000	150000
		Total of Item	0	0	0	0	50000	150000
		Total of Project / Treasury	0	0	0	0	50000	150000
Pr	oject	704 Establishing schools and classro	om additions	for vocationa	al education	in the Capita	I Governorat	e
		e102001 Capital (Treasury)						
Group	item	Description	Actual 2020	Estimated 2021	Re-estimated 2021	Estimated 2022	Indicative 2023	Indicative 2024
31		Non-financial Assets						
3111		Buildings and Constructions						
	508	Works and Constructions						
	005	Construction of school buildings	150000	50000	50000	50000	0	0
		Total of Item	150000	50000	50000	50000	0	0
		Total of Project / Treasury	150000	50000	50000	50000	0	0
		Total of Program	811616	2186000	2111000	1955000	1905000	2005000

Chapter: 2501 Ministry of Education (In JDs) 4410 Social, Sports and Educational Activities Program Social, Sport and Educational Activities Program Administration Project **Project** Fund Source 102001 Capital (Treasury) Estimated Re-estimated Estimated Indicative Description Indicative Actual Group item Use of Goods and Services Use of Goods and Services Buildings and facilities repair and maintenance **Buildings repair and renovation** Total of Item Non-financial Assets Devices, Machinery and Equipment **Equipment, Machines and Devices** Educational devices and equipment Total of Item Other Fixed Assets **Equipping and furnishing** Furnishing and equipping school buildings Furnishing and equipping sports facilities and Furnishing and equipping cultural centers and theaters Total of Item Total of Project / Treasury King Abdullah II Award for Physical Fitness **Project** Fund Source 102001 Capital (Treasury) Estimated Re-estimated Estimated Indicative Description Indicative Actual Group item Use of Goods and Services Use of Goods and Services **Operating and Sustaining Expenditures** Capacity building expenses Conferences, celebrations and workshops Total of Item Non-financial Assets Devices, Machinery and Equipment **Equipment, Machines and Devices** Sports gear Total of Item **Total of Project / Treasury** Al Hussein Camps for Voluntary Work **Project** Fund Source 102001 Capital (Treasury) Estimated Re-estimated Estimated Indicative Indicative Description Actual Group item Use of Goods and Services Use of Goods and Services **Operating and Sustaining Expenditures** Capacity building expenses Total of Item Total of Project / Treasury

Chapter: 2501 Ministry of Education (In JDs)

Pro	gram	n 4410 Social, Sports and Educational Activities										
Project		701 Estal	701 Establishing The teachers' club / Jerash governorate									
Fund	Sourc	e102001 Capital (Treasury)										
Group	item		Description	Actual 2020	Estimated 2021	Re-estimated 2021	Estimated 2022	Indicative 2023	Indicative 2024			
31		Non-financial	Assets									
3111		Buildings and	Constructions									
	508	Works and Co	Works and Constructions									
	013	13 Construction of buildings		99466	0	0	0	0	0			
	Total of Item			99466	0	0	0	0	0			
	Total of Project / Treasury			99466	0	0	0	0	0			
			Total of Program	764859	850000	520000	870000	870000	870000			

Chapter: 2501 Ministry of Education (In JDs)

Pro	gram	4415 Special Education						
	oject		istration Pro	ject				
		ce102001 Capital (Treasury)		<u>* </u>				
Group	item	Description	Actual 2020	Estimated 2021	Re-estimated	Estimated 2022	Indicative 2023	Indicative 2024
22		Use of Goods and Services						
2211		Use of Goods and Services						
	510	Buildings and facilities repair and maintenance						
	800	Buildings and facilities maintenance	0	60000	60000	500000	500000	500000
		Total of Item	0	60000	60000	500000	500000	500000
31		Non-financial Assets						
3112		Devices, Machinery and Equipment						
	505	Equipment, Machines and Devices						
	001	Computers and accessories	0	20000	20000	20000	20000	20000
	004	Educational devices and equipment	765	50000	50000	50000	50000	50000
		Total of Item	765	70000	70000	70000	70000	70000
3113		Other Fixed Assets						
	511	Equipping and furnishing						
	003	Furnishing and equipping school buildings	0	70000	70000	70000	70000	70000
		Total of Item	0	70000	70000	70000	70000	70000
3122		Inventories						
	503	Materials and supplies						
	004	School supplies	0	5000	5000	5000	5000	5000
		Total of Item	0	5000	5000	5000	5000	5000
		Total of Project / Treasury	765	205000	205000	645000	645000	645000
		Total of Program	765	205000	205000	645000	645000	645000

Chapter: 2501 **Ministry of Education** (In JDs) Kindergarten Education Program Kindergarten Education Program Administration Project **Project** Fund Source 102001 Capital (Treasury) Estimated Re-estimated Estimated Indicative Indicative Description Actual Group item Use of Goods and Services Use of Goods and Services Buildings and facilities repair and maintenance School buildings maintenance Total of Item **Operating and Sustaining Expenditures** Qualification and training expenses b Operating systems and software n Promotion, advertising and awareness Total of Item Total of Project / Treasury Classrooms additions to kindergartens **Project** Fund Source 102001 Capital (Treasury) Description Actual Estimated Re-estimated Estimated Indicative Indicative Group item Non-financial Assets **Buildings and Constructions** Works and Constructions School extensions Total of Item Other Fixed Assets **Equipping and furnishing** Furnishing and equipping school buildings Total of Item Total of Project / Treasury Classrooms additions to kindergarten in Irbid governorate **Project** Fund Source 102001 Capital (Treasury) Estimated Re-estimated Estimated Indicative Actual Description Indicative Group item Non-financial Assets **Buildings and Constructions** Works and Constructions School extensions Total of Item D Total of Project / Treasury Classrooms additions to kindergarten in Mafrag governorate **Project** Fund Source 102001 Capital (Treasury) Estimated Re-estimated Estimated Indicative Indicative Description Actual Group item Non-financial Assets Buildings and Constructions Works and Constructions School extensions n **Total of Item Total of Project / Treasury**

Chapter: 2501 Ministry of Education (In JDs)

	apto.		•						(050
Pro	ogram	4420 Kinde	ergarten Education						
Pr	oject	706 Class	rooms additions to classroon	ns in Ma'an G	Sovernorate				
Fund	Sourc	e102001	Capital (Treasury)						
Group	item		Description	Actual 2020	Estimated 2021	Re-estimated 2021	Estimated 2022	Indicative 2023	Indicative 2024
31		Non-financial	Assets						
3111		Buildings and C	Constructions						
	508	Works and Cor	nstructions						
	006	School extensi	ions	0	0	0	150000	300000	180000
			Total of Item	0	0	0	150000	300000	180000
		T	otal of Project / Treasury	0	0	O	150000	300000	180000
Pr	oject	707 Estab	olishment and classrooms add	litions to kin	dergartens ir	Aqaba Gov	ernorate		
Fund	Sourc	e102001	Capital (Treasury)						
Group	item		Description	Actual 2020	Estimated 2021	Re-estimated 2021	Estimated 2022	Indicative 2023	Indicative 2024
31		Non-financial	Assets						
3111		Buildings and C	Constructions						
	508	Works and Cor	nstructions						
	006	006 School extensions		0	0	0	72000	48000	0
		Total of Item			0	0	72000	48000	0
	Total of Project / Treasury			0	0	0	72000	48000	0
			Total of Program	1031592	3005000	2380000	3082000	3268000	3005000

Ministry of Education Chapter: 2501 (In JDs) 4425 Primary Education Program **Primary Education Program Administration Project Project** Fund Source 102001 Capital (Treasury) Estimated Re-estimated Estimated Indicative Indicative Description Actual Group item Use of Goods and Services Use of Goods and Services **Operating and Sustaining Expenditures** Capacity building expenses Total of Item Total of Project / Treasury Constructing and adding classrooms to primary education **Project** Fund Source 102001 Capital (Treasury) Estimated Re-estimated Estimated Indicative Description Actual Indicative Group item Non-financial Assets **Buildings and Constructions** Works and Constructions School extensions Construction of buildings Total of Item Lands Lands Lands expropriation and purchase **Total of Item** Total of Project / Treasury Maintenance and repairs for the primary education buildings **Project** Fund Source 102001 Capital (Treasury) Estimated Re-estimated Estimated Indicative Indicative Description Actual Group item Use of Goods and Services Use of Goods and Services Buildings and facilities repair and maintenance School buildings maintenance Total of Item **Total of Project / Treasury** Equipping and furnishing school buildings **Project** Fund Source 102001 Capital (Treasury) Estimated Re-estimated **Estimated** Description Actual Indicative Indicative Group item Non-financial Assets Devices, Machinery and Equipment **Equipment, Machines and Devices** Computers and accessories **Educational devices and equipment** Sports gear Electrical devices and equipment Total of Item Other Fixed Assets **Equipping and furnishing** Furnishing and equipping school buildings Total of Item **Total of Project / Treasury**

Chapter: 2501 **Ministry of Education** (In JDs) 4425 Primary Education Program Construction of 60 schools **Project** Fund Source 102001 Capital (Treasury) Estimated Re-estimated Estimated Indicative Indicative Description Actual Group item Non-financial Assets **Buildings and Constructions Works and Constructions** Construction of school buildings Total of Item Total of Project / Treasury **Development of the Directorate and school Project** Fund Source 102001 Capital (Treasury) Description Actual Estimated Re-estimated Indicative Indicative Group item Use of Goods and Services Use of Goods and Services **Operating and Sustaining Expenditures** Capacity building expenses **Total of Item** Total of Project / Treasury Establishing schools buildings/ Cities and Villages Development Bank **Project** Fund Source 102001 Capital (Treasury) Estimated Re-estimated Estimated Indicative Indicative Description **Actual** Group item Non-financial Assets **Buildings and Constructions** Works and Constructions Construction of school buildings Total of Item Total of Project / Treasury **National Program for the Training of School Students Project** Fund Source 102001 Capital (Treasury) Estimated Re-estimated Estimated Description Actual Indicative Indicative Group item Use of Goods and Services Use of Goods and Services **Operating and Sustaining Expenditures** Capacity building expenses Total of Item **Total of Project / Treasury** Construction of 25 primary schools **Proiect** Fund Source 102001 Capital (Treasury) Description Actual Estimated Re-estimated Estimated Indicative Indicative Group item Non-financial Assets **Buildings and Constructions** Works and Constructions Construction of school buildings Total of Item Total of Project / Treasury

Chapter: 2501 Ministry of Education (In JDs) 4425 Primary Education Program Establishing schools for primary education / Outcomes of Mecca summit / Kuwaiti loan **Project** Fund Source 102001 Capital (Treasury) Estimated Re-estimated Estimated Indicative Indicative Description Actual Group item Non-financial Assets **Buildings and Constructions** Works and Constructions Construction of school buildings Total of Item Fund Source 103017 **Kuwait Fund For Arab Economic Development** Estimated Re-estimated Estimated Indicative Actual Indicative Description Group item Non-financial Assets **Buildings and Constructions** Works and Constructions Construction of school buildings Total of Item **Total of Project / Treasury** Total of Project / Loans Total of Project Maintenance of schools in the Southern Jordan Valley District **Project** Fund Source 102001 Capital (Treasury) Description Estimated Re-estimated Estimated Indicative Indicative Actual Group item Use of Goods and Services Use of Goods and Services Buildings and facilities repair and maintenance School buildings maintenance Total of Item Total of Project / Treasury Purchase lands to establish the Shqira Primary School **Project** Fund Source 102001 Capital (Treasury) Estimated Re-estimated Estimated Indicative Indicative Description Actual Group item Non-financial Assets Lands Lands Lands expropriation and purchase Total of Item Total of Project / Treasury Printing textbooks **Project** Fund Source 102001 Capital (Treasury) Description Actual Estimated Re-estimated Estimated Indicative Indicative Group item Use of Goods and Services Use of Goods and Services Operating and Sustaining Expenditures School textbooks costs Total of Item **Total of Project / Treasury** n

Chapter: 2501 **Ministry of Education** (In JDs) 4425 Primary Education Program Establishing school buildings for the basic education /Saudi Fund for Development loan **Project** Fund Source 102001 Capital (Treasury) Estimated Re-estimated Estimated Indicative Indicative Description Actual Group item Non-financial Assets **Buildings and Constructions Works and Constructions** Construction of school buildings Total of Item Fund Source 103015 Saudi Development Fund Estimated Re-estimated Estimated Indicative Description **Actual** Indicative Group item Non-financial Assets **Buildings and Constructions** Works and Constructions Construction of school buildings n Total of Item **Total of Project / Treasury** Total of Project / Loans b Total of Project 0 Establishing schools for primary education in Irbid governorate **Project** Fund Source 102001 Capital (Treasury) Description Actual Estimated Re-estimated Estimated Indicative Indicative Group item Other Expenditures Other Capital Expenditures Studies, Research and Consultations Studies, consultations and engineering diagrams0 Total of Item Non-financial Assets **Buildings and Constructions** Works and Constructions Construction of school buildings Total of Item Lands Lands Lands expropriation and purchase Total of Item Total of Project / Treasury Classrooms additions to primary education in Irbid governorate **Project** Fund Source 102001 Capital (Treasury) Estimated Re-estimated Estimated Indicative Indicative Description **Actual** Group item Non-financial Assets **Buildings and Constructions** Works and Constructions School extensions **Total of Item** Total of Project / Treasury

Ministry of Education Chapter: 2501 (In JDs) 4425 Primary Education Program Maintenance of a number of Qasbah schools in Irbid Governorate 703 **Project** Fund Source 102001 Capital (Treasury) Estimated Re-estimated Estimated Indicative Indicative Description Actual Group item 2020 2021 2021 2022 2023 2024 Use of Goods and Services 22 2211 Use of Goods and Services 510 Buildings and facilities repair and maintenance 007 School buildings maintenance 199810 612000 612000 Total of Item 199810 612000 612000 0 0 199810 612000 612000 Total of Project / Treasury 0 Establishing various school facilities for primary education in Irbid Governorate 704 **Project** Fund Source 102001 Capital (Treasury) Estimated Re-estimated Estimated Indicative Indicative Description Actual Group item 2020 2021 2021 2022 2023 2024 31 Non-financial Assets **Buildings and Constructions** 3111 508 **Works and Constructions** 013 Construction of buildings 148882 0 0 148882 Total of Item 0 0 148882 0 Total of Project / Treasury O 0 Establishing schools for primary education in Mafraq governorate 705 **Project** Fund Source 102001 Capital (Treasury) Description Estimated Re-estimated Estimated Indicative Indicative **Actual** Group item 2020 2021 2021 2022 2023 2024 28 Other Expenditures 2822 Other Capital Expenditures 504 Studies, Research and Consultations 015 Studies, consultations and engineering diagrams0 100000 100000 150000 150000 300000 100000 100000 150000 150000 300000 Total of Item 31 Non-financial Assets **Buildings and Constructions** 3111 508 Works and Constructions Construction of school buildings 005 800000 100000 100000 50000 622067 995000 995000 800000 100000 100000 50000 Total of Item 622067 622067 1095000 900000 250000 250000 350000 Total of Project / Treasury Classrooms additions to primary education in Mafrag governorate **Project** 706 Fund Source 102001 Capital (Treasury) Estimated Re-estimated **Estimated** Description Actual Indicative Indicative Group item 2020 2021 2022 2023 2024 2021 Non-financial Assets 31 3111 **Buildings and Constructions** 508 **Works and Constructions** 006 School extensions 289920 170000 170000 1095000 555000 0 Total of Item 289920 170000 170000 1095000 555000 Total of Project / Treasury 289920 170000 170000 1095000 555000

Ministry of Education Chapter: 2501 (In JDs) 4425 Primary Education Program Establishing schools for primary education in Jerash governorate 707 **Project** Fund Source 102001 Capital (Treasury) Estimated Re-estimated Estimated Indicative Indicative Description Actual Group item 2020 2021 2021 2022 2023 2024 28 Other Expenditures 2822 Other Capital Expenditures 504 Studies, Research and Consultations 015 Studies, consultations and engineering diagrams0 50000 50000 60000 Total of Item 50000 50000 60000 0 31 Non-financial Assets 3111 **Buildings and Constructions** 508 **Works and Constructions** 005 Construction of school buildings 150000 170000 700000 500000 149641 150000 150000 149641 150000 170000 700000 500000 **Total of Item** Fund Source 103017 **Kuwait Fund For Arab Economic Development** Description Actual Estimated Re-estimated Estimated Indicative Indicative Group item 2021 2020 2022 2024 2021 2023 31 Non-financial Assets **Buildings and Constructions** 3111 508 Works and Constructions 005 Construction of school buildings 150000 150000 0 0 0 150000 150000 Total of Item 149641 200000 200000 230000 700000 500000 **Total of Project / Treasury** Total of Project / Loans 150000 150000 **Total of Project** 149641 350000 350000 230000 700000 500000 Classrooms additions to primary education in Jerash governorate **Project** Fund Source 102001 Capital (Treasury) Estimated Re-estimated Estimated Indicative Indicative Description Actual 2020 Group item 2021 2021 2022 2023 2024 28 Other Expenditures 2822 Other Capital Expenditures 504 Studies, Research and Consultations 015 Studies, consultations and engineering diagrams0 60000 n 0 60000 Total of Item 31 Non-financial Assets 3111 **Buildings and Constructions** 508 **Works and Constructions** 006 School extensions 257714 150000 150000 100000 87000 245000 257714 150000 100000 87000 245000 Total of Item 150000 150000 245000 Total of Project / Treasury 150000 160000 87000 709 Maintenance of a number of schools / Jerash Governorate **Project** Fund Source 102001 Capital (Treasury) Estimated Re-estimated Estimated Indicative Description **Actual** Indicative Group item 2020 2024 2021 2022 2023 2021 22 Use of Goods and Services 2211 Use of Goods and Services Buildings and facilities repair and maintenance 510 007 School buildings maintenance 240000 240000 0 0 240000 240000 Total of Item 0 0 240000 240000 Total of Project / Treasury n

Chapter: 2501 Ministry of Education (In JDs)

Pro	gran	4425 Prim	ary Education						•
Pr	oject	710 Esta	blishing schools for primary e	ducation in	Ajloun goverr	norate			
		e102001	Capital (Treasury)						
Group	item		Description	Actual 2020	Estimated 2021	Re-estimated 2021	Estimated 2022	Indicative 2023	Indicative 2024
31		Non-financia	Assets						
3111		Buildings and	Constructions						
	508	Works and Co	onstructions						
	005	Construction	of school buildings	699719	300000	300000	660000	610000	1005000
			Total of Item	699719	300000	300000	660000	610000	1005000
3141		Lands							
	507	Lands							
	001	Lands exprop	riation and purchase	0	0	0	0	350000	0
		-	Total of Item	0	0	0	0	350000	0
Fund :	Sourc	e103017	Kuwait Fund For Arab B	Economic	Developm	ent			
Group	item		Description	Actual 2020	Estimated 2021	Re-estimated	Estimated 2022	Indicative 2023	Indicative 2024
31		Non-financia	Assets						
3111		Buildings and	Constructions						
	508	Works and Co	onstructions						
	005	Construction	of school buildings	0	200000	100000	0	0	0
	Total of Item			0	200000	100000	0	0	0
			Total of Project / Treasury	699719	300000	300000	660000	960000	1005000
			Total of Project / Loans	0	200000	100000	0	0	0
			Total of Project	699719	500000	400000	660000	960000	1005000
Pr	oject	711 Clas	srooms additions to primary e	ducation in	Ajloun goveri	norate			
	•	e102001	Capital (Treasury)						
Group	item		Description	Actual 2020	Estimated 2021	Re-estimated	Estimated 2022	Indicative 2023	Indicative 2024
31		Non-financia	l Assets						
3111		Buildings and	Constructions						
	508	Works and Co	onstructions						
	006	School extens	sions	297174	315000	315000	192000	550000	1060000
			Total of Item	297174	315000	315000	192000	550000	1060000
			Total of Project / Treasury	297174	315000	315000	192000	550000	1060000

Chapter: 2501 **Ministry of Education** (In JDs) 4425 Primary Education Program Establishing schools for primary education in the Capital governorate **Project** Fund Source 102001 Capital (Treasury) Estimated Re-estimated Estimated Indicative Indicative Description Actual Group item Other Expenditures Other Capital Expenditures Studies, Research and Consultations Studies, consultations and engineering diagrams0 Total of Item Non-financial Assets **Buildings and Constructions Works and Constructions** Construction of school buildings Total of Item Fund Source 103017 **Kuwait Fund For Arab Economic Development** Actual Estimated Re-estimated Estimated Description Indicative Indicative Group item Other Expenditures Other Capital Expenditures Studies, Research and Consultations Studies, consultations and engineering diagrams0 Total of Item **Total of Project / Treasury** Total of Project / Loans **Total of Project** Classrooms additions to primary education in the Capital governorate **Project** Fund Source 102001 Capital (Treasury) Estimated Re-estimated Estimated Indicative Indicative Description Actual Group item Non-financial Assets **Buildings and Constructions** Works and Constructions School extensions **Total of Item** Total of Project / Treasury Maintenance and repairs for primary education schools in the capital governorate **Project** Fund Source 102001 Capital (Treasury) Estimated Re-estimated Estimated Description **Actual** Indicative Indicative Group item Use of Goods and Services Use of Goods and Services Buildings and facilities repair and maintenance School buildings maintenance Total of Item Total of Project / Treasury

Ministry of Education Chapter: 2501 (In JDs) 4425 Primary Education Program Establishing and maintaining various school facilities in the Capital governorate 715 **Project** Fund Source 102001 Capital (Treasury) Estimated Re-estimated Estimated Indicative Indicative Description Actual Group item 2020 2021 2021 2022 2023 2024 22 Use of Goods and Services 2211 Use of Goods and Services 510 Buildings and facilities repair and maintenance 007 School buildings maintenance 208930 Total of Item 208930 0 0 0 31 Non-financial Assets 3111 **Buildings and Constructions** 508 **Works and Constructions** Construction of buildings 013 359967 0 359967 0 Total of Item 0 b 0 568897 0 **Total of Project / Treasury** 0 0 716 Establishing schools for primary education in Balqa' governorate **Project** Fund Source 102001 Capital (Treasury) Estimated Re-estimated Estimated Indicative Indicative Description **Actual** Group item 2020 2021 2022 2023 2024 2021 Non-financial Assets 31 3111 **Buildings and Constructions** 508 **Works and Constructions** 005 Construction of school buildings 287500 300000 325000 350000 1287160 287500 Total of Item 1287160 287500 287500 300000 325000 350000 Fund Source 103017 **Kuwait Fund For Arab Economic Development** Estimated Re-estimated Estimated Description Actual Indicative Indicative Group item 2020 2021 2022 2023 2024 2021 31 Non-financial Assets 3111 **Buildings and Constructions** 508 **Works and Constructions** 005 Construction of school buildings 150000 150000 150000 Total of Item 150000 1287160 287500 300000 325000 350000 287500 **Total of Project / Treasury** Total of Project / Loans 150000 150000 0 n 437500 437500 350000 **Total of Project** 1287160 300000 325000 Classrooms additions to primary education in Balqa' governorate 717 **Project** Fund Source 102001 Capital (Treasury) Estimated Re-estimated Estimated Indicative Description **Actual** Indicative Group item 2020 2021 2024 2021 2022 2023 31 Non-financial Assets **Buildings and Constructions** 3111 508 Works and Constructions 006 School extensions 50000 1030666 504500 504500 50000 50000 1030666 504500 504500 50000 50000 50000 Total of Item Total of Project / Treasury 1030666 504500 504500 50000 50000 50000

Ministry of Education Chapter: 2501 (In JDs) 4425 Primary Education Program Maintenance and repairs for primary education schools in Balga' governorate **Project** Fund Source 102001 Capital (Treasury) Estimated Re-estimated Estimated Indicative Indicative Description Actual Group item Use of Goods and Services Use of Goods and Services Buildings and facilities repair and maintenance School buildings maintenance Total of Item Total of Project / Treasury Establishing various school facilities in Balga' governorate **Project** Fund Source 102001 Capital (Treasury) Estimated Re-estimated Estimated Indicative Description Indicative Actual Group item Use of Goods and Services Use of Goods and Services Buildings and facilities repair and maintenance **Buildings and facilities maintenance** Total of Item Non-financial Assets Buildings and Constructions **Works and Constructions** Construction of buildings Total of Item Total of Project / Treasury Establishing schools for primary education in Zarqa governorate **Project** Fund Source 102001 Capital (Treasury) Description Estimated Re-estimated Estimated Indicative Indicative **Actual** Group item Other Expenditures Other Capital Expenditures Studies, Research and Consultations Studies, consultations and engineering diagrams0 Total of Item Non-financial Assets **Buildings and Constructions** Works and Constructions Construction of school buildings Total of Item Lands Lands Lands expropriation and purchase Total of Item Fund Source 103017 **Kuwait Fund For Arab Economic Development** Estimated Re-estimated Estimated Description **Actual** Indicative Indicative Group item Non-financial Assets **Buildings and Constructions** Works and Constructions Construction of school buildings Total of Item **Total of Project / Treasury Total of Project / Loans Total of Project**

Chapter: 2501 **Ministry of Education** (In JDs) 4425 Primary Education Program Classrooms additions to primary education in Zarga governorate **Project** Fund Source 102001 Capital (Treasury) Estimated Re-estimated Estimated Indicative Indicative Description Actual Group item Non-financial Assets **Buildings and Constructions Works and Constructions** School extensions Total of Item Total of Project / Treasury Maintenance and repairs for primary education schools in Zarqa governorate **Project** Fund Source 102001 Capital (Treasury) Estimated Re-estimated Estimated Indicative Description Actual Indicative Group item Use of Goods and Services Use of Goods and Services Buildings and facilities repair and maintenance School buildings maintenance Total of Item Non-financial Assets Devices, Machinery and Equipment **Equipment, Machines and Devices** Solar cells generating the electric energy Total of Item Total of Project / Treasury Establishing schools for primary education in Ma'daba governorate **Project** Fund Source 102001 Capital (Treasury) Description Estimated Re-estimated Estimated Indicative Indicative **Actual** Group item Non-financial Assets **Buildings and Constructions** Works and Constructions Construction of school buildings Total of Item Lands Lands Lands expropriation and purchase Total of Item Fund Source 103017 **Kuwait Fund For Arab Economic Development** Description **Actual** Estimated Re-estimated Estimated Indicative Indicative Group item Non-financial Assets **Buildings and Constructions Works and Constructions** Construction of school buildings Total of Item **Total of Project / Treasury** Total of Project / Loans **Total of Project**

Ministry of Education Chapter: 2501 (In JDs) 4425 Primary Education Program Classrooms additions to primary education in Ma'daba governorate 724 **Project** Fund Source 102001 Capital (Treasury) Estimated Re-estimated Estimated Indicative Indicative Description Actual Group item 2020 2021 2021 2022 2023 2024 Non-financial Assets 31 **Buildings and Constructions** 3111 508 **Works and Constructions** 006 School extensions 312311 100000 100000 191000 450000 600000 Total of Item 312311 100000 100000 191000 450000 600000 312311 100000 100000 191000 450000 600000 Total of Project / Treasury Maintenance and repairs for primary education schools in Ma'daba governorate 725 **Project** Fund Source 102001 Capital (Treasury) Estimated Re-estimated Estimated Indicative Indicative Description Actual Group item 2020 2021 2021 2022 2023 2024 Use of Goods and Services 22 Use of Goods and Services 2211 510 Buildings and facilities repair and maintenance School buildings maintenance 007 195000 125000 89719 0 89719 195000 125000 **Total of Item** 0 195000 125000 Total of Project / Treasury 89719 O Establishing schools for primary education in Karak governorate 726 **Project** Fund Source 102001 Capital (Treasury) Estimated Re-estimated Estimated Indicative Indicative Description **Actual** Group item 2020 2021 2021 2022 2023 2024 31 Non-financial Assets 3111 **Buildings and Constructions** 508 Works and Constructions 005 Construction of school buildings 160000 160000 165000 400000 970000 970000 Total of Item 160000 160000 165000 400000 **Kuwait Fund For Arab Economic Development** Fund Source 103017 Estimated Re-estimated Estimated Description Actual Indicative Indicative Group item 2020 2021 2021 2022 2023 2024 Non-financial Assets 31 3111 **Buildings and Constructions** 508 Works and Constructions 10000 50000 100000 005 Construction of school buildings 10000 50000 100000 Total of Item Total of Project / Treasury 160000 160000 165000 400000 970000 50000 0 10000 100000 Total of Project / Loans 175000 450000 1070000 **Total of Project** 160000 160000 Classrooms additions to primary education in Karak governorate 727 **Project** Fund Source 102001 Capital (Treasury) Estimated Re-estimated Estimated Indicative Indicative Description **Actual** Group item 2020 2021 2024 2021 2022 2023 31 Non-financial Assets 3111 **Buildings and Constructions** 508 Works and Constructions 006 School extensions 400000 400000 130000 240000 500000 400000 130000 240000 500000 Total of Item 400000 130000 400000 400000 240000 500000 **Total of Project / Treasury**

Ministry of Education Chapter: 2501 (In JDs) 4425 Primary Education Program Establishing schools for primary education in Ma'an governorate **Project** Fund Source 102001 Capital (Treasury) Estimated Re-estimated Estimated Indicative Indicative Description Actual Group item Non-financial Assets **Buildings and Constructions** Works and Constructions Construction of school buildings Total of Item Fund Source 103017 **Kuwait Fund For Arab Economic Development** Estimated Re-estimated Estimated Indicative Description Actual Indicative Group item Non-financial Assets **Buildings and Constructions** Works and Constructions Construction of school buildings Total of Item **Total of Project / Treasury** Total of Project / Loans Total of Project Classrooms additions to primary education in Ma'an governorate **Project** Fund Source 102001 Capital (Treasury) Description Actual Estimated Re-estimated Estimated Indicative Indicative Group item Non-financial Assets **Buildings and Constructions Works and Constructions** School extensions Total of Item Total of Project / Treasury Maintenance and repairs for schools in Ma'an governorate **Project** Fund Source 102001 Capital (Treasury) Estimated Re-estimated Estimated Indicative Indicative Description Actual Group item Use of Goods and Services Use of Goods and Services Buildings and facilities repair and maintenance School buildings maintenance Total of Item **Total of Project / Treasury**

Chapter: 2501 **Ministry of Education** (In JDs) 4425 Primary Education Program Establishing schools for primary education in Tafileh governorate **Project** Fund Source 102001 Capital (Treasury) Estimated Re-estimated Estimated Indicative Indicative Description Actual Group item Other Expenditures Other Capital Expenditures Studies, Research and Consultations Studies, consultations and engineering diagrams0 Total of Item Non-financial Assets **Buildings and Constructions Works and Constructions** Construction of school buildings Total of Item Lands Lands Lands expropriation and purchase Total of Item Fund Source 103017 **Kuwait Fund For Arab Economic Development** Description Actual Estimated Re-estimated Estimated Indicative Indicative Group item Non-financial Assets **Buildings and Constructions** Works and Constructions Construction of school buildings **Total of Item** n **Total of Project / Treasury Total of Project / Loans Total of Project** Classrooms additions to primary education in Tafileh governorate **Project** Fund Source 102001 Capital (Treasury) Estimated Re-estimated Estimated Indicative Description Indicative Actual Group item Non-financial Assets **Buildings and Constructions** Works and Constructions School extensions Total of Item Total of Project / Treasury Maintenance and repairs for primary education schools in Tafileh governorate **Project** Fund Source 102001 Capital (Treasury) Estimated Re-estimated Estimated Indicative Indicative Description **Actual** Group item Use of Goods and Services Use of Goods and Services Buildings and facilities repair and maintenance School buildings maintenance Total of Item Total of Project / Treasury

Ministry of Education Chapter: 2501 (In JDs) 4425 Primary Education Program Establishing various school facilities in Tafileh governorate **Project** Fund Source 102001 Capital (Treasury) Estimated Re-estimated Estimated Indicative Indicative Description Actual Group item Use of Goods and Services Use of Goods and Services Buildings and facilities repair and maintenance School buildings maintenance Total of Item Non-financial Assets **Buildings and Constructions Works and Constructions** Construction of buildings Total of Item b Devices, Machinery and Equipment **Equipment, Machines and Devices** Air Conditioners **Total of Item Total of Project / Treasury** Establishing schools for primary education in Aqaba governorate **Project** Fund Source 102001 Capital (Treasury) Estimated Re-estimated Estimated Indicative Description Indicative **Actual** Group item Non-financial Assets **Buildings and Constructions Works and Constructions** Construction of school buildings Total of Item Fund Source 103017 **Kuwait Fund For Arab Economic Development** Estimated Re-estimated Estimated Description Actual Indicative Indicative Group item Non-financial Assets **Buildings and Constructions Works and Constructions** Construction of school buildings **Total of Item Total of Project / Treasury** Total of Project / Loans Total of Project Classrooms additions to primary education in Aqaba governorate **Project** Fund Source 102001 Capital (Treasury) Estimated Re-estimated Estimated Indicative Indicative Description **Actual** Group item Non-financial Assets **Buildings and Constructions** Works and Constructions School extensions **Total of Item** Total of Project / Treasury

Ministry of Education Chapter: 2501 (In JDs) 4425 Primary Education Program Maintenance of various school facilities in Agaba governorate 737 **Project** Fund Source 102001 Capital (Treasury) Estimated Re-estimated Estimated Indicative Indicative Description Actual Group item 2020 2021 2021 2022 2023 2024 22 Use of Goods and Services 2211 Use of Goods and Services 510 Buildings and facilities repair and maintenance 007 School buildings maintenance 198355 290000 220000 31000 100000 910000 Total of Item 198355 290000 220000 31000 100000 910000 31 Non-financial Assets 3112 Devices, Machinery and Equipment 505 **Equipment, Machines and Devices** Air Conditioners 80000 240000 100000 100000 012 150000 150000 80000 240000 100000 100000 **Total of Item** 198355 440000 300000 271000 200000 1010000 Total of Project / Treasury 738 Maintain and repair elementary schools in Mafraq governorate **Project** Fund Source 102001 Capital (Treasury) Estimated Re-estimated Estimated Description **Actual** Indicative Indicative Group item 2020 2021 2022 2023 2024 2021 Use of Goods and Services 22 2211 Use of Goods and Services 510 Buildings and facilities repair and maintenance 007 School buildings maintenance 450000 500000 500000 450000 500000 500000 Total of Item 0 Total of Project / Treasury 450000 500000 500000 Purchase lands to build schools in Mafraq governorate **Project** 740 Fund Source 102001 Capital (Treasury) Description Actual Estimated Re-estimated Estimated Indicative Indicative Group item 2020 2021 2023 2024 2022 31 Non-financial Assets 3141 Lands 507 Lands 001 Lands expropriation and purchase 190000 100000 300000 6049 190000 100000 300000 Total of Item 6049 0 6049 190000 100000 300000 Total of Project / Treasury Purchase lands to establish schools in Jerash governorate **Project** Fund Source 102001 Capital (Treasury) Estimated Re-estimated Estimated Indicative Description Indicative Actual Group item 2020 2021 2022 2023 2024 2021 Non-financial Assets 31 3141 Lands 507 Lands 001 Lands expropriation and purchase 400000 120000 400000 0 400000 400000 120000 0 Total of Item **Total of Project / Treasury** 400000 400000 120000

Ministry of Education Chapter: 2501 (In JDs) 4425 Primary Education Program Maintain and repair schools in Ajloun governorate **Project** Fund Source 102001 Capital (Treasury) Description Estimated Re-estimated Estimated Indicative Indicative Actual Group item Use of Goods and Services Use of Goods and Services Buildings and facilities repair and maintenance School buildings maintenance Total of Item Total of Project / Treasury Establishing various school facilities in Ajloun governorate **Project** Fund Source 102001 Capital (Treasury) Estimated Re-estimated Estimated Indicative Indicative Description Actual Group item Non-financial Assets **Buildings and Constructions Works and Constructions** Construction of buildings **Total of Item** Lands Lands Lands expropriation and purchase Total of Item n Total of Project / Treasury Establish and maintain school facilities in Al-Karak governorate **Project** Fund Source 102001 Capital (Treasury) Estimated Re-estimated Estimated Indicative Description Indicative Actual Group item Use of Goods and Services Use of Goods and Services Buildings and facilities repair and maintenance School buildings maintenance Total of Item Non-financial Assets Buildings and Constructions **Works and Constructions** Construction of buildings D Total of Item Total of Project / Treasury Purchase lands to build schools in Karak governorate **Project** Fund Source 102001 Capital (Treasury) Estimated Re-estimated Estimated Indicative Indicative Description Actual Group item Non-financial Assets Lands Lands Lands expropriation and purchase Total of Item Total of Project / Treasury

Chapter: 2501 **Ministry of Education** (In JDs) 4425 Primary Education Program Establishing various school facilities in Ma'an governorate 746 **Project** Fund Source 102001 Capital (Treasury) Estimated Re-estimated Estimated Indicative Indicative Description Actual Group item 2020 2021 2021 2022 2023 2024 Non-financial Assets 31 3111 **Buildings and Constructions** 508 **Works and Constructions** 013 Construction of buildings 3000 212000 465000 Total of Item 0 3000 212000 465000 3000 212000 465000 Total of Project / Treasury Maintain school buildings in Irbid governorate 747 **Project** Fund Source 102001 Capital (Treasury) Description Actual Estimated Re-estimated Estimated Indicative Indicative Group item 2020 2021 2021 2022 2023 2024 Use of Goods and Services 22 Use of Goods and Services 2211 510 Buildings and facilities repair and maintenance 007 School buildings maintenance 270000 320000 725000 1850000 542820 270000 542820 270000 270000 320000 725000 1850000 Total of Item 320000 725000 1850000 270000 270000 Total of Project / Treasury 542820 748 General maintenance for schools in Jerash governorate **Project** Fund Source 102001 Capital (Treasury) Estimated Re-estimated Estimated Description Indicative Indicative **Actual** Group item 2020 2021 2021 2022 2023 2024 22 Use of Goods and Services 2211 Use of Goods and Services 510 Buildings and facilities repair and maintenance 007 School buildings maintenance 172011 0 Total of Item 172011 0 0 Total of Project / Treasury Maintenance and reforms of schools in Mafraq governorate 749 **Project** Fund Source 102001 Capital (Treasury) Estimated Re-estimated Estimated Indicative Description Actual Indicative Group item 2021 2022 2023 2024 2020 2021 22 Use of Goods and Services 2211 Use of Goods and Services 510 Buildings and facilities repair and maintenance 007 School buildings maintenance 341052 500000 630000 0 0 0 341052 630000 500000 Total of Item n n 630000 500000 341052 **Total of Project / Treasury** Purchase lands to establish schools in Ma'an Governorate **Project** 751 Fund Source 102001 Capital (Treasury) Description Actual Estimated Re-estimated Estimated Indicative Indicative Group item 2020 2021 2021 2022 2023 2024 Non-financial Assets 31 3141 Lands 507 Lands 001 Lands expropriation and purchase 100000 82000 121000 100000 142000 Total of Item 0 142000 100000 82000 121000 100000 100000 Total of Project / Treasury 142000 100000 82000 121000

Chapter: 2501 Ministry of Education (In JDs)

-								/
Pro	gram	4425 Primary Education						
Pr	oject	752 Establishing, maintaining and reform	rming the fac	cilities in Jera	sh governo	rate		
Fund:	Sourc	ce 102001 Capital (Treasury)						
Group	item	Description	Actual 2020	Estimated 2021	Re-estimated 2021	Estimated 2022	Indicative 2023	Indicative 2024
22		Use of Goods and Services						
2211		Use of Goods and Services						
	510	Buildings and facilities repair and maintenance						
	008 Buildings and facilities maintenance		0	0	0	105000	350000	400000
		Total of Item	0	0	0	105000	350000	400000
31		Non-financial Assets						
3111		Buildings and Constructions						
	508	Works and Constructions						
	013	Construction of buildings	0	0	0	25000	0	0
		Total of Item	0	0	0	25000	0	0
		Total of Project / Treasury	0	0	0	130000	350000	400000
		Total of Program	42105229	44461000	37052000	61937000	60957000	67959000

Ministry of Education

Chapter: 2501 (In JDs) Secondary Education Program Secondary Education Program Administration Project **Project** Fund Source 102001 Capital (Treasury) Estimated Re-estimated Estimated Indicative Indicative Description Actual Group item Use of Goods and Services Use of Goods and Services **Operating and Sustaining Expenditures** Capacity building expenses Total of Item Non-financial Assets Devices, Machinery and Equipment **Equipment, Machines and Devices** Sports gear Total of Item b Other Fixed Assets **Equipping and furnishing** Furnishing and equipping school buildings Total of Item Total of Project / Treasury Constructions and classrooms additions to secondary education **Project** Fund Source 102001 Capital (Treasury) Estimated Re-estimated Estimated Indicative Description Indicative **Actual** Group item Non-financial Assets **Buildings and Constructions** Works and Constructions School extensions Construction of buildings Total of Item Total of Project / Treasury Queen Rania Award for Excellence for Distinguished Teacher **Project** Fund Source 102001 Capital (Treasury) Estimated Re-estimated Estimated Description **Actual** Indicative Indicative Group item Use of Goods and Services Use of Goods and Services Operating and Sustaining Expenditures Capacity building expenses Total of Item **Total of Project / Treasury** Maintenance and repairs for the secondary education buildings **Project** Fund Source 102001 Capital (Treasury) Description Actual Estimated Re-estimated Estimated Indicative Indicative Group item Use of Goods and Services Use of Goods and Services Buildings and facilities repair and maintenance School buildings maintenance Total of Item Total of Project / Treasury

Ministry of Education Chapter: 2501 (In JDs) Secondary Education Program Development of schools e-linkage **Project** Fund Source 102001 Capital (Treasury) Estimated Re-estimated Estimated Indicative Indicative Description Actual Group item Use of Goods and Services Use of Goods and Services **Operating and Sustaining Expenditures** Subscriptions, insurances Computerization and automation operations expenses Total of Item Total of Project / Treasury **Queen Rania Teacher Academy Proiect** Fund Source 102001 Capital (Treasury) Estimated Re-estimated Estimated Indicative Description Actual Indicative Group item Use of Goods and Services Use of Goods and Services **Operating and Sustaining Expenditures** Technical and administrative support Total of Item D n **Total of Project / Treasury** n Electronic protection system and communication devices **Project** Fund Source 102001 Capital (Treasury) Estimated Re-estimated Estimated Description Actual Indicative Indicative Group item Use of Goods and Services Use of Goods and Services Operating and Sustaining Expenditures Subscriptions, insurances Total of Item Total of Project / Treasury National Strategy for Human Resources Development **Project** Fund Source 102001 Capital (Treasury) Description Estimated Re-estimated Estimated Indicative Indicative **Actual** Group item Use of Goods and Services Use of Goods and Services Operating and Sustaining Expenditures Capacity building expenses Total of Item **Total of Project / Treasury**

Chapter: 2501 **Ministry of Education** (In JDs) 4430 Secondary Education Program Establishing secondary schools / Outcomes of Mecca summit / Kuwaiti loan **Project** Fund Source 102001 Capital (Treasury) Estimated Re-estimated Estimated Indicative Indicative Description Actual Group item Non-financial Assets **Buildings and Constructions** Works and Constructions Construction of school buildings Total of Item Fund Source 103017 **Kuwait Fund For Arab Economic Development** Estimated Re-estimated Estimated Indicative Indicative Description **Actual** Group item Non-financial Assets **Buildings and Constructions** Works and Constructions Construction of school buildings Total of Item **Total of Project / Treasury** Total of Project / Loans **Total of Project** Establishing a multi-purpose hall for the Majara Secondary School for Girls **Project** Fund Source 102001 Capital (Treasury) Description Estimated Re-estimated Estimated Indicative Indicative Actual Group item Non-financial Assets **Buildings and Constructions Works and Constructions** Construction of buildings Total of Item Total of Project / Treasury Infrastructure for purchasing the distance learning devices **Project** Fund Source 102001 Capital (Treasury) Estimated Re-estimated Estimated Indicative Indicative Description **Actual** Group item Use of Goods and Services Use of Goods and Services **Operating and Sustaining Expenditures** Operating systems and software Total of Item Non-financial Assets Devices, Machinery and Equipment **Equipment, Machines and Devices** Computers and accessories **Total of Item** Total of Project / Treasury

Chapter: 2501 **Ministry of Education** (In JDs) Secondary Education Program 4430 Royal benefaction (makruma) to teachers' children 016 **Project** Fund Source 102001 Capital (Treasury) Estimated Re-estimated Estimated Indicative Indicative Description Actual Group item 2020 2021 2021 2022 2023 2024 Subsidies 25 Subsidies to Public Corporations 2511 520 Subsidies to non-financial public corporations/capital 049 Royal benefaction (makruma) to teachers' 14700000 14700000 18500000 18000000 18000000 children 14700000 18000000 18000000 14700000 18500000 Total of Item 14700000 14700000 18000000 Total of Project / Treasury 18500000 18000000 Establish school buildings for the secondary education / The Saudi Development Fund Loan **Project** Fund Source 102001 Capital (Treasury) Estimated Re-estimated Estimated Indicative Description Actual Indicative Group item 2020 2021 2021 2022 2023 2024 Non-financial Assets 31 **Buildings and Constructions** 3111 508 **Works and Constructions** 005 Construction of school buildings 300000 300000 300000 0 300000 300000 300000 Total of Item Fund Source 103015 Saudi Development Fund Estimated Re-estimated Estimated Description Indicative Indicative Actual Group item 2020 2021 2021 2022 2023 2024 Non-financial Assets 31 **Buildings and Constructions** 3111 Works and Constructions 508 3700000 005 Construction of school buildings 2700000 4700000 2700000 3700000 4700000 Total of Item 0 300000 300000 300000 **Total of Project / Treasury** 2700000 3700000 Total of Project / Loans 4700000 0 b 3000000 4000000 5000000 **Total of Project** Establishing schools for secondary education in Irbid governorate 701 **Project** Fund Source 102001 Capital (Treasury) Estimated Re-estimated Estimated Description Actual Indicative Indicative Group item 2020 2021 2024 2021 2022 2023 28 Other Expenditures 2822 Other Capital Expenditures 504 Studies, Research and Consultations 015 Studies, consultations and engineering diagrams0 20000 10000 Total of Item 20000 10000 31 Non-financial Assets 3111 **Buildings and Constructions** 508 Works and Constructions 005 Construction of school buildings 40000 0 b 0 0 0 40000 **Total of Item** 0 n n 40000 20000 10000 **Total of Project / Treasury**

Chapter: 2501 **Ministry of Education** (In JDs) Secondary Education Program Classrooms additions to secondary education in Irbid governorate **Project** Fund Source 102001 Capital (Treasury) Estimated Re-estimated Estimated Indicative Indicative Description Actual Group item Other Expenditures Other Capital Expenditures Studies, Research and Consultations Studies, consultations and engineering diagrams0 Total of Item Non-financial Assets **Buildings and Constructions Works and Constructions** School extensions Total of Item D Total of Project / Treasury Establishing various school facilities for secondary education in Irbid Governorate **Project** Fund Source 102001 Capital (Treasury) Estimated Re-estimated Estimated Description **Actual** Indicative Indicative Group item Other Expenditures Other Capital Expenditures Studies, Research and Consultations Studies, consultations and engineering diagrams0 Total of Item Non-financial Assets **Buildings and Constructions** Works and Constructions Construction of buildings Total of Item Devices, Machinery and Equipment **Equipment, Machines and Devices** Solar cells generating the electric energy Total of Item Other Fixed Assets **Equipping and furnishing** Furnishing and equipping school buildings Total of Item Total of Project / Treasury Classrooms additions to secondary education in Mafraq governorate **Project** Fund Source 102001 Capital (Treasury) Estimated Re-estimated Estimated Description Actual Indicative Indicative Group item Non-financial Assets **Buildings and Constructions Works and Constructions** School extensions Total of Item **Total of Project / Treasury**

Chapter: 2501 **Ministry of Education** (In JDs) Secondary Education Program Classrooms additions to secondary education in Jerash governorate **Project** Fund Source 102001 Capital (Treasury) Estimated Re-estimated Estimated Indicative Indicative Description Actual Group item Non-financial Assets **Buildings and Constructions Works and Constructions** School extensions Total of Item Total of Project / Treasury Classrooms additions to secondary education in Ailoun governorate **Project** Fund Source 102001 Capital (Treasury) Estimated Re-estimated Estimated Indicative Indicative Description Actual Group item Non-financial Assets **Buildings and Constructions Works and Constructions** School extensions Total of Item Total of Project / Treasury Establishing schools for secondary education in the Capital governorate **Project** Fund Source 102001 Capital (Treasury) Estimated Re-estimated Estimated Indicative Indicative Description **Actual** Group item Other Expenditures Other Capital Expenditures Studies, Research and Consultations Studies, consultations and engineering diagrams0 Total of Item Non-financial Assets **Buildings and Constructions** Works and Constructions Construction of school buildings Total of Item Fund Source 103017 **Kuwait Fund For Arab Economic Development** Description Actual Estimated Re-estimated Estimated Indicative Indicative Group item Non-financial Assets **Buildings and Constructions Works and Constructions** Construction of school buildings Total of Item Total of Project / Treasury Total of Project / Loans **Total of Project**

Ministry of Education

Chapter: 2501 (In JDs) Secondary Education Program Classrooms additions to secondary education in the Capital governorate **Project** Fund Source 102001 Capital (Treasury) Estimated Re-estimated Estimated Indicative Indicative Description Actual Group item Non-financial Assets **Buildings and Constructions Works and Constructions** School extensions Total of Item Total of Project / Treasury Maintenance and repairs for secondary education schools in the capital governorate **Project** Fund Source 102001 Capital (Treasury) Estimated Re-estimated Estimated Indicative Indicative Description Actual Group item Use of Goods and Services Use of Goods and Services Buildings and facilities repair and maintenance School buildings maintenance **Total of Item** Total of Project / Treasury Classrooms additions to secondary education in Balqa' governorate **Project** Fund Source 102001 Capital (Treasury) Estimated Re-estimated Estimated Indicative Indicative Description **Actual** Group item Non-financial Assets **Buildings and Constructions** Works and Constructions School extensions Total of Item Total of Project / Treasury Classrooms additions to secondary education in Zarga governorate **Project** Fund Source 102001 Capital (Treasury) Estimated Re-estimated Estimated Description Actual Indicative Indicative Group item Non-financial Assets **Buildings and Constructions** Works and Constructions School extensions **Total of Item** Total of Project / Treasury Classrooms additions to secondary education in Ma'daba governorate **Proiect** Capital (Treasury) Fund Source 102001 Description Estimated Re-estimated Estimated Indicative Indicative Actual Group item Non-financial Assets **Buildings and Constructions** Works and Constructions School extensions Total of Item Total of Project / Treasury

Chapter: 2501 Ministry of Education (In JDs) 4430 Secondary Education Program Establishing schools for secondary education in Karak governorate 718 **Proiect** Fund Source 102001 Capital (Treasury) Estimated Re-estimated Estimated Indicative Indicative Description Actual Group item 2020 2021 2021 2022 2023 2024 Non-financial Assets 31 3111 **Buildings and Constructions** 508 **Works and Constructions** 005 Construction of school buildings 290000 500000 Total of Item 0 0 0 290000 500000 Fund Source 103017 **Kuwait Fund For Arab Economic Development** Estimated Re-estimated Estimated Description Actual Indicative Indicative Group item 2020 2021 2021 2022 2023 2024 31 Non-financial Assets 3111 **Buildings and Constructions** 508 Works and Constructions 005 Construction of school buildings 10000 50000 50000 n Total of Item 10000 50000 50000 **Total of Project / Treasury** 290000 500000 50000 50000 Total of Project / Loans 0 10000 b 10000 340000 550000 Total of Project 0 Classrooms additions to secondary education in Karak governorate 719 **Project** Fund Source 102001 Capital (Treasury) Description Estimated Re-estimated Estimated Indicative Indicative Actual 2020 2021 2022 Group item 2021 2023 2024 31 Non-financial Assets 3111 **Buildings and Constructions** 508 **Works and Constructions** School extensions 150000 100000 006 120000 150000 0 120000 150000 150000 100000 Total of Item 0 120000 150000 150000 100000 Total of Project / Treasury 0 0 720 Classrooms additions to secondary education in Ma'an governorate **Project** Fund Source 102001 Capital (Treasury) Estimated Re-estimated Estimated Indicative Indicative Description Actual Group item 2020 2022 2023 2024 2021 2021 Non-financial Assets 31 3111 **Buildings and Constructions** 508 **Works and Constructions** 006 School extensions 232000 125000 160000 49751 232000 0 49751 232000 232000 125000 160000 Total of Item Total of Project / Treasury 49751 232000 232000 125000 160000 0 Establishing Aruim Secondary School for Boys / Tafileh Governorate 721 **Project** Fund Source 103017 **Kuwait Fund For Arab Economic Development** Description Actual Estimated Re-estimated Estimated Indicative Indicative Group item 2020 2024 2021 2022 2023 2021 31 Non-financial Assets 3111 **Buildings and Constructions** 508 Works and Constructions 005 Construction of school buildings 240000 240000 0 240000 240000 Total of Item n n **Total of Project / Treasury** O 0 0 Total of Project / Loans 240000 240000 0 0 0 **Total of Project** 240000 240000 0

Ministry of Education Chapter: 2501 (In JDs) 4430 Secondary Education Program Classrooms additions to secondary education in Aqaba governorate 722 **Project** Fund Source 102001 Capital (Treasury) Estimated Re-estimated Estimated Indicative Indicative Description Actual Group item 2020 2021 2021 2022 2023 2024 31 Non-financial Assets 3111 **Buildings and Constructions** 508 Works and Constructions 006 School extensions 70000 70000 238000 172000 Total of Item 70000 70000 238000 172000 238000 70000 70000 172000 0 Total of Project / Treasury Establishing schools for secondary education in Ajloun governorate 723 **Project** Fund Source 102001 Capital (Treasury) Estimated Re-estimated Estimated Indicative Indicative Description Actual 2022 2024 Group item 2020 2021 2021 2023 Non-financial Assets 31 3111 **Buildings and Constructions** 508 **Works and Constructions** 005 Construction of school buildings 200000 320000 370000 500000 292391 200000 292391 200000 200000 320000 370000 500000 Total of Item 292391 200000 320000 370000 500000 200000 Total of Project / Treasury Establishing various school facilities in Ajloun governorate 724 **Project** Fund Source 102001 Capital (Treasury) Estimated Re-estimated Estimated Indicative Description Actual Indicative Group item 2020 2021 2021 2022 2023 2024 31 Non-financial Assets 3111 **Buildings and Constructions** 508 Works and Constructions 013 Construction of buildings 35000 35000 0 0 Total of Item 35000 35000 0 Total of Project / Treasury 35000 35000 0 0 0

Chapter: 2501 **Ministry of Education** (In JDs) 4430 Secondary Education Program Establishing schools for secondary education in Balga' governorate **Project** Fund Source 102001 Capital (Treasury) Estimated Re-estimated Estimated Indicative Indicative Description Actual Group item Other Expenditures Other Capital Expenditures Studies, Research and Consultations Studies, consultations and engineering diagrams0 Total of Item Non-financial Assets **Buildings and Constructions Works and Constructions** Construction of school buildings Total of Item Fund Source 103017 **Kuwait Fund For Arab Economic Development** Description Estimated Re-estimated Estimated **Actual** Indicative Indicative Group item Other Expenditures Other Capital Expenditures Studies, Research and Consultations Studies, consultations and engineering diagrams0 Total of Item **Total of Project / Treasury** Total of Project / Loans **Total of Project** Establishing schools for secondary education in Ma'an governorate **Project** Fund Source 102001 Capital (Treasury) Estimated Re-estimated Estimated Indicative Indicative Description Actual Group item Non-financial Assets **Buildings and Constructions Works and Constructions** Construction of school buildings n **Total of Item** Total of Project / Treasury Establishing various school facilities in Ma'an governorate **Project** Fund Source 102001 Capital (Treasury) Estimated Re-estimated Estimated Indicative Description Actual Indicative Group item Non-financial Assets **Buildings and Constructions Works and Constructions** Construction of buildings Total of Item Devices, Machinery and Equipment **Equipment, Machines and Devices** Air Conditioners Solar cells generating the electric energy h Total of Item Total of Project / Treasury

Chapter: 2501 **Ministry of Education** (In JDs) 4430 Secondary Education Program Establishing various school facilities in Tafila governorate **Project** Fund Source 102001 Capital (Treasury) Estimated Re-estimated Estimated Indicative Indicative Description Actual Group item Use of Goods and Services Use of Goods and Services Buildings and facilities repair and maintenance School buildings maintenance Total of Item Non-financial Assets Devices, Machinery and Equipment **Equipment, Machines and Devices** Air Conditioners Total of Item Total of Project / Treasury Establishing schools for secondary education in Jerash Governorate **Project** Fund Source 102001 Capital (Treasury) Estimated Re-estimated Estimated Indicative Indicative Description **Actual** Group item Other Expenditures Other Capital Expenditures Studies, Research and Consultations Studies, consultations and engineering diagrams0 Total of Item Total of Project / Treasury 0 Establishing schools for secondary education in Aqaba governorate **Project** Fund Source 102001 Capital (Treasury) Description Actual Estimated Re-estimated Estimated Indicative Indicative Group item Non-financial Assets **Buildings and Constructions Works and Constructions** Construction of school buildings Total of Item n n Total of Project / Treasury n Establishing schools for secondary education in Ma'daba governorate **Project** Fund Source 102001 Capital (Treasury) Estimated Re-estimated Description Estimated Actual Indicative Indicative Group item Non-financial Assets **Buildings and Constructions** Works and Constructions Construction of school buildings Total of Item Total of Project / Treasury **Total of Program** Total of Chapter / Treasury Total of Chapter / Loans **Total of Chapter**