Chapter : 2904 Technical and Vocational Skills Development Commission

- Creation: The Vocational and Technical Skills Development Commission was established pursuant to Article No. (3-A-1) of the Law on Vocational and Technical Skills Development No. (9) for the year 2019 (Previously, Employment and Technical and Vocational Education and Training Fund that was established under Article No. (7) of the Employment and Technical and Vocational Education and Training Council No. (46) for the year 2008), in order to support (finance) and enhance training and employment in the vocational and technical sector in Jordan, which suffers from a lack of financial resources which hinders its development and progress.
- Vision : Manpower possessing professional and technical skill and experience that meets the needs of the labour market and is able to participate in pilot projects.
- Mission: To motivate youth to enroll in vocational and technical training and education in the Kingdom, which contributes to creating job opportunities, establishing the concept of entrepreneurship, solving the problems of poverty and unemployment and contributing to economic growth.

Legal Framework Vocational and Technical Skills Development Law No. (9) of 2019.

Tasks of the Ministry / Department:

- Regulate professional work at its levels in accordance with the National Qualifications Framework, licensing the practice of professions, registering qualifications on the National Qualifications
 Framework, supervising professional tests, and issuing certificates according to the criteria approved by the Council for this purpose.
- Define the criteria for appointing trainers and professional supervisors and their classifications, and regulate their professional ranks according to the regulations and instructions issued for this purpose, and develop the capabilities and skills of teachers, trainers, and professional and technical supervisors.
- Set standards and bases for the formation of sectoral skill councils and any other specialized technical committees in accordance with the criteria approved by the council and building an institutional partnership with the private sector to implement programs, preparing professional standards and licensing and accreditation conditions for vocational and technical training providers and registering their qualifications and examining bodies and professional trainers ratings and fees and charges for professional tests and other matters relating to the Authority under a bylaw issued for this purpose.
- Licensing and accreditation of vocational and technical education and training providers in both public and private sectors, and licensing and accreditation of examining agencies to conduct professional practice tests for professional and technical levels. Preparing bases and standards for equivalence and accreditation of professional and technical qualifications and certificates and documents issued by international accreditation bodies, and preparing and developing programs and curricula for vocational and technical training and curricula as per sector requirements.
- Support employment, training, and vocational and technical education activities, develop various training operations in public and private sector institutions, enabling individuals, families and groups of poor or low-income or those unemployed to engage in work and production in order to contribute to the fight against poverty and unemployment in the Kingdom and evaluate and monitor the performance of vocational and technical education and training programs.

Ministry/Department Contribution to the Achievement of the National Objectives:

- Developing training methods used in professional institutions and companies of the public and private sectors to keep pace with global growth and developments to meet the requirements of the private sector of qualified professional technical employment.
- Supporting vocational and technical education and training activities and developing skills with a view to employment with private sector enterprises and enhance the participation of both sectors in education and training and providing their requirements, in accordance with the financial resources that are provided to them in accordance with the provisions of the law
- Cooperate with the public and private sectors institutions in addressing and reducing poverty and unemployment, identified as one of the major challenges hindering comprehensive and sustainable development process in all its fields, this is done through training and vocational rehabilitation processes associated with quality and perfection based on recent international methods and means and providing job opportunities in the local and regional markets for trainees.
- Prepare Jordanians for permanent learning and motivating them to work in professions that have an increased added value.

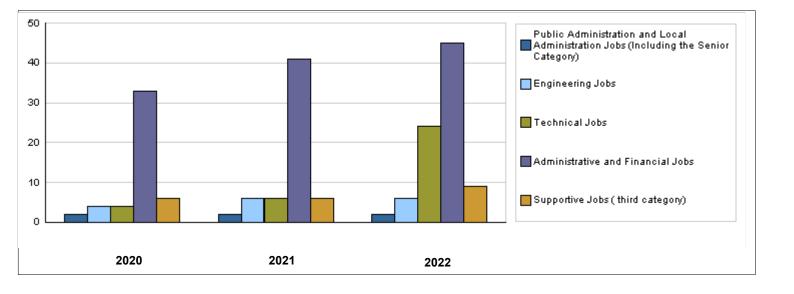
Major Issues and Challenges which face the Ministry / Department:

- Negative perception of vocational work in Jordanian society, the limited financial return for graduates of these programs, and the weak participation of the private sector in supporting vocational and technical training and the employment of these graduates.
- Multiple authorities that manage the employment and vocational and technical training sector, not to mention the absence of a unified authority for the Jordanian human resources management in light of the existence of three councils, which led to poor coordination among them, namely the (Education) and (Higher Education) and (Vocational and Technical Skills Development Commission)
- Employment the massive flows of manpower from various national education and training programs in light of the limited and increased costs of job creation, is another challenge.
- Another challenge is the issue of migrant workers that recently invaded the Jordanian labor market, whether to fill the shortage of labor or because of the political conditions in the Middle East in particular, and the region.
- Existence of a financial challenge as a result of transferring the budget of the Commission (previously known as the fund) from the government units budget to the general budget, noting that there are obligations on the Commission to finance projects that exceed the value of the cash flow supplied by Ministry of Finance.

CHAPTER : 2904 Technical and Vocational Skills Development Commission

Strate	gic	Objectives and Performa	nce In	dicato	rs of th	e Minis	stry / De	partme	nt	
Strategic Objective		Derfermenes Indiactor	Base	Value	Actual Value	Target Value	Preliminary Self Evaluation	Ta	arget Valu	e
Strategic Objective		Performance Indicator	year		2020	2021	2021	2022	2023	2024
1 - To promote all forms of learning and develop and recognize them within the educational		Percentage of employed graduates of training providers in their field of specialization.	2019	75.7%	40%	82%	40%	87%	92%	92%
system and the labour market, in addition to creating new options for vocational and technical education and training of		Number of training programs obtaining accreditation certificates in proportion to the National Qualifications Framework.	2019	16	88	30	84	80	80	80
a high level in line with the national qualifications framework.		Number of new entities registered on the National Qualifications Framework	2019	13	0	30	13	30	35	40
2 - To improve the quality of vocational and technical training and		Percentage of dropouts from training providers in the commission.		11.3%	1%	5.3%	1%	5%	5%	5%
education by development of		Percentage of customer satisfaction	2019	86.8%	82%	91%	82%	91%	92%	95%
consistent standards for the appointment and training of trainers in the sector, alignment of standards and quality assurance among all institutions, and enhance the level of coordination with the private sector.		Number of trainees enrolled in vocational training programs at the training providers involved under the commission.	2019	17211	9170	31227	7625	23500	23500	23500
3 - To diversify ways of funding of vocational and technical education and training, including		Number of funded vocational and technical employment, training and education projects.	2019	100	61	90	39	40	40	40
encouraging public- private partnerships and strengthening and improving the		The volume of funding provided by the authoritys fund annually (in thousands of dinars).	2019	22700	9886	36340	5338	5100	5600	6100
commission's institutional capacity.	-	Number of Sectoral Skills Councils.	2019	5	2	15	9	5	5	2
4 - To promote vocational and technical education and training as a golden opportunity to learn at an early age to ensure a decent standard of living.		Number of advertising and media campaigns implemented to promote vocational and technical education and training	2019	2	1	2	2	2	2	2

	Number of Staff	of the	Ministr	y / Dep	oartme	nt				
Group	Job	2020			2021			Preliminary 2022		
		Male	Female	Total	Male	Female	Total	Male	Female	Total
Public Administration and Local Administration Jobs (Including the Senior Category)	Director General, Assistant Director- General	2	0	2	2	0	2	2	0	2
Engineering Jobs	Engineer	4	0	4	6	0	6	6	0	6
Technical Jobs	Projects manager/ projects Coordinator	4	0	4	6	0	6	20	4	24
Administrative and Financial Jobs	Accountant, Administrative, Secretary	13	20	33	17	24	41	18	27	45
Supportive Jobs (third category)	Third Category	5	1	6	5	1	6	8	1	9
	Total	28	21	49	36	25	61	54	32	86
	Total Cost of Salaries	192845	144634	337479	355279	246721	602000	545651	323349	869000



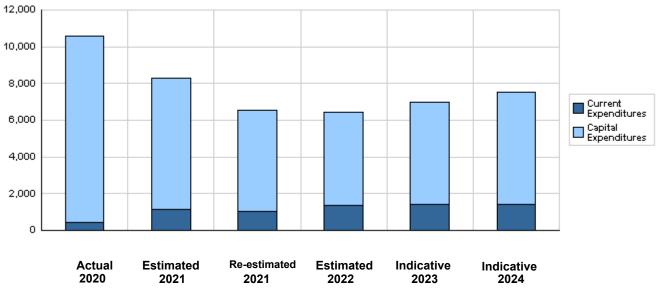
Overall Summary of Expenditures for Chapter 2904- Technical and Vocational Skills Development Commission

for the Years 2020 - 2024

						-	(111 3 D S
		Actual	Estimated	Re-estimated	Estimated	Ind	icative
	Description	2020	2021	2021	2022	2023	2024
Group		Current E	Expenditures			1	
2111	Salaries, Wages and Allowances	307,034	553,000	553,000	772,000	780,000	787,000
2121	Social Security Contributions	30,445	49,000	49,000	97,000	99,000	101,000
2211	Use of Goods and Services	77,478	191,000	173,000	191,000	221,000	226,000
2821	Other Current Expenditures	12,670	343,000	275,000	300,000	300,000	300,000
	Total current expenditures	427,627	1,136,000	1,050,000	1,360,000	1,400,000	1,414,000
		Capital E	Expenditures			1	
2111	Salaries, Wages and Allowances	198,696	700,000	500,000	600,000	650,000	750,000
2211	Use of Goods and Services	8,630,570	4,160,000	3,795,000	3,162,000	3,600,000	3,890,000
2822	Other Capital Expenditures	0	300,000	200,000	360,000	400,000	400,000
3111	Buildings and Constructions	723,255	1,000,000	200,000	600,000	600,000	700,000
3112	Devices, Machinery and Equipment	584,573	990,000	805,000	378,000	350,000	360,000
3122	Inventories	18,945	0	0	0	0	0
	Total capital expenditures	10,156,039	7,150,000	5,500,000	5,100,000	5,600,000	6,100,000
	Treasury	10,156,039	7,150,000	5,500,000	5,100,000	5,600,000	6,100,000
	Total current and capital expenditures	10,583,666	8,286,000	6,550,000	6,460,000	7,000,000	7,514,000

(Thousands of JDs)

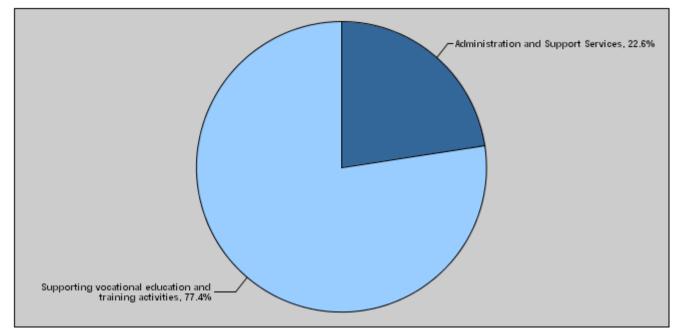
Graph of the current and capital expenditures for the years 2020 - 2024



Budget of Chapter 2904 - Technical and Vocational Skills Development Commission For the Year 2022 Distributed According to Program

				(In JDs)
Prog.	Description	Current	Capital	Total
-		Expenditures	Expenditures	Expenditures
6621	Administration and Support Services	1,360,000	100,000	1,460,000
6622	Supporting vocational education and training activities	0	5,000,000	5,000,000
	Total	1,360,000	5,100,000	6,460,000

Total Expenditures for the Year 2022 Distributed According to Programs



Estimated Allocations for Females distributed according to Programs for the Years 2020 - 2024

	Program	2020	2021	2022	2023	2024
6621	Administration and Support Services	243000	598000	789000	798000	806000
6622	Supporting vocational education and training activities	2222000	1353000	165000	1815000	1980000
6623	Supporting employment activities	1029000	875000	0	0	0
	Total	3494000	2826000	954000	2613000	2786000

Budget Chapter 2904 - Technical and Vocational Skills Development Commission Distributed According to the Program

6621 Administration and Support Services Program

Objective of the program :

- To increase the efficiency of the commission and its employees and improve its services provided to training providers.

- To provide logistics support.

- To form sectoral skill councils which are the basis of public and private partnership in developing the vocational and technical education and training system and any other competent committees, in addition to preparing 42 sectoral studies.

- To Automate the tasks and systems of the Commission and the compatibility of the new systems with the old ones, in order to serve the tasks and goals of the new Commission.

The strategic objective related to the program :

- To promote all forms of learning, skills development and recognize them within the educational system and the labour market, in addition to creating new options for vocational and technical education and training of a high level in line with the national qualifications framework.

- To diversify ways of funding of vocational and technical education and training, including encouraging public-private partnerships and strengthening and enhancing the commission's institutional capacity.

Directorates associated with the program :

Financial and Administrative Affairs Directorate, Projects and Studies Directorate, Internal Control Unit, Accreditation and Quality Control Directorate.

Services provided by the program :

- Composition of sectoral skills councils and any other specialized technical committees according to the criteria approved by the council.

- Organizing vocational work at its levels according to the national qualifications framework and licensing the practice of professions.

- Contributing to covering the cost of sectoral studies.

Staff working in the program :

The program is implemented through a functional staff in 2021 estimated with (61) staff, including (36) males and (25) females .

		Key Perfo	rmanc	e Indica	tors for P	rograi	m				
	Performance Measurement Indicator		Base	Value	Actual value	Targ Valu	,	Preliminary S Evaluation		Farget Va	lue
			Year		2020	202	1	2021	2022	2023	2024
1	Number of systems and programs automa	nted	2019	5	0	13		1	5	5	5
2	Number of sector skills council studies		2019	9	0	5		0	3	3	3
3	Volume of financing		2019	635000	0	3090	000	100000	100000	100000	100000
	Appropriations Of Adm	inistration and Su	pport Sei	rvices Progr	am as Per Ac	tivities a	nd Pro	jects.			(In JDs)
	Activities and Projects	Actual 2020		timated 2021		Re-estimated Estimate 2021 2022			2023	Indicative	e 2024
Curr	ent Expenditures	427,627	1,130	6,000	1,050,000	0 1,36		,000	1,400,000	1,41	4,000
6	01 Administrative and Support Services	427,627	1,130	6,000	1,050,000	000 1,36		,000	1,400,000	1,41	4,000
Capi	tal Expenditures	303,943	100,0	000	100,000		100,0	00	100,000	100	,000
0	01 Sectoral Skills Councils	487	100,0	000	100,000		100,0	00	100,000	100	,000
0	03 Strengthening the commissions' institutional capacity	303,456	0		0	(0		0	0	
	Program / Treasury	303,943	100,0	000	100,000		100,0	00	100,000	100	,000
	Total Program	731,570	1,230	6,000	1,150,000) [,]	1,460	,000	1,500,000	1,51	4,000

Budget Chapter 2904 - Technical and Vocational Skills Development Commission Distributed According to the Program

6622 Supporting vocational education and training activities Program

Objective of the program :

To support education and employment activities for the unemployed persons by offering them a training diploma in different areas.

The strategic objective related to the program :

 To improve the quality of vocational and technical training and education by development of consistent standards for the appointment and training of trainers in the sector, alignment of standards and quality assurance among all institutions, and enhance the level of coordination with the private sector.
 To promote vocational and technical education and training as a golden opportunity to learn at an early age to ensure a

- To promote vocational and technical education and training as a golden opportunity to learn at an early age to ensure a decent standard of living.

Directorates associated with the program :

Financial and Administrative Affairs Directorate, Projects and Studies Directorate, Internal Control Unit.

Services provided by the program :

- Employ females in the remote areas as per agreements with investors in order to establish and operate productive branches

- Train trainees as per agreements with training providers represented by the Vocational Training Corporation, the Natuional Company for Employment and Training, Civil Society Institutions in the fields of agriculture, constructions, tourism and engineering in addition to supporting education for students

at institutes and vocational colleges in the field of hotels, tourism, culinary and mosaics art.

- Develop the capacities and skills of vocational and technological trainers and supervisors.

- Identify the standards for recruiting vocational trainers and supervisors and their classifications, arrange their

vocational ranks as per instructions and regulations issued for this end.

- Develop the vocational and technological curriculum and education programs as per the requirements of the sector.

Staff working in the program :

This program is implemented through the Commisson's staff

		Key Perfo	rmanc	e Indicat	tors for P	rogra	m				
	Performance Measurement Indicator		Base Value va		Actual value	Targ Val		Preliminary S Evaluation	elf -	Target Va	lue
			Year		2020	202	21	2021	2022	2023	2024
1	Number of projects implemented with the	private sector	2019	10	0 72		2	39	40	40	40
2	2 Number of trainees and employed persons			16107	0	0 31227 7625		23500	23500	23500	
	Appropriations Of Supporting v	ocational educatio	n and tra	ining activiti	es Program a	as Per Ac	ctivitie	s and Project	s.	1	(In JDs
		Actual	Es	timated	Re-estin	nated	Es	timated		Indicative	•
	Activities and Projects	2020		2021	2021		2022		2023		2024
Curre	ent Expenditures	0	0		0		0		0	0	
Capit	al Expenditures	6,732,996	4,400),000	2,900,000)	5,000),000	5,500,000	500,000 6,000,00	
00	3 Productive branches	1,533,416	0		0	0			0	0	
00	Projects of programs and activities of vocational and technical education and training	5,199,580	0		0		0		0	0	
00	Development of training curricula, tests and Training of Trainers (TOT)	0	300,0	000	100,000		200,0	000	250,000	200	,000
00		0	3,800),000	2,600,000)	4,500	0,000	4,950,000	5,50	0,000
00)7 Sustaining the human resources information system, the labor market and gap studies in the economic sectors	0	300,0	000	200,000		300,0	000	300,000	300	,000
	Program / Treasury	6,732,996	4,400),000	2,900,000)	5,000	0,000	5,500,000	6,00	0,000
	Total Program	6,732,996	4,400),000	2,900,000)	5,000),000	5,500,000	6,00	0,000

Budget Chapter 2904 - Technical and Vocational Skills Development Commission Distributed According to the Program

6623 Supporting employment activities Program

Objective of the program :

- To support employment, training, and vocational and technical education activities, and develop various training processes in public and private sector institutions, and enhance the participation of these sectors in education and training and providing their requirements.

The strategic objective related to the program :

- To promote all forms of learning and develop and recognize them within the educational system and the labour market, in addition to creating new options for vocational and technical education and training of a high level in line with the national qualifications framework.

Directorates associated with the program :

Financial and Administrative Affairs Directorate, Projects and Studies Directorate, Internal Control Unit.

Services provided by the program :

 Funding necessary training requirements for vocational and technical training and education institutions, or contributing to them, including equipment, raw materials, educational materials and training personnel wages.
 Training Programs Ending In Employment in various fields and sectors, where this project is considered one of the national priorities in order to provide decent and productive work opportunities for Jordanians through Training under agreements with training providers represented by the Vocational Training Corporation and unions in the fields of agriculture, tourism and engineering.

Staff working in the program :

This program is implemented through the Commisson's staff

		Key Perfo	rmanc	e Indica	tors for P	rogram					
	Performance Measurement Indicator		Base	Value	Actual value	Target Value	Preliminary Evaluatio		٦	Target Va	lue
			Year		2020	2021	2021	20	22	2023	2024
1	Number of trainees and employed persons	3	2019	5243	7000	7000	7000		-	-	-
2	2 Percentage of employed persons			50%	100%	82% 82%			-	-	-
3	Volume of financing provided annually by	the Fund	2019 4600000 10900000 8130000 8130000				0	-	-	-	
	Appropriations Of Su	pporting employm	nent activ	ities Progran	n as Per Activ	vities and P	ojects.				(In JDs
	Activities and Projects	Actual		timated	Re-estim		Estimated		-	Indicative	-
	•	2020	2021		2021		2022	2	2023		2024
Curre	ent Expenditures	0	0		0	0		0		0	
Capi	tal Expenditures	3,119,100	2,65	0,000	2,500,000	0		0		0	
0	01 A program for providing decent and productive job opportunities for Jordanians (employment support)	1,889,756	2,65	0,000	2,500,000	0		0		0	
0	02 Employment related training programs	1,229,344	0		0	0		0		0	
	Program / Treasury	3,119,100	2,65	0,000	2,500,000	0		0		0	
	Total Program	3,119,100	2,65	0.000	2,500,000) 0		0		0	

Chapter: 2904 Technical and Vocational Skills Development Commission

(In JDs)

							<u> </u>	iii JDS)
Curre	nt Ac	tivities Appropriations According to Pro	gram					
			Actual	Estimated	Re-estimated	Estimated	Indicative	Indicative
Prog.		Activites	2020	2021	2021	2022	2023	2024
6621	601	Administrative and Support Services	427627	1136000	1050000	1360000	1400000	1414000
Ī		Total of Program	427627	1136000	1050000	1360000	1400000	1414000
		Total	427627	1136000	1050000	1360000	1400000	1414000
Capita	al Pro	jects Appropriations According to Prog	ram					-
			Actual	Estimated	Re-estimated	Estimated	Indicative	Indicative
Prog.		Projects	2020	2021	2021	2022	2023	2024
6621	001	Sectoral Skills Councils	487	100000	100000	100000	100000	100000
•	003	Strengthening the commissions' institutional capacity	303456	0	0	0	0	0
-		Total of Program	303943	100000	100000	100000	100000	100000
6622	003	Productive branches	1533416	0	0	0	0	0
	004	Projects of programs and activities of vocational and technical education and training	5199580	0	0	0	0	0
	005	Development of training curricula, tests and Training of Trainers (TOT)	0	300000	100000	200000	250000	200000
	006	Supporting projects of education,training and vocational and technical employment	0	3800000	2600000	4500000	4950000	5500000
	007	Sustaining the human resources information system, the labor market and gap studies in the economic sectors	0	300000	200000	300000	300000	300000
İ		Total of Program	6732996	4400000	2900000	5000000	5500000	6000000
6623	001	A program for providing decent and productive job opportunities for Jordanians (employment support)	1889756	2650000	2500000	0	0	0
	002	Employment related training programs	1229344	0	0	0	0	0

Total of Program 3119100

Total 10156039

Overall Summary of Current Expenditures for the Years 2020 - 2024

Group	ltem	Description	Actual 2020	Estimated 2021	Re-estimated 2021	Estimated 2022	Indicative 2023	Indicative 2024
21		Compensations of Employees	2020	2021	2021	LULL	2020	
2111		Salaries, Wages and Allowances						
	101	Classified Employees	12155	17000	17000	16000	17000	18000
	102	Unclassified Employees	37546	55000		94000	95000	96000
	103	Comprehensive Contract Employees	0	0	0	32000	33000	34000
	105	Personal Cost of Living Allowance	50168	57000	57000	107000	108000	109000
	106	Family Cost of Living Allowance	3267	5000	5000	9000	10000	10000
	110	Overtime Allowance	0	10000	10000	10000	10000	10000
	111	Additional Allowance	54822	74000	74000	125000	126000	127000
	112	Other Allowances	34384	37000	37000	45000	45000	45000
	113	Transportation Allowance	4140	4000	4000	7000	7000	7000
	114	Transport Allowance	8000	12000	12000	18000	19000	20000
	116	Employees' Bonuses	72000	250000	250000	250000	250000	250000
	120	Contract Employees	30552		32000	59000	60000	61000
	-	Total	307034	553000	553000	772000	780000	787000
2121		Social Security Contributions						
2121		•			10000			101000
	301	Social Security	30445			97000	99000	101000
		Total	30445	49000	49000	97000	99000	101000
22		Use of Goods and Services						
2211		Use of Goods and Services						
	201	Rents	10000	15000	0	0	0	0
	202	Telecommunications Services	2694	5000	5000	13000	13000	13000
	203	Water	2000	5000	5000	5000	5000	6000
	204	Electricity	31908	40000	40000	55000	75000	79000
	205	Fuels	3355	7000	7000	12000	12000	12000
	206	Maintenance of Machines, furniture and accessories	3357	5000	5000	6000	6000	6000
	207	Maintenance of vehicles, equipment and accessories	2870	7000	7000	6000	6000	6000
	208	Repair and maintenance of buildings and accessories	2600	8000	7000	14000	14000	14000
	209		4428	37000	35000	15000	15000	15000
	211	Cleaning services and supplies including cleaning contracts	2000	13000	13000	15000	20000	20000
	212	Insurance	1137	4000	4000	4000	4000	4000
	213	Official Travel Missions	1928	4000	4000	6000	6000	6000
	214	Goods and services expenses	9201	41000	41000	40000	45000	45000
		Total	77478	191000	173000	191000	221000	226000
28		Other Expenditures						
821		Other Current Expenditures						
	302	Contributions	2010	5000	2000	2000	2000	2000
	302	Scientific scholarships and training courses		3000		5000	5000	5000
	305	Non-Employees' Bonuses	0 10660			288000	288000	288000
	305	Refunds from previous years revenues	0	5000		5000	5000	5000
	300		0 12670			300000	300000	300000

Current Expenditures According to Program and Activities for the Years 2020 - 2024 Chapter : 2904 - Technical and Vocational Skills Development Commission (In .

(In JDs)

Progra	am :	6621 - Administration and Support	rt Services					(IN JDS
Activi	ty :	601 - Administrative and Sup	port Servic	es				
Group	ltem	Description	Actual 2020	Estimated 2021	Re-estimated	Estimated 2022	Indicative 2023	Indicativ 2024
21		Compensations of Employees						
2111		Salaries, Wages and Allowances						
	101	Classified Employees	12155	17000	17000	16000	17000	18000
	102	Unclassified Employees	37546	55000	55000	94000	95000	96000
	103	Comprehensive Contract Employees	0	0	0	32000	33000	34000
	105	Personal Cost of Living Allowance	50168	57000	57000	107000	108000	109000
	106	Family Cost of Living Allowance	3267	5000	5000	9000	10000	10000
	110	Overtime Allowance	0	10000	10000	10000	10000	10000
	111	Additional Allowance	54822	74000	74000	125000	126000	127000
	112	Other Allowances	34384	37000	37000	45000	45000	45000
	113	Transportation Allowance	4140	4000	4000	7000	7000	7000
	114	Transport Allowance	8000	12000	12000	18000	19000	20000
	116	Employees' Bonuses	72000	250000	250000	250000	250000	250000
	120	Contract Employees	30552	32000	32000	59000	60000	61000
	·	Total	307034	553000	553000	772000	780000	787000
2121		Social Security Contributions						
	301	Social Security	30445	49000	49000	97000	99000	101000
	301	-	30445	49000	49000	97000	99000	101000
	1	Total	30445	49000	49000	97000	99000	101000
22		Use of Goods and Services						
2211		Use of Goods and Services						
	201	Rents	10000	15000	0	0	0	0
	202	Telecommunications Services	2694	5000	5000	13000	13000	13000
	203	Water	2000	5000	5000	5000	5000	6000
	204	Electricity	31908	40000	40000	55000	75000	79000
	205	Fuels	3355	7000	7000	12000	12000	12000
		001 Heating	949	2000	2000	6000	6000	6000
		002 Saloon vehicles	1406	3000	3000	5000	5000	5000
		003 Transport vehicles and heavy equipment	1000	2000	2000	1000	1000	1000
	206	Maintenance of Machines, furniture and	3357	5000	5000	6000	6000	6000
	200	accessories	0007	0000	0000			
	207	Maintenance of vehicles, equipment and	2870	7000	7000	6000	6000	6000
	000	accessories Repair and maintenance of buildings and	2600	0000	7000	4 4 0 0 0	4 4000	1 4000
	208	accessories	2600	8000	1000	14000	14000	14000
	209	Stationery, Publications and Office Supplie	s4428	37000	35000	15000	15000	15000
	211	Cleaning services and supplies including	2000	13000	13000	15000	20000	20000
		cleaning contracts						
	212	Insurance	1137	4000	4000	4000	4000	4000
	213	Official Travel Missions	1928	4000	4000	6000	6000	6000
	214	Goods and services expenses	9201	41000	41000	40000	45000	45000
		001 Events and hospitality	1000	20000	20000	10000	10000	10000
		008 Advertisements and subscriptions	501	1000	1000	4000	4000	4000
		013 Services, security and guarding contracts	5000	13000	13000	14000	19000	19000
	1	028 Professional services expenditures	4700	2000	2000	5000	5000	5000

Total

Total

Total of Activity

Total of Program

Total of Chapter

028 Professional services expenditures

Administrative expenses

Cases and fees

Other Expenditures

Non-Employees' Bonuses

Contributions

Other Current Expenditures

028 End of Service Compensation

306 Refunds from previous years revenues

Scientific scholarships and training courses

Overall Summary of Capital Expenditures for the Years 2020 - 2024

Group	ltem	Description	Actual 2020	Estimated 2021	Re-estimated	Estimated 2022	Indicative 2023	Indicative 2024
		Expenditures						
21		Compensations of Employees						
2111		Salaries, Wages and Allowances						
	501	Salaries	0	700000	500000	600000	650000	750000
	502	Wages	198696	0	0	0	0	0
		Total	198696	700000	500000	600000	650000	750000
22		Use of Goods and Services						
2211	1	Use of Goods and Services						
	510	Buildings and facilities repair and maintenance	0	100000	100000	50000	0	0
	512	Operating and Sustaining Expenditures	8630570	4060000	3695000	3112000	3600000	3890000
		Total	8630570	4160000	3795000	3162000	3600000	3890000
28		Other Expenditures						
2822		Other Capital Expenditures						
	504	Studies, Research and Consultations	0	300000	200000	360000	400000	400000
		Total	0	300000	200000	360000	400000	400000
		Fixed Assets						
31		Non-financial Assets						
3111		Buildings and Constructions						
	508	Works and Constructions	723255	1000000	200000	600000	600000	700000
		Total	723255	1000000	200000	600000	600000	700000
3112		Devices, Machinery and Equipment						
	505	Equipment, Machines and Devices	584573	990000	805000	378000	350000	360000
		Total	584573	990000	805000	378000	350000	360000
3122		Inventories						
	503	Materials and supplies	18945	0	0	0	0	0
		Total	18945	0	0	0	0	0
		Total of Chapter	10156039	7150000	5500000	5100000	5600000	6100000

Chapter: 2904 Technical and Vocational Skills Development Commission

Project 01 Sectoral Skills Councis Fund Source (02001 Capital (Treasury) Description Actual Estimated Resemanded 2021		•	6621 Administration and Support Service	•	Commission				(IN JDS
Index Source 10201 Capital (Treasury) Settimated Re-estimated Re-estimated Re-estimated Re-estimated Re-estimated Resetting		<u> </u>		.63					
Group Item Description Actual 2021 Estimated 2021 Restimated 2021 Estimated 2022 Indicative 2022 Indicative 2023 Indicative 2024 Indicative 2023 Indicative 2023 Indicative 2023 Indicative 2023 Indicative 2023 Indicative 2023 Indicative 2023 Indicative 2023 Indicative 2023 Indicative 2024 Indicative 2024									
Group item des of Goods and Services 2021 2021 2021 2021 2022 2023 2 211 Use of Goods and Services Image: Second Second Services Image: Second Se	Fund	Sourc	ce102001 Capital (Treasury)						
2211 Use of Goods and Services Image: Control Services	Group	item	Description						Indicative 2024
Bit2 Operating and Sustaining Expenditures 487 0 30000 0 0 Total of Item 487 0 30000 0	22		Use of Goods and Services						
915 Operating systems and software 487 0 0 30000 0 0 28 Øther Expenditures 1 1 30000 100 1 282 Øther Capital Expenditures 1	2211		Use of Goods and Services						
Image: Total of Item 477 0 3 30000 0 0 28 Other Expenditures 0<		512	Operating and Sustaining Expenditures						
282 Other Expenditures Indicative Indicative Indicative 2822 Other Capital Expenditures 0 0 5000 10000 10000 313 Non-financial Assets 0 0 0 6000 10000		015	Operating systems and software	487	0	0	30000	0	0
2822 Other Capital Expenditures Image: Comparison of the consultations Image: Comparison of the comparison			Total of Item	487	0	0	30000	0	0
904 Studies, Research and Consultations 0 0 0 0 0 0 00000 100000 100000 10000 3112 Non-financial Assets 0 0 0 0 00000 10000 10000 10000 10000 10000 10000 10000 10000 10000 10000 10000 10000 0	28		Other Expenditures						
036 Miscellaneous studies 0 0 0 60000 100000 100000 311 Image: Im	2822		Other Capital Expenditures						
Image: Total of item 0 0 60000 1000		504	Studies, Research and Consultations						
31 Non-financial Assets Image: Color of Non-f		036	Miscellaneous studies	0	0	0	60000	100000	100000
3112 Devices, Machinery and Equipment Image: State in the state i			Total of Item	0	0	0	60000	100000	100000
505 Equipment, Machines and Devices 0 100000 100000 100000 00000 00000 00000 00000 00000 00000 00000 00000 00000 00000 00000 00000 00000 00000 00000 00000 10000<	31		Non-financial Assets						
505 Equipment, Machines and Devices 01 0 100000 100000 100000 00000 00000 00000 00000 00000 00000 00000 00000 00000 00000 00000 00000 00000 00000 00000 10			Devices, Machinery and Equipment						
Image: Total of Item 0 10000 100000 10000 <th< td=""><td></td><td>505</td><td></td><td></td><td></td><td></td><td></td><td></td><td></td></th<>		505							
Image: Total of Project / Treasury 47 100000		001	Computers and accessories	0	100000	100000	10000	0	0
Image: Total of Project / Treasury 47 100000			Total of Item	0	100000	100000	10000	0	0
Project 003 Strengthening the commissions' institutional capacity Fund Source Capital (Treasury) Actual 2020 Estimated 2021 Estimated 2023 Indicative 10203 Indio 10203				487	100000	100000	100000	100000	100000
Fund Source 102001 Capital (Treasury) Group item Description Actual 2020 Estimated 2021 Estimated 2021 Estimated 2021 Estimated 2021 Indicative 2022 Indicative 2023 Inditive 2023 Indicative 2023 Ind	D -								
Item Description Actual 2020 Estimated 2021 Estimated 2021 Estimated 2021 Estimated 2022 Indicative 2023 Inditem Inditem<		-	•						
GroupItemCongensations of Employees2020202120212022202322111Compensations of EmployeesII	Funa	Sourc	1 1 1 37						
2111 Salaries, Wages and Allowances Images	•	item	· · · · · · · · · · · · · · · · · · ·						Indicativ 2024
502 Wages 180469 0 <t< td=""><td></td><td></td><td></td><td></td><td></td><td></td><td></td><td></td><td></td></t<>									
00 Wages 180469 0	2111		_						
004Bonuses1822700000022Use of Goods and Services118696000000211Use of Goods and Services11 <td></td> <td>-</td> <td></td> <td></td> <td></td> <td></td> <td></td> <td></td>			-						
Total of Item19869600000022Use of Goods and Services111		001	Wages	180469	0	0	0	0	0
22 Use of Goods and Services Image: Section of Content of Conten		004	Bonuses	18227	0	0	0	0	0
2211 Use of Goods and Services Image: Marcine Service Ser			Total of Item	198696	0	0	0	0	0
512 Operating and Sustaining Expenditures Image: Second S	22		Use of Goods and Services						
006 Devices, tools and equipment maintenance 854 0 <td>2211</td> <td></td> <td>Use of Goods and Services</td> <td></td> <td></td> <td></td> <td></td> <td></td> <td></td>	2211		Use of Goods and Services						
011 Capacity building expenses 56131 0 <		512	Operating and Sustaining Expenditures						
012Subscriptions, insurances2905000000013Services contracts151890000000032Conferences, celebrations and workshops111100000001032Conferences, celebrations and workshops111100000000111Devices, celebrations and workshops1111000		006	Devices, tools and equipment maintenance	854	0	0	0	0	0
013 Services contracts 15189 0 <td></td> <td>011</td> <td>Capacity building expenses</td> <td>56131</td> <td>0</td> <td>0</td> <td>0</td> <td>0</td> <td>0</td>		011	Capacity building expenses	56131	0	0	0	0	0
$ \begin{array}{c c c c c c c c c c c c c c c c c c c $		012	Subscriptions, insurances	2905	0	0	0	0	0
Total of Item76190000000031Non-financial Assets </td <td></td> <td>013</td> <td>Services contracts</td> <td>15189</td> <td>0</td> <td>0</td> <td>0</td> <td>0</td> <td>0</td>		013	Services contracts	15189	0	0	0	0	0
31Non-financial AssetsImage: constraint of the symbol of the symb		032	Conferences, celebrations and workshops	1111	0	0	0	0	0
3112Devices, Machinery and EquipmentImage: Constraint of the symbol of the symb			Total of Item	76190	0	0	0	0	0
3112Devices, Machinery and EquipmentImage: Machines and DevicesImage: Machines and DevicesImage: Machines and Devices505Equipment, Machines and Devices490600000003Office supplies and equipment49060000000023Electrical devices and equipment47190000000Total of Item962500000003122InventoriesInventoriesImage: SimpliesImage: Simplies<	31		Non-financial Assets						
505 Equipment, Machines and Devices Image: mark of the supplies and equipment 4906 0			Devices, Machinery and Equipment						
023 Electrical devices and equipment 4719 0		505	Equipment, Machines and Devices						
Inventories Total of Item 9625 0 </td <td></td> <td>003</td> <td>Office supplies and equipment</td> <td>4906</td> <td>0</td> <td>0</td> <td>0</td> <td>0</td> <td>0</td>		003	Office supplies and equipment	4906	0	0	0	0	0
Inventories 9625 0		023	Electrical devices and equipment	4719	0	0	0	0	0
3122 Inventories			Total of Item	9625	0	0	0	0	0
503 Materials and supplies Image: margin line Imargin line Image: margin line	3122					-			
023 Decorations 18945 0		503							
Total of Item 18945 0		023		18945	0	0	0	0	0
Total of Project / Treasury 303456 0 0 0 0			Total of Item		-	-			-
					-	<u> </u>		÷	-
10tal of Program 203943 100000 100000 100000 100000 10000						<u> </u>	-	·	
			l otal of Program	303943	100000	100000	100000	100000	100000

Chapter: 2904 Technical and Vocational Skills Development Commission

Pro	ogram	6622 Supporting vocational education a	nd training a	activities				
Pr	roject	003 Productive branches						
Fund	Sourc	ce102001 Capital (Treasury)						
Group	item	Description	Actual 2020	Estimated 2021	Re-estimated 2021	Estimated 2022	Indicative 2023	Indicativ 2024
22		Use of Goods and Services						
2211		Use of Goods and Services						
	512	Operating and Sustaining Expenditures						
	008	Qualification and training expenses	799044	0	0	0	0	0
	035	Technical and administrative support	11117	0	0	0	0	0
		Total of Item	810161	0	0	0	0	0
31		Non-financial Assets						
3111		Buildings and Constructions						
	508	Works and Constructions						
	013	Construction of buildings	723255	0	0	0	0	0
		Total of Item	723255	0	0	0	0	0
		Total of Project / Treasury	1533416	0	0	0	0	0
Pr	roject	004 Projects of programs and activities	s of vocatior	nal and techni	cal educatio	n and trainin	g	
und	Sourc	ce102001 Capital (Treasury)						
Group	item	Description	Actual 2020	Estimated 2021	Re-estimated	Estimated 2022	Indicative 2023	Indicativ 2024
22	nom	Use of Goods and Services	2020	2021	2021	LULL	2020	2024
2211		Use of Goods and Services						
	512	Operating and Sustaining Expenditures						
	008	Qualification and training expenses	3362409	0	0	0	0	0
	009	Fees	109547	0	0	0	0	0
	035	Technical and administrative support	1397002	0	0	0	0	0
		Total of Item	4868958	0	0	0	0	0
31		Non-financial Assets					-	-
3112		Devices, Machinery and Equipment						
••••	505	Equipment, Machines and Devices						
	004	Educational devices and equipment	330622	0	0	0	0	0
		Total of Item	330622	0	0	0	0	0
		Total of Project / Treasury	5199580	0	0	0	0	0
Π.					iners (TOT)		-	
	roject			anning of Tra				
-una	Sourc	ce102001 Capital (Treasury)			De estimated		1	1
Group	item	Description	Actual 2020	Estimated 2021	Re-estimated 2021	Estimated 2022	Indicative 2023	Indicativ 2024
22		Use of Goods and Services						
2211		Use of Goods and Services						
	512	Operating and Sustaining Expenditures						
	008	Qualification and training expenses	0	60000	25000	144000	150000	100000
	015	Operating systems and software	0	150000	20000	38000	50000	50000
		Total of Item	0	210000	45000	182000	200000	150000
31		Non-financial Assets						
3112		Devices, Machinery and Equipment					+	
	505	Equipment, Machines and Devices						
	001	Computers and accessories	0	55000	20000	15000	15000	15000
	003	Office supplies and equipment	0	15000	15000	2000		20000
	023	Electrical devices and equipment	0	20000	20000	1000	15000	15000
				1	1	1	1	1
		Total of Item	0	90000	55000	18000	50000	50000

 Chapter:
 2904
 Technical and Vocational Skills Development Commission

 Program
 6622
 Supporting vocational education and training activities

	.							
	oject		raining and	vocational an	d technical e	employment		
Fund a	Sourc	ce102001 Capital (Treasury)						
Group	item	Description	Actual 2020	Estimated 2021	Re-estimated 2021	Estimated 2022	Indicative 2023	Indicative 2024
21		Compensations of Employees						
2111		Salaries, Wages and Allowances						
	501	Salaries						
	001	Salaries	0	700000	500000	600000	650000	750000
		Total of Item	0	700000	500000	600000	650000	750000
22		Use of Goods and Services						
2211		Use of Goods and Services						
	510	Buildings and facilities repair and maintenance						
	009	Buildings repair and renovation	0	100000	100000	50000	0	0
		Total of Item	0	100000	100000	50000	0	0
	512	Operating and Sustaining Expenditures						
	008	Qualification and training expenses	0	1700000	1500000	2900000	3400000	3740000
		Total of Item	0	1700000	1500000	2900000	3400000	3740000
31		Non-financial Assets						
3111		Buildings and Constructions						
	508	Works and Constructions						
	013	Construction of buildings	0	1000000	200000	600000	600000	700000
		Total of Item	0	1000000	200000	600000	600000	700000
3112		Devices, Machinery and Equipment	-					
0112	505	Equipment, Machines and Devices						
	001	Computers and accessories	0	0	0	50000	0	0
	004	Educational devices and equipment	0	300000	300000	300000	300000	310000
		Total of Item	0	300000	300000	350000	300000	310000
			0	3800000	2600000	4500000	4950000	5500000
		Total of Project / Treasury	<u> </u>					
	oject	sectors	iformation s	ystem, the lai	oor market a	nd gap studi	es in the ecc	onomic
Fund	Sourc	ce102001 Capital (Treasury)						
Group	item	Description	Actual 2020	Estimated 2021	Re-estimated 2021	Estimated 2022	Indicative 2023	Indicative 2024
28		Other Expenditures						
2822		Other Capital Expenditures						
	504	Studies, Research and Consultations						
	009	Statistical surveys studies	0	300000	200000	300000	300000	300000
		Total of Item	0	300000	200000	300000	300000	300000
		Total of Project / Treasury	0	300000	200000	300000	300000	300000
		Total of Program	6732996	4400000	2900000	5000000	5500000	6000000
		3						

Chapter: 2904 Technical and Vocational Skills Development Commission

5110		. 6622 6	orting amployment activities	•					(
	ogran	· · ·	oorting employment activities						
	oject	•	ogram for providing decent an	d productive	e job opportu	nities for Jor	danians (em	ployment su	pport)
Fund S	Sourc	ce102001	Capital (Treasury)						
Group	item		Description	Actual 2020	Estimated 2021	Re-estimated 2021	Estimated 2022	Indicative 2023	Indicative 2024
22		Use of Goods	and Services						
2211		Use of Goods	and Services						
	512	Operating and Sustaining Expenditures							
	008	Qualification a	and training expenses	1048903	2150000	2150000	0	0	0
	035	Technical and	administrative support	596527	0	0	0	0	0
	Total of Item			1645430	2150000	2150000	0	0	0
31		Non-financial	Assets						
3112		Devices, Mach	ninery and Equipment						
	505	Equipment, Machines and Devices							
	004	Educational d	evices and equipment	244326	500000	350000	0	0	0
		Total of Item			500000	350000	0	0	0
		•	Total of Project / Treasury	1889756	2650000	2500000	0	0	0
Pr	oject	t 002 Emp	loyment related training progr	ams			1	1	1
	-	ce102001	Capital (Treasury)						
Group	item		Description	Actual 2020	Estimated 2021	Re-estimated 2021	Estimated 2022	Indicative 2023	Indicative 2024
22		Use of Goods	and Services						
2211		Use of Goods	and Services						
-	512	Operating and Sustaining Expenditures							
	008	Qualification a	and training expenses	1073337	0	0	0	0	0
	035	Technical and	administrative support	156007	0	0	0	0	0
		Total of Item			0	0	0	0	0
		Total of Project / Treasury			0	D	0	0	0
			Total of Program	3119100	2650000	2500000	0	0	0
			Total of Chapter	10156039	7150000	5500000	5100000	5600000	6100000